THE VISUAL AIDS ON THE FOLLOWING PAGES ARE FOR REFERENCE ONLY AND NOT INTENDED FOR OFFICIAL USE.

TO PURCHASE OFFICIAL VISUAL AIDS PLEASE CONTACT
THE SPECIALTY CROPS INSPECTION DIVISION'S
EQUIPMENT AND FORMS DEPOT

USDA, AMS, FVP, SCI 831 MITTEN ROAD, ROOM 200 BURLINGAME, CA 94010

PHONE: 650-552-9073

Fax: 650-552-9147

EQUIPMENT CATALOG



United States Department of Agriculture

Agricultural Marketing Service, Specialty Crops Program, Specialty Crops Inspection Division

INDEX OF OFFICIAL VISUAL AIDS FOR POTATOES (POT.-L-1)

The Official Visual Aids for Potatoes (POT.-L-1) is a compilation of visual aids issued from May 1998 to the present. Please ensure this index is added to the front of the Official Visual Aids for Potatoes (POT.-L-1) Binder.

Photo(s)	Date	Page Number(s)
1-2	May 1998	1
3-4	July 2017	1
5-10	May 1998	1-2
11-13	July 2017	2-3
14-135	May 1998	3-29
136	July 2017	29
137-143	May 1998	29-30
Fingerling Potatoes Shape	August 2011	31
Netting (Identification Only)	August 2004	32
Elephant Hide	November 2013	33
Elephant Hide (Identification Only)	November 2013	34
Sprout Clusters on Potatoes	May 2015	35

"SCI moving forward in the 21st Century using technology, innovation, and old fashioned hard work"

USDA is an equal opportunity provider, employer, and lender.

UNITED STATES DEPARTMENT OF AGRICULTURE AGRICULTURAL MARKETING SERVICE

OFFICIAL VISUAL AIDS FOR POTATOES



MAY 1998

FRUIT AND VEGETABLE PROGRAMS FRESH PRODUCTS BRANCH WASHINGTON, D.C. 20250 The U.S. Department of Agriculture (USDA) prohibits discrimination in all its programs and activities on the basis of race, color, national origin, gender, religion, age, disability, political beliefs, sexual orientation, and marital or family status. (Not all prohibited bases apply to all programs.) Persons with disabilities who require alternative means for communication of program information (Braille, large print, audiotape, etc.) should contact the USDA's TARGET Center at (202) 720-2600 (voice and TDD).

To file a complaint of discrimination, write USDA, Director, Office of Civil Rights, Room 326-W, Whitten Building, 14th and Independence Avenue, SW, Washington, DC 20250-9410 or call (202) 720-5964 (voice or TDD). USDA is an equal employment opportunity provider and employer.

	Picture Number	Page
BASIC REQUIREMENTS		
FIRMNESS		
Not shriveled or flabby	1	1
Not seriously shriveled or flabby	2	1
CLEANNESS		
Clean	3-4	1
Fairly clean	5-6	1
Slightly dirty	7-8	1 2 2
Not seriously damaged by dirt	9-10	2
SHAPE		
Well shaped	11-13	2-3
Fairly well shaped	14-17	2-3 3 3-4 5
Not seriously misshapen	18-22	3-4
U.S. No.1 - maximum allowed	22a	5
U.S. No. 2 - maximum allowed	22b-22c	5
SKINNING CLASSIFICATIONS		
Practically no skinning	23	6
Slightly skinned	24	6 6 6
Moderately skinned	25	6
Badly skinned	26	6
FREE FROM DEFECTS		
Blackheart	27-28	7
Freezing		
Dry type	29	7
Internal	30	7 7 7-8
Wet Breakdown - leaking	31	7
Late Blight Tuber Rot	32-34	7-8
Bacterial Ring Rot	35-36	8
Southern Bacterial Wilt	37-38	8
Bacterial Soft Rot	39	9
IDENTIFICATION		
Alternaria Tuber Rot (Early Blight)	40-41	10
Blackleg	42-43	10
Charcoal Rot	44-45	10
Corky Ring Spot	46-47a	11
Enlarged lenticels (coalesced)	48	11
Enlarged lenticels (raised)	49	11
Flea Beetle	50	11
Fusarium Tuber Rot	51-52b	12
Glassy End Rot (Jelly End Rot)	53	12
Grass	54	12
Greening	55	13
Grub	56-57	13


	Picture Number	Page
Heat or water damage	58-59	13
Ingrown sprouts	60-61	13-14
Internal Black Spot	62	14
Internal Brown Spot	63-64	14
Internal Purple Discoloration	64a	14
Leak	65-66	14-15
Mahogany Browning	67-68	15
Nematode	69-69b	15
Net Necrosis	70-71	16
Pink Eye	72-74	16
Pink Rot	75-76	16-17
Rodent damage	77	17
Scab, russet	77a-77b	17
Scab, surface	78-78a	17
Sclerotium Rot	79-80	18
Silver Scurf	81-82g	18-19
Skin spots	83-84	19-20
Stem End Browning	85	20
Sunburn	86-87	20
Tuber Moth	88-89	20
Vascular discoloration	90-91	21
Worm damage	92-93	21
CLASSIFICATION OF DEFECTS		
AIR CRACKS		
U.S. No. 1	94-95	22
U.S. No. 2	96	22
BRUISES		
U.S. No. 1	97	22
U.S. No. 2	98-99	22
CUTS		
U.S. No. 1	100-1011	23
ENLARGED LENTICELS		
U.S. No. 1	105-106	23
U.S. No. 2	107	23
EXTERNAL DISCOLORATION		
U.S. No. 1	108-111	23-24
U.S. No. 2	112-113	24
FOLDED END		
U.S. No. 1	114-115	24-25
U.S. No. 2	116-117	25
0.0.110.2	7. 7. 7.	

¹See Potato Shipping Point and Market Inspection Instructions for illustrations 102-104.

	Picture Number	Page	
GROWTH CRACKS			
U.S. No. 1	118	25	
U.S. No. 2	119-120	25	
HOLLOW HEART			
U.S. No. 1	121	26	
U.S. No. 2	122	26	
Measuring examples			
U.S No. 1	122a-122b	26	
Damage	122c-122e	26-27	
INTERNAL DISCOLORATION			
U.S. No. 1	123	27	
U.S. No. 2	124	27	
RHIZOCTONIA			
U.S. No. 1	125-126	27	
RUSSETING			
U.S. No. 1	127-128	27-28	
SCAB, PITTED			
U.S. No. 1	129	28	
U.S. No. 2	130	28	
SECOND GROWTH			
U.S. No. 1	131-132 ²	28	
SKIN CHECKS			
U.S. No. 1	134	28	
U.S. No. 2	135	29	
SPROUTS (clusters)			
U.S. No. 1	136	29	
FLATTENED OR DEPRESSED AREAS			
U.S. No. 1	137	29	
SUNKEN DISCOLORED AREAS			
U.S. No. 2	138	29	
SURFACE CRACKS (netting)			
U.S. No. 1	139-140	29	
U.S. No. 2	141-142	30	
SCAB, RUSSET			
U.S. No. 1	143	30	

²See Potato Shipping Point and Market Inspection Instructions for illustration 133.

FIRMNESS



Not shriveled or flabby U.S. No. 1 - maximum allowed

CLEANNESS



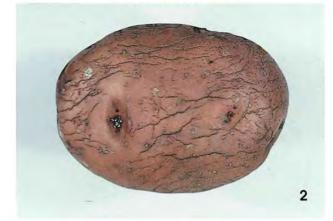
Clean (dry) -Identification Only Not a basic requirement (July 2017)

CLEANNESS




Fairly clean (dry) - maximum allowed*

FIRMNESS




Not seriously shriveled or flabby U.S. No. 2 - maximum allowed

CLEANNESS



Clean (wet) - Identification Only
Not a basic requirement
(July 2017)
CLEANNESS



Fairly clean (wet) - maximum allowed*

*Equal amount or less allowed on opposite side.

CLEANNESS




Slightly dirty (dry)*

CLEANNESS



Not seriously damaged by dirt U.S. No. 2 - maximum allowed

SHAPE



Well Shaped - Identification Only Not a basic requirement (July 2017)

*Equal amount or less allowed on opposite side.

CLEANNESS



Slightly dirty (wet)*

CLEANNESS




Not seriously damaged by dirt U.S. No. 2 - maximum allowed




Well Shaped - Identification Only Not a basic requirement (July 2017)

SHAPE




Well Shaped - Identification Only Not a basic requirement (July 2017) SHAPE



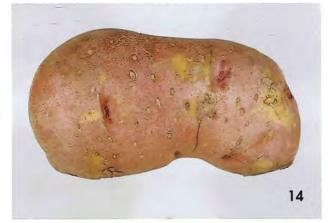
Fairly well shaped U.S. No. 1 - maximum allowed

SHAPE



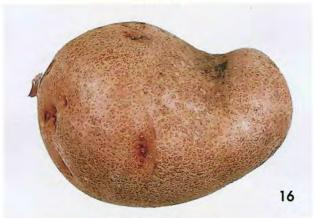
Fairly well shaped U.S. No. 1 - maximum allowed

SHAPE



Fairly well shaped U.S. No. 1 - maximum allowed

SHAPE

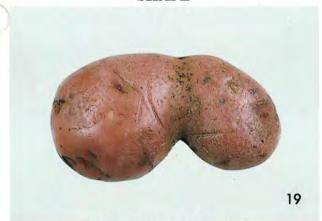


Fairly well shaped U.S. No. 1 - maximum allowed




Not seriously misshapen U.S. No. 2 - maximum allowed

SHAPE




Not seriously misshapen U.S. No. 2 - maximum allowed

SHAPE




Not seriously misshapen U.S. No. 2 - maximum allowed

SHAPE



Not seriously misshapen U.S. No. 2 - maximum allowed




Not seriously misshapen U.S. No. 2 - maximum allowed

SHAPE



U.S. No. 1 - maximum allowed

SHAPE



U.S. No. 2 - maximum allowed



U.S. No. 2 - maximum allowed



Practically no skinning*



Slightly skinned*



Moderately skinned*



Badly skinned*

^{*}Equal amount or less allowed on opposite side.

FREE FROM DEFECTS Any amount scored against all grades.



Blackheart




Blackheart



Freezing injury (dry type)



Freezing injury (internal)




Freezing injury (wet-leaking)




Late Blight Tuber Rot


FREE FROM DEFECTS Any amount scored against all grades.




Late Blight Tuber Rot



Late Blight Tuber Rot



Bacterial Ring Rot



Bacterial Ring Rot



Southern Bacterial Wilt (Brown Rot)




Southern Bacterial Wilt (Brown Rot)

FREE FROM DEFECTS Any amount scored against all grades.




Bacterial Soft Rot (Slimy Soft Rot)




Alternaria Tuber Rot (Early Blight)



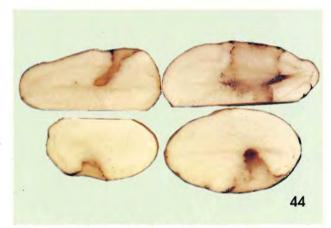
Alternaria Tuber Rot (Early Blight)




Blackleg




Blackleg




Charcoal Rot




Charcoal Rot




Corky Ring Spot




Corky Ring Spot




Corky Ring Spot



Enlarged lenticels (coalesced)



Enlarged lenticels (raised)




Flea Beetle




Fusarium Tuber Rot



Fusarium Tuber Rot




Fusarium Tuber Rot



Fusarium Tuber Rot



Glassy End Rot (Jelly End Rot)



Grass



Greening



Grub




Grub




Heat or water damage




Heat or water damage



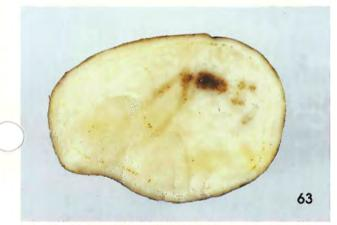
Ingrown sprouts




Ingrown sprouts




Internal Black Spot



Internal Brown Spot



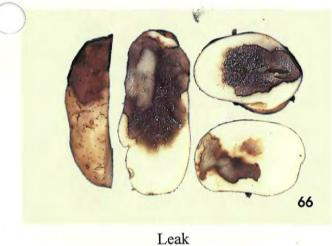
Internal Brown Spot



Internal Purple Discoloration




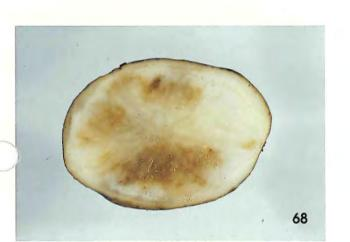
Leak

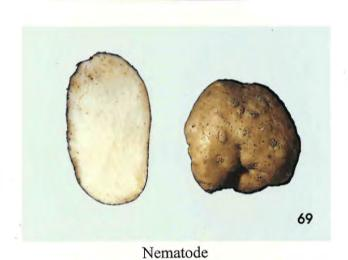


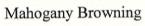
67


Mahogany Browning

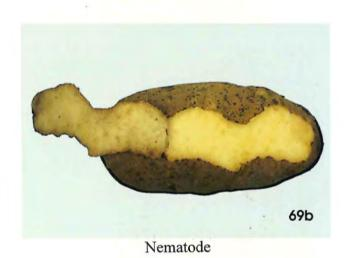

















Net Necrosis



Net Necrosis



Pink Eye




Pink Eye




Pink Eye




Pink Rot




Pink Rot




Rodent damage



Scab, russet




Scab, russet



Scab, surface



Scab, surface




Sclerotium Rot




Sclerotium Rot




Silver Scurf




Silver Scurf




Silver Scurf




Silver Scurf




Silver Scurf



Silver Scurf



Silver Scurf




Silver Scurf




Silver Scurf




Skin spots




Skin spots




Stem End Browning




Sunburn




Sunburn




Tuber Moth




Tuber Moth




Vascular discoloration



Vascular discoloration




Worm damage



Worm damage

AIR CRACKS




U.S. No. 1 - maximum allowed

AIR CRACKS




U.S. No. 1 - maximum allowed

AIR CRACKS



U.S. No. 2 - maximum allowed

BRUISES



U.S. No. 1 - maximum allowed

BRUISES




U.S. No. 2 - maximum allowed

BRUISES



U.S. No. 2 - maximum allowed

CUTS




U.S. No. 1 - maximum allowed

ENLARGED LENTICELS



U.S. No. 1 - maximum allowed*

ENLARGED LENTICELS




U.S. No. 2 - maximum allowed*



CUTS


U.S. No. 1 - maximum allowed

ENLARGED LENTICELS



U.S. No. 1 - maximum allowed*


EXTERNAL DISCOLORATION



U.S. No. 1 - maximum allowed

*Equal amount or less allowed on opposite side.

EXTERNAL DISCOLORATION



U.S. No. 1 - maximum allowed

EXTERNAL DISCOLORATION



U.S. No. 1 - maximum allowed*

EXTERNAL DISCOLORATION



U.S. No. 2 - maximum allowed*


*Equal amount or less allowed on opposite side.

EXTERNAL DISCOLORATION



U.S. No. 1 - maximum allowed*

EXTERNAL DISCOLORATION



U.S. No. 2- maximum allowed

FOLDED END




U.S. No. 1 - maximum allowed

FOLDED END




U.S. No. 1 - maximum allowed



U.S. No. 2 - maximum allowed

GROWTH CRACKS



U.S. No. 2 - maximum allowed

FOLDED END




U.S. No. 2 - maximum allowed

GROWTH CRACKS




U.S. No. 1 - maximum allowed

GROWTH CRACKS



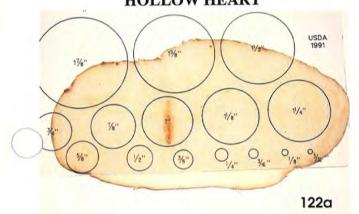
U.S. No. 2 - maximum allowed

HOLLOW HEART



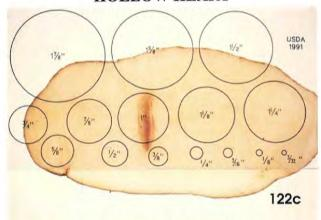
U.S. No. 1 - maximum allowed

HOLLOW HEART



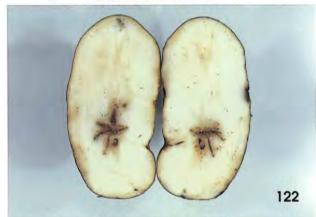
U.S. No. 1 - within area allowed (14 ounce potato)

HOLLOW HEART



Damage - exceeds area allowed (for U.S. No. 1 - 14 ounce potato)

HOLLOW HEART



U.S. No. 2 - maximum allowed

HOLLOW HEART



Enlargement of 122a

122b

U.S. No. 1 - within area allowed (14 ounce potato)

HOLLOW HEART

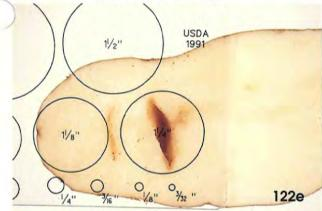


Enlargement of 122c

122d

Damage - exceeds area allowed (for U.S. No. 1 - 14 ounce potato)

HOLLOW HEART



Damage - exceeds area allowed (for U.S. No. 1 - 20 ounce potato)

INTERNAL DISCOLORATION



U.S. No. 2 - maximum allowed

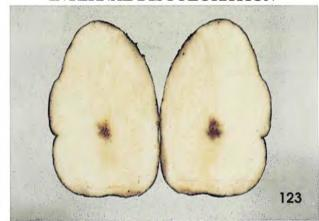
RHIZOCTONIA



U.S. No. 1 - maximum allowed


*Equal amount or less allowed on opposite side.

INTERNAL DISCOLORATION



U.S. No. 1 - maximum allowed

RHIZOCTONIA



U.S. No. 1 - maximum allowed

RUSSETING

(for non-russet type potatoes)



U.S. No. 1 - maximum allowed*

CLASSIFICATION OF DEFECTS

RUSSETING

(for non-russet type potatoes)



U.S. No. 1 - maximum allowed*

SCAB, PITTED




U.S. No. 2 - maximum allowed

SECOND GROWTH



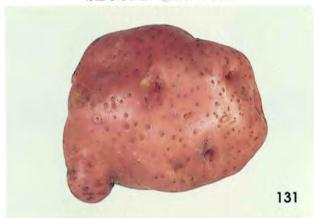
U.S. No. 1 - maximum allowed

SCAB, PITTED



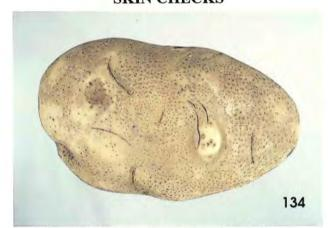
U.S. No. 1 - maximum allowed

SECOND GROWTH



U.S. No. 1 - maximum allowed

SKIN CHECKS



U.S. No. 1 - maximum allowed*


^{*}Equal amount or less allowed on opposite side.

SKIN CHECKS




U.S. No. 2 - maximum allowed*

FLATTENED OR DEPRESSED AREAS



U.S. No. 1 - maximum allowed

SURFACE CRACKS



U.S. No. 1 - maximum allowed

SPROUTS, CLUSTERS




U.S. No. 1 - maximum allowed (July 2017)

SUNKEN DISCOLORED AREAS



U.S. No. 2 - maximum allowed


SURFACE CRACKS



U.S. No. 1*


^{*}Equal amount or less allowed on opposite side.

SKIN CHECKS




U.S. No. 2 - maximum allowed*

A construction of the second o



U.S. No. 1 - maximum allowed

SURFACE CRACKS



U.S. No. 1 - maximum allowed

SPROUTS, CLUSTERS




U.S. No. 1 - maximum allowed

SUNKEN DISCOLORED AREAS



U.S. No. 2 - maximum allowed


SURFACE CRACKS



U.S. No. 1*

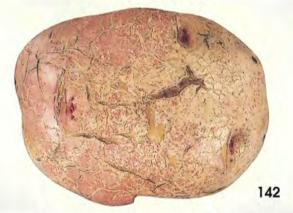
^{*}Equal amount or less allowed on opposite side.

SURFACE CRACKS



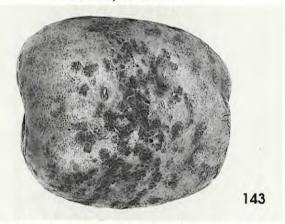
U.S. No. 2 - maximum allowed*

SURFACE CRACKS



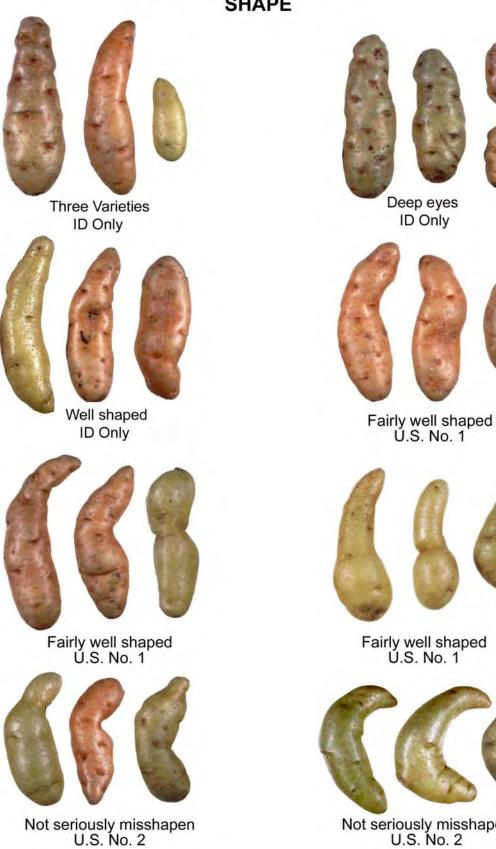
U.S. No. 2 - maximum allowed

SCAB, RUSSET



U.S. No. 1 - maximum allowed*

FINGERLING POTATOES SHAPE



Not seriously misshapen U.S. No. 2


IDENTIFICATION ONLY NETTING



Score netting which is rough and raised when affecting more than 50 percent of the surface as damage by "Rough Raised Netting." (Photograph enlarged to show detail.)

ELEPHANT HIDE

When skin is severely roughened, cracked, and scaled as shown, then score as:



Damage: When affecting over 10% of surface (black circle covers 10% of surface). Serious Damage: When affecting over 25% of surface (red circle covers 25% of surface).



IDENTIFICATION ONLY ELEPHANT HIDE

Early/Superficial Stage - Not Scorable

Photo courtesy of Lane Selman, Oregon State University

SPROUT CLUSTERS ON POTATOES

(Examples only: Not minimum or maximum amounts allowed)



USDA Visual Aid POT.-L-1 May 2015