### United States Department of Agriculture Agricultural Marketing Service | National Organic Program Document Cover Sheet https://www.ams.usda.gov/rules-regulations/organic/petitioned-substances

Document Type:

### ⊠ National List Petition or Petition Update

A petition is a request to amend the USDA National Organic Program's National List of Allowed and Prohibited Substances (National List).

Any person may submit a petition to have a substance evaluated by the National Organic Standards Board (7 CFR 205.607(a)).

Guidelines for submitting a petition are available in the NOP Handbook as NOP 3011, National List Petition Guidelines.

Petitions are posted for the public on the NOP website for Petitioned Substances.

### □ Technical Report

A technical report is developed in response to a petition to amend the National List. Reports are also developed to assist in the review of substances that are already on the National List.

Technical reports are completed by third-party contractors and are available to the public on the NOP website for Petitioned Substances.

Contractor names and dates completed are available in the report.



## National List Petition

# Use of magnesium carbonate E504(i) as a processing aid in the manufacture of the soluble extract of organic chicory

<u>Petitioner</u>: LEROUX SA 84 rue François Herbo 59310 ORCHIES FRANCE

### Context :

Leroux company is specialized in the transformation of chicory root (*Cichorium intybus L.*) in the form of instant product (instant drinks).

Chicory roots washed, sliced, dried, roasted, milled, sieved, and extracted with hot water. Instant chicory powder is obtained by dehydration (spray drying) of this chicory liquid extract.

Leroux has been processing chicory root for over 160 years. https://www.leroux.com/en

However, during our last processing steps: atomization and packaging, the instant chicory powder tends to stick to the walls of the installations. This leads to many stops for cleaning and therefore a reduction in production rates. These phenomena are explained by poor fluidity of the powder and therefore a low flow index. In order to overcome this problem, Leroux uses magnesium carbonate, authorized in conventional agriculture. We would like this technological aid (magnesium carbonate) to be included in the list of technological aids authorized in organic products.



Item A.1 — Indicate which section or sections the petitioned substance will be included on and/or removed from the National List. The current National List may be viewed at <u>www.ams.usda.gov/NOPNationalList</u>.

Name of additive / substance	Primary use/conditions
E504(i): Magnesium Carbonate	Drying agent / Anti-caking agent
§ 205.605: Nonagricultural (nonorganic) substances allowed in or on processed products labelled "organic" or "made with organic (specified ingredients)".	

### Item A.2

OFPA Category Processing aids
-------------------------------

### Item A.3

Inort Ingradianta	Non-annliashla
Inert Ingredients	Non applicable

### Item B—Information on the substance being petitioned

### Item B.1. Substance Name

Chemical name(s)	(i) Magnesium carbonate
Other names	(i) NA
Trade nameMagnesium carbonateSynonymsINS No. 504(i)	
C.A.S. number	546-93-0
AssayNot less than 24.0% and not more than 26.4% of MgDescriptionOdourless, light, white friable masses or as a bulky white power	

### Item B.2. Petitioner and Manufacturer Information

Petitioner	LEROUX
	84 rue François Herbo
	59310 ORCHIES (France)
	Phone : 0033 3 20 64 48 00
Manufacturer of magnesium	Dr. Paul Lohmann France SARL
carbonate	Boulevard de l'Yerres 52
	91000 Évry (FRANCE)
	Phone : 0033 1 81 07 24 40

### Item B.3. Intended or Current Use

Use as a processing aid in the manufacture of organic instant chicory
Use as a processing and in the manufacture of organic instant chicory



### Item B.4. Intended Activities and Application Rate

Processing aid used during transformation process: magnesium carbonate E504(i).

Magnesium is an alkali metal, it is the eighth most common element in the Earth's crust. Pure magnesium reacts strongly in air or in combination with other elements and is therefore mainly available in nature in ionized form as carbonate for example. In addition to the possibility of enrichment, the technological functions of magnesium salts also bring their benefits. Used as anti-caking agents to improve fluidity, magnesium salts are generally accepted as additives without quantitative restrictions for many food products (*quantum satis*). Magnesium carbonate E504(i) is also authorised by the EU as a processing aid as an anti-caking agent.

Producer/Supplier Dr Paul Lohmann	
Article	Magnesium carbonate
CAS No.	546-93-0
Chemical composition	MgCO3
Molecular weight	84.3 g/mol
Appearance	white powder without odor
Mode of action	anticaking agent

Characteristics

Parameters	Value
Packed density	120 – 250 g/l
pH (1% suspension)	approx. 10
Solubility (20°C)	<1g in 100ml of water
Magnesium content	Approx. 25%
Humidity (2 hours at 105°C)	Max 2%

Modalities and doses of use The use of magnesium carbonate as a processing aid is intended for the manufacture of instant chicory extract obtained by atomization. The incorporation of the E504(i) is done in the air ring at the bottom of the tower feeding the dryer in order to obtain a re-aeration and a very good homogeneity of the product. The maximum quantity used would be 0.05%. Basic topological data (ADI level) ADI level; Not applicable E504 (i): An ADI 'not limited' was established at the 9th JECFA (1965) Date of JECFA /SCF evaluation E504 (i): Prepared at the 17th JECFA (1973), published in FNP 4 (1978) and in FNP 52 (1992). Metals and arsenic specifications revised at the 63rd JECFA (2004). Magnesium is an alkali metal Short summary

### Item B.5. Manufacturing Process

Active ingredients:	Magnesium carbonate
Possible carriers	Not applicable
Origin of raw materials (including aspects of mining/harvesting them), production methods	Magnesium is an alkali metal, it is the eighth most common element in the earth's crust. Pure magnesium reacts strongly in air or in association with other elements and is therefore mainly available in nature in ionized form such as carbonate for example. E504 (i) is of inorganic nature.
Source of the substance	Mineral



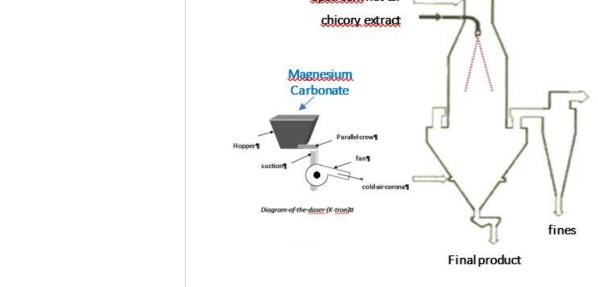
The diagram of the production of magnesium carbonates is as follows:

Magnesium Ore Magnesium Ore Dilution Purification Reaction Purification Purification Purification Purification Purification Purification		
Application during food processing	Packing E504(i) is used during processing of liquid chicory into soluble powder	
Intended use	The use of E504(i) as a processing aid in the production of soluble chicory extract improves the fluidity and therefore the flow of the powder	
Technological function in food	E504(i) is used as a processing aid : anti-caking agent	
Technology	The use of magnesium carbonate as a processing aid is intended for the manufacture of the instant extract of chicory obtained by atomization. The incorporation of E504(i) is done in the crown of air at the bottom of the tower feeding the dryer in order to obtain re- aeration and very good homogeneity of the product (figures 1 and 2). The maximum amount used would be 0.05%.	
Instant chicory flow chart		

# CHICORÉE LEROUX

Magnesium Carbonate INS No. 504(i) C.A.S Number 546-93-0

Provider (AT)		Internal (Leroux)
MAGNESIUM ARBONATE PROCESS STEP	INPUTS	INSTANT CHICORY PROCESS STEP
	Chicory slice	Supply
	Container	Screening
	Dil Water according to recipe	Roasting
	outdoor air	
	Refusal color	Bolter
	Fines	Grinding J Silo storage
	Big-bag	
	Water / Gas	Grain supply Extraction Filtration
Magnesium Ore	Washing waters	
Dilution Purfication Reaction	Heat (for evaporation)	Blend Uend Concentration
Purification Drying Packing	Gas (CO2 + N2) Heatde room air (top) and filtered + cooled (crown) => E504i	Filtration Gas injection Spray drying
	Container / Big bag	Sieving Packing big bag Storage
stant chicory proc	ess Scher	natic of a Tall form (Niro) atomizing tower
		upstream hot air chicory extract





### Item B.6. Ancillary Substances

Not applicable

### Item B.7. Previous Reviews

	[Code of Federal Regulations]
	[Title 21, Volume 6] [CITE: 21CFR582.1425]
NOSB Review Documents	• 1996 NOSB review for addition to §205.605 for use as a
	processing aid
	• 1996 Technical Advisory Panel (pdf)
	• September 1996 NOSB Recommendation (pdf) (page 392)
	(synthetic, nonsynthetic)
	• November 2005 Petition (pdf) requesting addition to §205.605
	for use as a processing aid (filtering aid)
	October 2015 NOSB Subcommittee Proposal (pdf) (page 20)
	October 2015 NOSB Recommendation (pdf) (page 27)

### Item B.8. Regulatory Authority

[Code of Federal Regulations] [Title 21, Volume 6] [CITE: 21CFR582.1425]
TITLE 21FOOD AND DRUGS CHAPTER IFOOD AND DRUG ADMINISTRATION DEPARTMENT OF HEALTH AND HUMAN SERVICES SUBCHAPTER E - ANIMAL DRUGS, FEEDS, AND RELATED PRODUCTS PART 582 SUBSTANCES GENERALLY RECOGNIZED AS SAFE
Subpart B - General Purpose Food Additives Sec. 582.1425 Magnesium carbonate.
<ul><li>(a) Product. magnesium carbonate .</li><li>(b) Conditions of use. This substance is generally recognized as safe when used in accordance with good manufacturing or feeding practice.</li></ul>



Magnesium Carbonate INS No. 504(i) C.A.S Number 546-93-0

### Item B.9. Chemical Abstracts Service (CAS) Number and Product Labels

Chemical names	Magnesium carbonate				
Synonyms	INS No. 504(i)				
C.A.S. number	546-93-0				
Product Label	Ordre : O12005321 Pos : 1 Sequ. No. : 1-1 Prod. Code503 Magnesium Carbonate, heavy Powder, purity acc. to E 504(i), approx. 500 25 kg net Release date: 29.06.2020 Retest date: 28.06.2023 Dr. Paul Lohmann GmbH&Co 21337 Lüneburg, GERMANY	036023 g/l			
Product Specification	Expression Expres				

### Item B.10. Physical and Chemical Properties

	- F - · · ·
	Solubility; Practically insoluble in water; Insoluble in ethanol
Other chemical interactions with other substances, besides solubility, if any, especially substances used in organic production	Not applicable
Toxicity and environmental persistence	Not applicable
Environmental impacts from its use and/or manufacture	In the environment, magnesium carbonate will dissociate into magnesium and carbonate ions. These ions are naturally ubiquitous in the environment; magnesium will be assimilated by species present in



Magnesium Carbonate INS No. 504(i) C.A.S Number 546-93-0

https://echa.europa.eu/fr/regist ration-dossier/-/registered- dossier/15234/5/5/1	the water and is necessary to maintain a good chemical balance in soils, water and plants, and carbonate will become part of the carbon cycle. Hydrolysis : No studies are available. A study is not required, because magnesium carbonate is a simple inorganic salt. Biodegradation : Magnesium carbonate is an inorganic substance and will not undergo biodegradation. Bioaccumulation : Magnesium carbonate is an inorganic ionic solid for which an octanol/water partition coefficient cannot be reliably determined. Magnesium carbonate dissociates into the magnesium Mg2+ and carbonate CO32- ions at environmental pH. These are essential to all living organisms (flora and fauna) and their intracellular and extra-cellular concentrations are actively regulated. Bioaccumulation is therefore not expected. Transport and distribution : Soil adsorption/ desorption studies with magnesium carbonate are not possible due to analytical difficulties, the solubility characteristics of magnesium carbonate in water and its inorganic nature. The distribution coefficient (Kd) for magnesium is 234 -1820.					
Environmental impacts during processing	The use of E504(i) as a processing aid in the production of soluble chicory extract improves the fluidity and therefore the flow of the powder. Favored flow generates a reduction in fouling in production and packaging facilities and consequently production compatible with industrial expectations (reduction of material losses and rationalization of cleaning and the associated quantity of water). The environmental impact can be approximated on the basis of the data					
	shown in the table k					
		ction data with or with	out processing aid :			
	P	Without processing aid	With processing aid			
	Installation flow	max. Base x0.8	= Base			
		The impact on energy consumption cannot be accurately projected to date. However, it can be considered that stoppir the installations for cleaning increases energy consumption ( cleaning cycle requires a cooling cycle and then reheating the equipment).				
	Material loss	Base x8	= Base			
			l induces an overconsumption of in the order of 15 to 20%			
	Volumes of water consumed for cleaning installations	consumed for cleaning				
			ater could represent up to more m3 in one year.			
Effects on Human health	Not applicable					
Effects on soil organisms, crops, or livestock	Not applicable					
Food quality and authenticity r	Not applicable					

### Item B.11. Safety Information

🕥 Dr. Paul Lohmann*	Safety data sheet according to 1907/2006/EC, Article 31	Page 1/6	
Printing date 03.02.2020	Version number 5	Revision: 26.11.2019	

v
SECTION 1: Identification of the substance/mixture and of the company/undertaking
· 1.1 Product identifier
· Trade name: Magnesium carbonate
- Article number: C36 E504(i) - CAS Number: 546-93-0
- EC number: 208-915-9 - Registration number
For traceability reasons, the REACH registration number is available on request. If you have a use that requires a registration according to REACH, please contact our sales department. • 1.2 Relevant identified uses of the substance or mixture and uses advised against No further relevant information available.
- Application of the substance / the mixture Food additive Pharma Active ingredients
- 1.3 Details of the supplier of the safety data sheet - Manufacturer/Supplier: Dr. Paul Lohmann GmbH & Co. KGaA
Haupistraße 2 D-31860 Emmerthal GERMANY
MSDS@lohmann-chemikalien.de
- Further information obtainable from: Product safety department - 1.4 Emergency telephone number: Emergency CONTACT (24-Hour-Number):GBK GmbH +49 (0)6132-84463
SECTION 2: Hazards identification
<ul> <li>2.1 Classification of the substance or mixture</li> <li>Classification according to Regulation (EC) No 1272/2008</li> <li>The substance is not classified, according to the CLP regulation.</li> </ul>
• 2.2 Label elements     • Labelling according to Regulation (EC) No 1272/2008 Void     • Hazard pictograms Void
- Signal word Void - Hazard statements Void - 2,3 Other hazards
- Results of PBT and vPvB assessment - PBT: Not applicable. - vPvB: Not applicable.
SECTION 3: Composition/information on ingredients
- 3.1 Chemical characterisation: Substances - CAS No, Description
546-93-0 Magnesium carbonate Alternative CAS number: 23389-33-5
- Identification number(s) - EC number: 208-915-9
SECTION 4: First aid measures
<ul> <li>• 4.1 Description of first aid measures</li> <li>• General information: No special measures required.</li> <li>• After inhalation: Supply fresh air; consult doctor in case of complaints.</li> </ul>
(Contd. on page 2) - HU

(Contd. of page 1)



Magnesium Carbonate INS No. 504(i) C.A.S Number 546-93-0

### Trade name: Magnesium carbonate

- · After skin contact: Generally the product does not irritate the skin.
- · After eye contact:
- Rinse opened eye for several minutes under running water. If symptoms persist, consult a doctor.
- After swallowing: If symptoms persist consult doctor.
- 4.2 Most important symptoms and effects, both acute and delayed No further relevant information available.
   4.3 Indication of any immediate medical attention and special treatment needed
- No further relevant information available.

### **SECTION 5: Firefighting measures**

- · 5.1 Extinguishing media
- · Suitable extinguishing agents: Use fire extinguishing methods suitable to surrounding conditions.
- . 5.2 Special hazards arising from the substance or mixture No further relevant information available.
- 5.3 Advice for firefighters
- · Protective equipment:
- Do not inhale explosion gases or combustion gases.
- Wear self-contained respiratory protective device.

### SECTION 6: Accidental release measures

- 6.1 Personal precautions, protective equipment and emergency procedures Wear protective clothing.
- 6.2 Environmental precautions: Do not allow to enter sewers/ surface or ground water.
- 6.3 Methods and material for containment and cleaning up:
- Pick up mechanically.
- Send for recovery or disposal in suitable receptacles.
- 6.4 Reference to other sections
- See Section 7 for information on safe handling.
- See Section 8 for information on personal protection equipment.

See Section 13 for disposal information.

### SECTION 7: Handling and storage

.7.1 Precautions for safe handling No special precautions are necessary if used correctly.

- · Information about fire and explosion protection: The product is not flammable.
- 7.2 Conditions for safe storage, including any incompatibilities
- Storage:
- Requirements to be met by storerooms and receptacles: No special requirements.
- Information about storage in one common storage facility: Not required.
- Further information about storage conditions: Store in cool, dry conditions in well sealed receptacles.
- . 7.3 Specific end use(s) No further relevant information available.

### SECTION 8: Exposure controls/personal protection

· Additional information about design of technical facilities: No further data; see item 7.

- · 8.1 Control parameters
- Ingredients with limit values that require monitoring at the workplace: Not required.
- · Additional information: The lists valid during the making were used as basis.
- · 8.2 Exposure controls
- Personal protective equipment:
- General protective and hygienic measures:
- The usual precautionary measures are to be adhered to when handling chemicals.
- Keep away from foodstuffs, beverages and feed.
- Do not eat, drink, smoke or sniff while working.

(Contd. on page 3)

EU

(Contd. of page 2)



Magnesium Carbonate INS No. 504(i) C.A.S Number 546-93-0

Trade name: Magnesium carbonate

- Be sure to clean skin thoroughly after work and before breaks.
- · Respiratory protection: Use suitable respiratory protective device in case of insufficient ventilation.
- · Protection of hands:



Protective gloves

The glove material has to be impermeable and resistant to the product/ the substance/ the preparation. Due to missing tests no recommendation to the glove material can be given for the product/ the preparation/ the chemical mixture.

Selection of the glove material on consideration of the penetration times, rates of diffusion and the degradation

Material of gloves

The selection of the suitable gloves does not only depend on the material, but also on further marks of quality and varies from manufacturer to manufacturer.

Penetration time of glove material

- The exact break through time has to be found out by the manufacturer of the protective gloves and has to be observed.
- Eye protection: Safety glasses
- · Body protection: Protective work clothing

### SECTION 9: Physical and chemical properties

<ul> <li>9.1 Information on basic physical and cl</li> <li>General Information</li> </ul>	nemical properties
· Appearance: Form: Colour: · Odour:	Powder White Nearly odourless
· pH-value (50 g/l) at 20 °C:	10-11
<ul> <li>Change in condition Melting point/freezing point: Initial boiling point and boiling range:</li> </ul>	Undetermined. Undetermined.
· Flash point:	Not applicable.
· Flammability (solid, gas):	Product is not flammable.
· Explosive properties:	Product does not present an explosion hazard.
· Density:	Not determined.
<ul> <li>Solubility in / Miscibility with water:</li> <li>9.2 Other information</li> </ul>	Insoluble. No further relevant information available.

### SECTION 10: Stability and reactivity

· 10.1 Reactivity No further relevant information available.

10.2 Chemical stability

Thermal decomposition / conditions to be avoided:

To avoid thermal decomposition do not overheat.

- No decomposition if used and stored according to specifications.
- · 10.3 Possibility of hazardous reactions Reacts with acids.
- 10.4 Conditions to avoid No further relevant information available.

· 10.5 Incompatible materials: No further relevant information available.

(Contd. on page 4)

Magnesium Carbonate INS No. 504(i) C.A.S Number 546-93-0

(Contd. of page 3)

### Trade name: Magnesium carbonate

· 10.6 Hazardous decomposition products: No dangerous decomposition products known.

### SECTION 11: Toxicological information

- · 11.1 Information on toxicological effects
- · Acute toxicity Based on available data, the classification criteria are not met.
- Primary irritant effect:
- · Skin corrosion/irritation Based on available data, the classification criteria are not met.
- · Serious eye damage/irritation Based on available data, the classification criteria are not met.
- Respiratory or skin sensitisation Based on available data, the classification criteria are not met.
- · Toxicokinetics, metabolism and distribution Undetermined.
- Acute effects (acute toxicity, irritation and corrosivity) Undetermined.
- · Sensitisation Undetermined.
- Repeated dose toxicity Undetermined.
- · CMR effects (carcinogenity, mutagenicity and toxicity for reproduction)
- · Germ cell mutagenicity Based on available data, the classification criteria are not met.
- · Carcinogenicity Based on available data, the classification criteria are not met.
- · Reproductive toxicity Based on available data, the classification criteria are not met.
- · STOT-single exposure Based on available data, the classification criteria are not met.
- · STOT-repeated exposure Based on available data, the classification criteria are not met.
- Aspiration hazard Based on available data, the classification criteria are not met.

### SECTION 12: Ecological information

- 12.1 Toxicity
- · Aquatic toxicity: No further relevant information available.
- 12.2 Persistence and degradability No further relevant information available.
- · 12.3 Bioaccumulative potential No further relevant information available.
- · 12.4 Mobility in soil No further relevant information available.
- · Additional ecological information:
- General notes:
- Water hazard class 1 (German Regulation) (Self-assessment): slightly hazardous for water

Do not allow undiluted product or large quantities of it to reach ground water, water course or sewage system.

- 12.5 Results of PBT and vPvB assessment
- PBT: Not applicable.
- vPvB: Not applicable.
- · 12.6 Other adverse effects No further relevant information available.

### SECTION 13: Disposal considerations

- -13.1 Waste treatment methods
- · Recommendation Smaller quantities can be disposed of with household waste.
- Uncleaned packaging:
- Recommendation: Disposal must be made according to official regulations.
- Recommended cleansing agents: Water, if necessary together with cleansing agents.

### **SECTION 14: Transport information**

-14.1 UN-Number

ADR, ADN, IMDG, IATA

Void

(Contd. on page 5)

# CHICORÉE LEROUX

Magnesium Carbonate INS No. 504(i) C.A.S Number 546-93-0

	(Contd. of page 4
14.2 UN proper shipping name ADR, ADN, IMDG, IATA	Void
14.3 Transport hazard class(es)	
ADR, ADN, IMDG, IATA Class	Void
14.4 Packing group ADR, IMDG, IATA	Void
14.5 Environmental hazards: Marine pollutant:	No
14.6 Special precautions for user	Not applicable.
14.7 Transport in bulk according to Anne Marpol and the IBC Code	x II of Not applicable.
Transport/Additional information:	Not dangerous according to the above specifications.
UN "Model Regulation":	Void

### **SECTION 15: Regulatory information**

- · 15.1 Safety, health and environmental regulations/legislation specific for the substance or mixture
- · TSCA (Toxic Substances Control Act): ACTIVE
- TSCA new (21st Century Act) ACTIVE/EXEMPT
- Philippines Inventory of Chemicals and Chemical Substances Substance is not listed.
- Chinese Chemical Inventory of Existing Chemical Substances Substance is not listed.
- Australian Inventory of Chemical Substances Substance is not listed.
- Korean Existing Chemical Inventory KE-22686
- New Zealand Inventory of Chemicals Substance is listed.
- · HSNO Approval numbers Substance is not listed.
- TCSI Taiwan Chemical Substance Inventory Substance is listed.
- Japanese Existing Chemical Substances 1-155
- PRTR Class 1 designated substances Substance is not listed.
- PRTR Class 2 designated substances Substance is not listed.

### · Directive 2012/18/EU

- Named dangerous substances ANNEX I Substance is not listed.
- Regulation (EU) No 649/2012 Substance is not listed.
- EINECS Substance is listed.
- · REACH Pre-registered substances Substance is not listed.

. 15.2 Chemical safety assessment: A Chemical Safety Assessment has been carried out.

### SECTION 16: Other information

This safety data sheet contains only safety-relevant information. The information is based on the state of our knowledge at the time of revision, but does not constitute an assurance of product properties, product information or product specifications and does not establish a contractual legal relationship.

This document is only valid in its unchanged form. Dr. Paul Lohmann® accepts no responsibility for the form and content of any changes made by third parties, nor for any resulting damage or claims.

The information is not transferable to other products. Insofar as the product named in this safety data sheet is mixed, blended, processed with or without other materials, the information in this safety data sheet cannot be transferred to the new material produced in this way, unless expressly stated otherwise.

The data sheet does not release the user from the obligation to ensure that he acts in accordance with all regulations in connection with his activity.

Department issuing SDS: Product safety department

(Contd. on page 6)

Magnesium Carbonate INS No. 504(i) C.A.S Number 546-93-0

Trade name: Magnesium carbonate
 Contact:

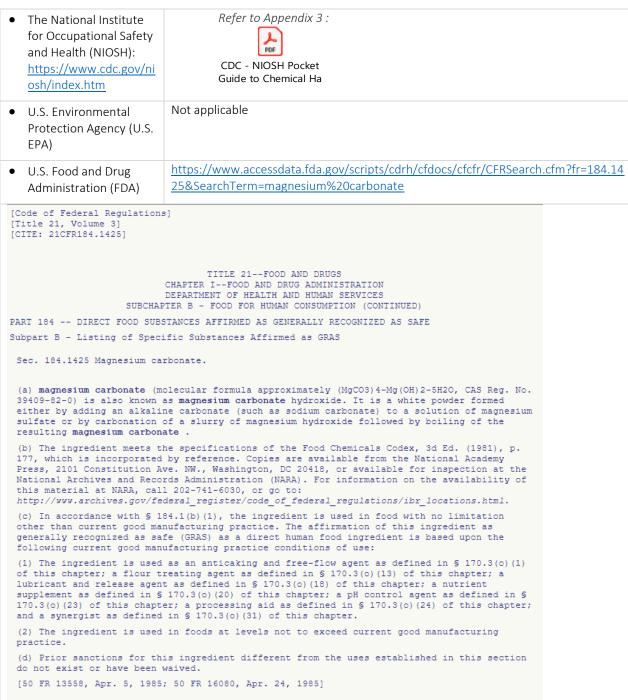
 Abbreviations and acronyms:
 RiD: Règlement international concernant le transport des marchandises dangereuses par chemin de fer (Regulations Concerning the International Transport of Dangerous Goods by Rail)
 ICAO: International Civil Aviation Organisation
 ADR: Accord européen sur le transport des marchandises dangereuses par Route (European Agreement concerning the International Civil Aviation Organisation
 ADR: Accord européen sur le transport des marchandises dangereuses par Route (European Agreement concerning the International Maritime Code for Dangerous Goods
 IATA: International Air Transport Association
 GHS: Globally Harmonised System of Classification and Labelling of Chemicals
 EINECS: European Investory of Existing Commercial Chemical Substances
 CAS: Chemical Abstracts Service (division of the American Chemical Society)
 PHF: Persistent, Bioaccumulative
 PKTR: Law concerning Pollutant Release and Transfer Register
 \* Dala compared to the previous version altered.

### Item B.11

Substance	Substance report from the National Institute of Environmental Health Sciences				
Health Toxico	<ul> <li>The National Institute of Environmental Health Sciences (NIEHS)/ The National Toxicology Program (NTP) <u>https://www.niehs.nih.gov/</u></li> </ul>		Information does not exist		
Diseas	gency for Toxic Substar e Registry (ATSDR): ′/www.atsdr.cdc.gov/	ices and	Non applicable		
PubCh	ational Library of Medi em database: ′/pubchem.ncbi.nlm.ni		https://pubchem.ncbi.nlm.n	ih.gov/#query=546-93-0	
<del>ير</del>	MAGNESIUM CARBONATE; 546-93-0; Magnesite; Carbonic Acid, Magnesium Salt; 13717-00-5; Carbonic Acid, Magnesium Salt (1:1); Magnesium;Carbonate; Magnesite Dust; Compound CID: 11029 MF: CMgO <sub>3</sub> MW: 84.31g/mol IUPAC Name: magnesium;carbonate Isomeric SMILES: C(=C)([O-])[O-].[Mg+2] InChIKey: ZLNQQNXFFQJAID-UHFFFAOYSA-L InCh1: InCh1=15/CH2O3.Mg/c2-1(3)4;/h(H2,2,3,4);/q;+2/p-2 Create Date: 2005-06-24				
and He (OSHA	ccupational Safety ealth Administration ): '/www.osha.gov/	Description => "magne "Establishme classified. Es potassium, so Establishmen 2842; those manufacturir classified in li <u>https://www.cc</u> Refer	esium carbonate" is listed : ents primarily engaged in manufacturir tablishments primarily engaged in m odium, or boron compounds (other tha nts primarily engaged in manufacturin manufacturing phosphoric acid a	c Chemicals, Not Elsewhere Classified ng industrial inorganic chemicals, not elsewhere nining, milling, or otherwise preparing natural an common salt) are classified in Industry 1474. In household bleaches are classified in Industry are classified in Industry 2874; and those and other nitrogenous fertilizer materials are Appendix 2 : MAGNESITE _ CAMEO Chemicals _ N	

# CHICORÉE LEROUX

Magnesium Carbonate INS No. 504(i) C.A.S Number 546-93-0



### Item B.B.12

Substance research reviews and research bibliographies

Title : Analytical methods in food additives determination: Compounds with functional applications, Author : Fernanda C.O.L.Martins, Michelle A. Sentanin, Djenaine De Souza Journal : Food Chemistry, Volume 272, 30 January 2019, Pages 732-750 Refer to Appendix 4



Item B.13

Substance is petitioned for §205.605(b) (nonagricultural, synthetic)					
Why the synthetic substance is necessary for the production or handling of an organic product	Magnesium carbonate is used during processing of liquid chicory into soluble powder. The use of Magnesium carbonate as a processing aid in the production of soluble chicory extract improves the fluidity and therefore the flow of the powder. Magnesium carbonate is used as a processing aid : anti- caking agent.				
Nonsynthetic substances, synthetic substances on the National List that could be used in place of the petitioned synthetic	Since well before 2015, we use silicon dioxide (E551) which is an authorized substance in the manufacture of foodstuffs (conventional as well as organic). The E551 questions the French authorities as to its nanotechnological character or not. The substitution of E551 by E504(i) is authorized as an additive, but not as a processing aid. However, for the manufacture of dried foodstuffs in powder form and instant chicory extract in particular, having a powder flow facilitator as a technological aid (presence in the finished product in a technically unavoidable trace state and absence of technological effect) is indispensable during the transformation. Without this type of auxiliary, these foodstuffs could not be produced. We would therefore like E504(i) to be authorized again as an authorized processing aid in the manufacture of foodstuffs (conventional and organic). § 205.605 Nonagricultural (nonorganic) substances allowed as ingredients in or on processed products labelled as "organic" or "made with organic (specified ingredients or food group(s))." The following nonagricultural substances may be used as ingredients in or on processed products labelled as "organic" or "made with organic (specified ingredients or food group(s))."				
<i>substance</i> 7 CFR 205.605 (up to date as of 8-26-2022)	[] Silicon dioxide - Permitted as a defoamer. Allowed for other uses when organic rice hulls are not commercially available. [68 FR 61993, Oct. 31, 2003]				
Beneficial effects to the environment, human health, or farm ecosystem from use of the synthetic substance that support its use instead of the use of a nonsynthetic substance or alternative cultural method.	Non applicable Not used during crop fields but after harvest, during the chicory transformation process. We would like Magnesium carbonate to be included in the list of substances authorized as a processing aid. We will not use Magnesium hydroxide carbonate in the chicory root cultivation phases but only during factory processing.				



## Appendix 1 : MAGNESITE \_ Occupational Safety and Health Administration

OSHA Occupational Chemical Database MAGNESITE

### MAGNESITE†

Chemical Identification							
CAS #	546-93-0; 13717-00-5						
Formula	MgCO,						
Synonyms	carbonate magnesium; hydromagnesite; magnesium carbonate; magnesium(II) carbonate						
4							•
Physical Properties							
Physical description	White, odorless, crystalline powd	er.					
Boiling point	decomposes		Molecula	r weight		84.3	
Freezing point/melting point	662°F (decomposes)		Vapor pre	essure		0 mmHg (approx)	
Flash point			Vapor de	nsity			
Specific gravity	2.96		Ionization	n potential			
Lower explosive limit (LEL)			Upper ex	plosive limit (UEL)			
NFPA health rating			NFPA fire	rating			
NFPA reactivity rating			NFPA spe	ecial instruction			
Vapor hazard ratio (VHR)							
Historical exceedance percentage							
Target organs							
4							•
Monitoring Methods Used by OSHA							
Analyte code (IMIS no.)	1615 (total); request using analyte	e code 9135	M113 (res	p); request using analyte code 9	130		
Sampling group							
Sampler/Sampling media	Tared low-ash 37 mm PVC filter, 5 [SLTC108]	5 microns	preceded	ash 37 mm PVC filter, 5 microns by 10 mm nylon Dorr-Oliver cycl samples. [SLTC108]			
Monitoring Methods Used by OSHA							
Sampling time	240-480 min		240-480 n	nin			
Sampling volume (TWA)*	960 L		816 L	816 L			
Sampling flow rate (TWA)'	2 L/min		1.7 L/min	±5%			
Sampling volume (STEL/Peak/C)*							
Sampling flow rate (STEL/Peak/C)*							
Analytical method instruments	Gravimetric		Gravimetr	ic			
Method reference	OSHA PV2121 (partially validate	d)	OSHA PV	2121 (partially validated)			
Notes	Samples are analyzed gravimetri be qualified based on the assum material sampled is as identified officer using available document and processes; no further work o be performed due to method limit	ption that the by the compliance ation of materials in the sample will	Samples are analyzed gravimetrically. Results will be qualified based on the assumption that the material sampled is as identified by the compliance officer using available documentation of materials and processes; no further work on the sample will be performed due to method limitations. The standard applies to the Respirable Fraction.				
Special requirements	FOR TOTAL DUST SAMPLES, D	DO NOT USE A	Samples i cyclone.	nust be collected with a Dorr-Oli	ver		
All sampling instructions above are recommended guidelines for OSHA	Compliance Safety and Health Officers (CSHO	s), please see the correspo	onding OSHA m	ethod reference for complete details			•
Wipe Method	compilance carely and means ormers (comp	sy, preuse see ale conrespe	sing our stars				
Sampler/Sampling media							
C Bulk Method							•
4							•
On-Site Screening Techniques							
Device							
Model/Type							
Sampling information (see manufacturer instructions)							



4

### Magnesium Carbonate INS No. 504(i) C.A.S Number 546-93-0

•

Exposure Limits							
8	D <b>SHA PEL</b> I-hour TWA (ST) STEL (C) Ceiling Peak	Up to 1 (ST	SH REL 0-hour TWA ) STEL Ceiling	8-ho (ST	IH TLV© ur TWA ) STEL Ceiling	8-h (S	O <b>SHA PEL</b> lour TWA T) STEL ) Ceiling Peak
PEL-TWA	15 mg/m³ (total dust), 5 mg/m³ (respirable fraction)	REL-TWA	10 mg/m³ (total), 5 mg/m³ (resp)	TLV-TWA		PEL-TWA	10 mg/m³ (total dust), 5 mg/m³ (respirable fraction)
PEL-STEL		REL-STEL		TLV-STEL		PEL-STEL	
PEL-C		REL-C		TLV-C		PEL-C	
Skin notation	Ν	Skin notation	Ν	Skin notation	N	Skin notation	Ν
Notes: See 29 CFR 1910.10	00 Table Z-1.	Notes:		Notes: See Appendix B: Particle soluble) Not Otherwise S		Notes: as Particulates not othe footnote [n]	erwise regulated. See also
Health factors: See	NIH-NLM PubChem.	IDLH					
Carcinogenic classi	fications: Not listed	Notes:					
AIHA emergency res	sponse planning guidelines -	ERPG-1/ERPG-2/ERPG-3	:				
4							,
Additional Resource	es and Literature References						
NOAA: CAMEO Che	micale Magnosito						

NIOSH: Pocket Guide to Chemical Hazards - Magnesite

Literature References

4

ACGIH: Documentation of the Threshold Limit Values (TLVs) and Biological Exposure Indices (BEIs) - Appendix B: Particles (insoluble or poorly soluble) Not Otherwise Specified (PNOS). See annual publication for most recent information.

# CHICORÉE LEROUX Magnesium Carbonate INS No. 504(i) C.A.S Number 546-93-0

#### nendix 2 · MAGNESITE CAMED Chemicals NOAA Ap

<b>FS</b>	CAM	EO Che	micals		
lome	Chemical Datasheet			Add to MyChemicals Print Friendly Page	1
lelp	MAGNESITE				
Search Chemicals New Search	: Chemical Identifiers   Ha	azards   <u>Response Recommer</u>	dations   Physical Properties   Regulato	ry Information   Alternate Chemical Names	
lyChemicals	Chemical Identifie What is this information				
iew MyChemicals redict Reactivity	CAS Number 546-93-0	UN/NA Number none	DOT Hazard Label data unavailable	USCG CHRIS Code	
lobile Site	NIOSH Pocket Guide Magnesite (>)		International Chem Safety MAGNESIUM CARBONATE (?)	Card	
App Store	NFPA 704 data unavailable				
Соодle Play			olid or crystalline powder. Density: 3-3. ing very high temperatures. Sometimes	1 g cm-3. An important ore for magnesium. Us used to produce carbon dioxide.	ed
	Hazards What is this information	2.			
	Reactivity Alerts				
	Air & Water Reactions No rapid reaction with ai	; ir. No rapid reaction with wate	er.		
://cameochemicals.noaa. 8/2022 14:48	gov/chemical/25039		MAGNESITE   CAMEO Chemicals   NOAA		
	Fire Hazard No information available.				
	Health Hazard Excerpt from <u>NIOSH Poc</u>	ket Guide for Magnesite ⊘ :			
		tion, skin and/or eye contact	k		
		es, skin, respiratory system; ( n, respiratory system (NIOSH			
	gaseous carbon dioxide v		. The reaction may be rapid and exother	ts with acids and acidic salts to generate mic with concentrated solutions of acids. The	
	Belongs to the Followi	ing Reactive Group(s)			
	<u>Carbonate Salts</u>	hla Absorbout-			
	Potentially Incompatil	absorbents			
	No information available.				

**Isolation and Evacuation** No information available.

Firefighting

No information available.

Non-Fire Response

No information available.

### Protective Clothing

Excerpt from NIOSH Pocket Guide for Magnesite (2):

Skin: No recommendation is made specifying the need for personal protective equipment for the body.

https://cameochemicals.noaa.gov/chemical/25039



Magnesium Carbonate INS No. 504(i) C.A.S Number 546-93-0

30/08/2022 14:48

### MAGNESITE | CAMEO Chemicals | NOAA

Eyes: No recommendation is made specifying the need for eye protection.

Wash skin: No recommendation is made specifying the need for washing the substance from the skin (either immediately or at the end of the work shift).

Remove: No recommendation is made specifying the need for removing clothing that becomes wet or contaminated.

Change: No recommendation is made specifying the need for the worker to change clothing after the workshift. (NIOSH, 2022)

**DuPont Tychem® Suit Fabrics** 

No information available.

#### First Aid

Excerpt from NIOSH Pocket Guide for Magnesite (2):

Eye: IRRIGATE IMMEDIATELY - If this chemical contacts the eyes, immediately wash (irrigate) the eyes with large amounts of water, occasionally lifting the lower and upper lids. Get medical attention immediately.

Breathing: FRESH AIR - If a person breathes large amounts of this chemical, move the exposed person to fresh air at once. Other measures are usually unnecessary. (NIOSH, 2022)

MAGNESITE | CAMEO Chemicals | NOAA

Physical Properties

### Chemical Formula: MgCO3

Flash Point: data unavailable Lower Explosive Limit (LEL): data unavailable Upper Explosive Limit (UEL): data unavailable Autoignition Temperature: data unavailable **Melting Point:** 662°F (Decomposes) (NIOSH, 2022) **Vapor Pressure:** 0 mmHg (approx) (NIOSH, 2022) Vapor Density (Relative to Air): data unavailable **Specific Gravity:** 2.96 (NIOSH, 2022) **Boiling Point:** Decomposes (NIOSH, 2022) **Molecular Weight:** 84.3 (NIOSH, 2022) **Water Solubility:** 0.01 % (NIOSH, 2022) Ionization Energy/Potential: data unavailable

https://cameochemicals.noaa.gov/chemical/25039

30/08/2022 14:48

IDLH: data unavailable

### AEGLs (Acute Exposure Guideline Levels)

No AEGL information available.

### ERPGs (Emergency Response Planning Guidelines)

No ERPG information available.

### PACs (Protective Action Criteria)

Chemical	PAC-1	PAC-2	PAC-3
Magnesium carbonate; (Magnesite) (546-93-0)	45 mg/m3	260 mg/m3	1600 mg/m3
(DOE, 2018)			

Regulatory Information	
What is this information?	

### EPA Consolidated List of Lists

No regulatory information available.

### CISA Chemical Facility Anti-Terrorism Standards (CFATS)

No regulatory information available.

### OSHA Process Safety Management (PSM) Standard List

No regulatory information available.

Alternate Chemical Names

https://cameochemicals.noaa.gov/chemical/25039

4/5

3/5

### CHICORÉE EROUX

Magnesium Carbonate INS No. 504(i) C.A.S Number 546-93-0

30/08/2022 14:48

MAGNESITE | CAMEO Chemicals | NOAA

- APOLDA
   C.I. 77713
   CARBONATE MAGNESIUM
   DCI LIGHT MAGNESIUM CARBONATE
   DESTAB

- DESTAB
   GOLD STAR
   GOLD STAR (CARBONATE)
   GP 20
   GP 20 (CARBONATE)
   GP 30
   GP 30 (CARBONATE)
   HYDROMAGNESITE
   KIMBOSHI
   MA 70 (CARBONATE)
   MAGFY
   MAGNESIA
   MAGNESITE

- MAGNESIA
  MAGNESITE
  MAGNESIUM CARBONATE (1:1)
  MAGNESIUM CARBONATE (MGCO3)
  MAGNESIUM CARBONATE; (MAGNESITE)
  MAGNESIUM(II) CARBONATE
  STAN-MAG MAGNESIUM CARBONATE

### About | Privacy Policy | Contact Us | Website Satisfaction Survey | Mobile Site



Web site owner: Office of Response and Restoration (2), National Ocean Service (2), National Oceanic and Atmospheric Administration (2). USA.gov (2).

CAMEO Chemicals version 2.8.0 rev 1.

### https://cameochemicals.noaa.gov/chemical/25039



## Appendix 3 : CDC-NIOSH Pocket

30/08/2022 14:47

CDC - NIOSH Pocket Guide to Chemical Hazards - Magnesite



### Magnesite

### Synonyms & Trade Names

Carbonate magnesium, Hydromagnesite, Magnesium carbonate, Magnesium(II) carbonate [Note: Magnesite is a naturallyoccurring form of magnesium carbonate.]

### CAS No.

546-93-0

### RTECS No.

OM2470000

### DOT ID & Guide

Formula

### MgCO₃

30/08/2022 14:47

### CDC - NIOSH Pocket Guide to Chemical Hazards - Magnesite

Physical Description

White, odorless, crystalline powder.

### Molecular Weight

84.3

### **Boiling Point**

Decomposes

### **Melting** Point

662°F (Decomposes)

### Solubility

0.01%

ł

1/4



Magnesium Carbonate INS No. 504(i) C.A.S Number 546-93-0

30/	30/08/2022 14:47 CDC	- NIOSH Pocket Guide to Chemical Hazards - Magnesite
	Lower Explosive Limit	
	NA	
	Noncombustible Solid	
	Incompatibilities & Reactivities	
	Acids, formaldehyde	
1	Exposure Routes	
30	30/08/2022 14:47 CDC	2 - NIOSH Pocket Guide to Chemical Hazards - Magnesite
	Respirator Recommendations	
	Not available.	
	Important additional information about respirator selection	ction
	See also	
	INTRODUCTION ICSC CARD: 0969	

4/4

3/4



# Appendix 4 : Publication "Analytical methods in food additives determination: Compounds with functional applications"

Food Chemistry 272 (2019) 732-750



Review

### Analytical methods in food additives determination: Compounds with functional applications



Fernanda C.O.L. Martins<sup>a</sup>, Michelle A. Sentanin<sup>b</sup>, Djenaine De Souza<sup>a,\*</sup>

<sup>a</sup> Laboratório de Eleiroanalítica Aplicada a Biotecnologia e a Engenharia de Alimentos – LEABE, Campus de Patos de Minas, Instituto de Química, Universidade Federal de Uberlândia, Av. Getilio Vargas, 230, Centro 38700-126, Patos de Minas-MG, Brazil <sup>b</sup> Laboratório de Análise e Química de Alimentos, Campus de Patos de Minas, Facuidade de Engenharia Química, Universidade Federal de Uberlândia, Av. Getilio Vargas,

<sup>11</sup> Laboratono de Analise e Quanca de Alimento, Campus de Patos de Manas, Faculdade de Engenharia Quanca, Universidade Pederal de Uberlandia, AV. Genulo Vargas, 230, Centro 38700-126, Patos de Minas-MG, Brastil

ARTICLE INFO

Keywordz Food additives Analytical methods Spectroscopy Chromatography Electroanalysis Food control

### ABSTRACT

This work describes the 25 dasses of food additives that contain about 230 compounds with technological, sensorial and/or microbiological functionalities. These compounds are added to foods at the processing, packaging and transport steps, to improve the standard of quality, durability and stability of the product and adjust the colour, smell and flavour attributes. Food industries need to follow national and international quality standards that establish the conditions under which food additives may be used, and the food safety is guaranteed by strict quality control. This review describes the analytical techniques used in identification and quantification of food additives in foodstuffs, highlighting the main characteristics of each method (spectro scopy, chromatography and electroanalysis), and indicating the advantages and disadvantages typical of the methods used. Perspectives of the chemical analysis in the food industries are also discussed.

### 1. Introduction

In the last decades, the increased population and lifestyle changes promoted considerable alterations in the formulation of food products. Additionally, the transformation of the eating habits and modification in the nutritional demands caused an important transformation in the food industries, which involved the incorporation of additional food ingredients to food products. The purpose of these compounds (food additives) is to add dietary nutrition (fortifiers) (Martins, Franco, Muñoz, & De Souza, 2017), increase the shelf life and/or to improve the physicochemical, sensorial and microbiological properties of the industrialised foods (Damodaran & Parkin, 2017).

A vast variety and quantity of chemical additives are employed in industrialised foods, to maintain and/or improve the biological, physicochemical, theological and sensorial properties, such as pH, texture, homogeneity, colour, flavour, sweetness, crunchiness, overall quality and stability, and to extend the expiry date. A plethora of compounds presenting specific functionality is used to achieve these objectives, promoting differentiated quality in industrialised foods. The food industries employ about 25 classes of food additives, which are used according to the specific legislation of each country and following a food safety policy, based on the *Codex Alimentarius* (Food and Agriculture Organisation of the United Nations/World Health Organisation [FAO/WHO], 2016). For all approved food additives, the legislation should indicate the foods to which the food additive may be added, the conditions under which the food additive may be used and recommend the maximum permissible quantity of the additive, which is based on a level that assures consumer safety. For this, the industries and the regulatory agencies require rigorous quality control in the identification of the class of the food additives and the level of quantification at which they are employed. Ensuring that any illegal additives are avoided, also demands rigorous evaluation.

The current review describes the different classes of the food additives and the main analytical methods employed in the analysis of these compounds, indicating the advantages, disadvantages and perspectives of the chemical analysis in the food industry.

### 2. Food additives

According to the *Codex Alimentarius* (FAO/WHO, 2016), which is recognised as the international standard, food additives are any compound not typically consumed as a food by itself and not normally used as an ingredient in the food but is intentionally added in the manufacture, processing, preparation, treatment, packing, packaging, transport and holding of the food, to perform a technological function (including organoleptic). The term does not include additives or

\* Corresponding author.

https://doi.org/10.1016/j.foodchem.2018.08.060

Received 8 April 2018; Received in revised form 8 August 2018; Accepted 14 August 2018 Available online 23 August 2018

0308-8146/ © 2018 Elsevier Ltd. All rights reserved.

E-mail addresses: michelle@ufu.br (M.A. Sentanin), djenaine@ufu.br (D. De Souza).

## CHICORÉE LEROUX

F.C.O.L. Martins et al.

contaminants added to food for preserving or enhancing the nutritional properties. The use of food additives improves the quality of the final product and increases the shelf life of the foodstuffs on retail shelves.

In general, the food industry can only use food additives that offer a reasonable technological need that cannot be achieved by other economically and technically viable methods. In addition, these compounds cannot present a risk to the health of consumers, at the level of use proposed. Thus, the FAO/WHO (2017), by the implementation of the *Codex Alimentarius*, and the European Union (EU, 2017) establish the conditions under which food additives may be used by the food industries.

The well-developed food safety policies established by the FAO (2016) and EU (2017) are the point of reference for other official food authorities around the world and the creation of specific legislation in other countries. In Brazil, the National Sanitary Vigilance Agency (ANVISA) is responsible for the authorisation of the use and inspection of food additives in the industries (ANVISA, 2018). Furthermore, industries that export industrialised foods need to follow national and international quality standards, according to regulations and laws, and adequately meet the consumers' expectations, by employing an adequate amount of the food additive.

### 2.1. Food additives classification

The FAO and EU employ the food additives classification, according to the food type in which they may be added. The food type categorises include, for example, dairy and dairy-based products, fats and oils, educible ices, fruits and vegetables, confectionery, cereal and cereal products, eggs and eggs products, sweeteners, salts, spices, soups, sauces, salads, protein products, foodstuffs intended for nutritional uses, beverages, ready-to-eat savouries and prepared foods (FAO/WHO, 2016).

According to the industrial use, the food additives are classified into 25 classes, which include about 230 different compounds. Some compounds present more than one principal action, due to their different functionalities, which are dependent on the added quantities and processing mode of the food. Fig. 1 shows the relative percentage of each food additive, considering the functional classes.

### Food Chemistry 272 (2019) 732-750

The main technological functions of food additives involve pH control, viscosity, stability and homogeneity; the biological functions are related to stability, degradation process inhibition and shelf life; and/or the sensorial functions include, among others, colour, smell and flavour. The concentration of the incorporated additive, the step at which it is added, the mode in which it is added and the food type, can be adjusted, according to the desired functionalities. Table 1 shows the function and uses of the respective food additives, as described above.

### 2.1.1. Acidity regulators

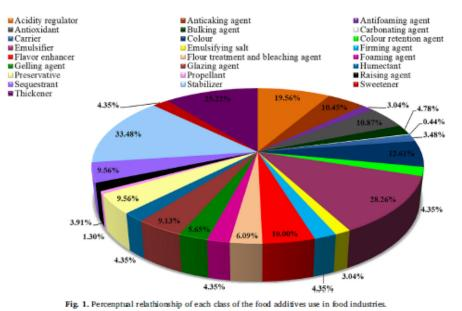
The acidity regulators are substances capable of controlling or modifying the pH of foodstuffs, thereby influencing the smell, flavour, viscosity, texture and, mainly, shelf life, by directly impacting on the oxidation/enzymatic reactions and inhibition of microbiological growth. These compounds are constituted by organic acids, inorganic acids, bases and conjugated salts, and can act alone or in conjunction with the buffering system (Belitz, Groch, & Schieberle, 2009).

The organic acids mainly used as acidity regulators are acetic, citric, malic, benzoic and formic. These acids act as food preservatives, chelating or sequestrant agents, in the setting of pectin gels, emulsifiers, sterilisers, anti-foamers and flavouring agents. The most common basic acidity regulators are salts of the phosphates, lactates and citrates, employed for pH stabilisation, producing a buffering in the foodstuffs system, colour retention and complexation reactions of metals, to improve the sensorial quality of the foodstuffs. Strong inorganic acids and bases are also used in the processing of vegetables and fruits (Msagati, 2012).

Sometimes the pH must be alternated during the industrial process, by using a buffer system, according to the desired pH values. The most common buffer systems employed are citric acid/sodium citrate (pH 2.1-4.7), acetic acid/sodium acetate (pH 3.6-5.6) and ortho- and pyrophosphate anions (pH 2.0-12.0). These buffers aid in pH control for protein stabilisation, without causing alterations to the smell and flavour of the food (Damodaran & Parkin, 2017).

### 2.1.2. Antic aking agents

In powdered foods, agglutination and lump formation can occur, which decrease the quality and interfere in the solubility and sensorial



700



F.C.O.L. Martins et al.

Food Chemistry 272 (2019) 732-750

 Table 1

 Chemical additives used in food industries according main technological functions (FDA-U.S. Food Administ., 2018); (Food and Agriculture Organization of the United Nations World Health Organization, 2016).

<ul> <li>Addy register</li> <li>Glod aceris eski, Adipater, Aluminiam ammonium subire, Ammonium hydrogen carboaster, Ammonium hydrogen carboaster, Anamonium hydrogen carboaster, Anamonium hydrogen carboaster, Anamonium hydrogen carboaster, Charle Mark, Add, Blossen Add,</li></ul>			
<ul> <li>Andreke and Li Cathin cathouste Caliform bythrough: Quitam listance; Caliform and Cathoust, Magnetium hydroxide, Andreke Quitam Cathoust, Magnetium hydroxide, Cathoust, Magnetium in Marker, Kathi, Dai, Pooghane, Pologhane, Pologh</li></ul>		Class	Additives
2         Anticaking agert         Calcham illucar, opticating Manaton, Microsynallan enalosis, Caldon and Southam, Southam, Anticaking Manaton, Microsynallan enalosis, Caldon and Southam, Southam, Anticaking Manaton, Microsynallan enalosis, Southam, Southam, Anticaking, Manaton, Microsynallan enalosis, Southam, Southam, Josef and Marking, Josef and Southam, Josef and Marking, Josef and Southam, Josef and Josef Andrey, Josef Andrey and Josef Jophysiol and Contrephysion structure and structure	1	Acidity regulator	Hydrochloric acid; Lactic acid, L-, D- and DL; Magnesium Carbonate; Magnesium hydroxide; Magnesium hydroxide; arbonate; Magnesium oxid Malic acid, DL; Phosphoric acid; Sodium dihydrogen phosphate; Trisodium phosphate; Phosphate; Potasium acetate; Potasium aturonate; Potasium dihydrogen cirate; Potasium hydrogen carbonate; Potasium hydroxide; Potasium lacter; Sodium acetate; Sodium aluminum phosphates; Sodium carbonate; Sodium diacetate; Sodium dihydrogen cirate; Sodium DL-malate; Sodium funates; Sodium hydrogen carbonate; Sodium hydrogen cirate; Sodium funates; Sodium
<ul> <li>Androxikar</li> <li>Androxikar</li> <li>Androxikar</li> <li>Androxikar</li> <li>Androxikar</li> <li>Androxikar</li> <li>Androxikar</li> <li>Bulking agent</li> <li>Bulking agent</li> <li>Bulking agent</li> <li>Bulking agent</li> <li>Carine F. Terrary burghtybooptions</li> <li>Thomas of Response and PRS, Burght Carine, Softan and State, Softan Carine, Softan Lister, Program Carine, Softan Lister, Softan Carine, Carine G. Q-Colorent, Haraba Carine, Softan Lister, Softan Carine, Carine G. Q-Colorent, Haraba Carine, Softan Carine, Carine G. Q-Colorent, Haraba Carine, Softan Carine, Carine G. Q-Colorent, Haraba Carine, Softan Carine, Carine, Softan Carine, Carine, Softan Carine, Carine, Softan Carine, Carin</li></ul>	2	Anticaking agent	Calcium silicate; Carnauba wax; Castor oil; Ferric ammonium citrate; Ferrocyanides; Magnesium hydroxide carbonate; Magnesium oxide; Magnesium silicate, synthetic; Mannitol; Microcrystalline cellulose (cellulose gel); Phosphates; Polydimethylsiloxane; Powdered cellulose; Salts myristic, palmitic and stearic acids with ammonia, calcium, potassium and sodium; Salts of oleic acid with calcium, potassium and sodium; Silico
<ul> <li>givens, bychobic and (bosocobic and), Entylice dumine ices actions (calaberedii, loopool target, Neopolot and Possibilities, Calaberedii Sudime, Torophenois, Hopolote and Possibilities, Calaberedii Sudime, Torophenois, Hopolote and Calaberedii Sudime, Territary bothybycopitones, Theologica and Sudime, Sodiam Calaberedii Calabore, Proceeded Calabore, Proceeded Galabere, Neopolote and Calaberedii Calabore, Territary bothybycopitones, Posyline of Biolise, Sodiam Licetta, Sodiam Sodiam Licetta, S</li></ul>	3	Antifoaming agent	Calcium alginate; Micro crystalline wax; Mono- and di-glycerides of fatty acids; Polydimethylsiloxane; Polyethylene glycol; Polysorbates; Silicor dioxide, amorphous;
<ul> <li>Prozensed Exchema size weed (PES); Proyvine gylea Jaginas; Sodum Jaginas; Sodum caboryweityl celialose (celialose gam); Sodum las Carrier</li> <li>Carrier</li> <li>Coloar</li> <li>Altar and A.C. Amaranth, Annato extrans, Histo-Baard, Anato Extras, Norbitin based, Anaroline (Carnotines), Brilliare Mack (Black M); Berlian The FCP, Brown HT, Conthannal MP, Carnotine, Carnel II. – Manosia saramel, Carnelane Carnel Sulfa annone and program (Carnotines), Brilliare Mack (Black M); Berliane The FCP, Brown HT, Conthannal MP, Control Carnotine, Saramel J. – Manosia saramel, Carnel II. – Manosia saramel, Carnelane, Sarame J. – Manosia, Magnetian hydroxide, and Anarobina digitate, Honopathy Sano, Dephysia and Carnotine, Magnetian Judya and Kanga Sano, Manosia Janas, Bortonia, Kanga Sano, K</li></ul>	4	Antioxidant	
Carter         Cancer oil, Cyclodextin, Bets, Dextin, named starth; Gun Arabe (Accus gun); Magnetin hydroxide aubonate; Polyethylene glycol, Proc Eucherna sea wood (PSS) Siloca doxide, amorphone;           8         Coloar         Albar ed AC, Amarath, Annab ettrach, Bitshabadi, Annab ettrace, Northich-based, Anarubine (Carmoline); Bitiliaat blac PC, Bown HT, Cantaanan HT, Sinhaman HL – Sulffle aramel; Caramel H – Annobia eramel; Caramel H – Bithe aramel; Caramel H – Bither PC; Grap et dia carate; Hoyton: Holgo Carmied J: Holgo Carm	5		Processed Euchema sea weed (PES); Propylene glycol alginate; Sodium alginate; Sodium carboxymethyl cellulose (cellulose gum); Sodium lactat
<ul> <li>8 Coloar</li> <li>Alhar and AC, Amazath, Annab eztach, Mitch Sased, Anatae extace, Norbichis Sased, Anatae extace, Norbichis Sased, Hanneithe Camadil – Suffix examelic Camanolita Pillack PM Brillate have PCR Prove Mit, Cantanaen Linking, Canzol – Hain aramel, Camanoli – Suffix examelic Canzon Linking Forthone, Fast green PCR, Grape dia maine trans. et actavathes Suffix examenosis carane, Carmine, Carones, Berks, vegetable, Carotenoxide, Chorophyllin, cooper complexes, Curanain ErgNrinotne, Fast green PCR, Grape dia maine trans. ettases, Ferrous glacoatte, Errous Letter, Magnesian Carbonate, Magnesian nichtor Magnesian Nickotti Agaestam hydroxide carbonate. Nitries, Stanous chloride.</li> <li>10 Emuliifer</li> <li>Andet and fisty add etters of glyrerol, Clorent and fisty add etters of glyrerol, Rosen and Photophadie add, Beenver, Candellia Carob bean gun; Carageonan, Castor oli, Clirki add hity add etters of glyrerol, Lorenti, Sodium Alphydogen phoophater, Wood rotic, Gauz gram, Gunz Agaestam, Jupicas, Panto, Juna Caroto, Panto, Juna Caroto, Panto, Juna Caroto, Panto, Juna Caroto, Panto, Juna Karaba, Karaba gun; Kongoe Gaudi, Suport, Destrian, Carabeta, Panto, Juna Juna, Panto, Yanogo Juna, Juna Yanogo Yanogo, Caraba Karaba, Karaba gun; Kongoe Gaudi, Suport, Poophate, Pohyohater, P</li></ul>	6 7		Castor oll; Cyclodextrin, Beta-; Dextrins, roasted starch; Gum Arabic (Acacia gum); Magnesium hydroxide carbonate; Polyethylene glycol; Processe
<ul> <li>Ramisfier</li> <li>Ramisfier</li> <li>Remisfier</li> <li>Remisfier</li></ul>	8	Colour	Allura red AC; Amaranth; Annato extracts, Bixin-based; Annato extracts, Norbixin-based; Azorubine (Carmoisine); Brilliant black (Black PN); Brilliant blue FCF; Brown HT; Canthasanthin; Caramel I – Plain caramel; Caramel II – Sulfite caramel; Caramel III – Ammonia caramel; Caramel IV Sulfite ammonia caramel; Carmine; Carotenes, Beta-, vegetable; Carotenoids; Chlorophylls and Chlorophyllins, copper complexes; Curcumin; Erythrosine; Fast green FCF; Grape skin extract; Indigotine (Indigo Carmine); Iron oxides; Lutein from tagetes erecta; Ponceau 4R (Cochineal red A
<ul> <li>Carob bean gum, Garzagenan, Castor oli, Ciric and fatty add enters of glyeroni, Deartin, roamed surch; Diacetylantaric and fatty add enters of glyeroni, Deartin, roamed surch; Diacetylantaric and fatty add enters of glyeroni, Deartin, Methyl onliniose, Methyl ethyl collulose; Hydroxypropyl entreh; Karaya gum; Konjac foor, Lacfe and fatty add enters of glyeroni, Lechtin, Methyl onliniose; Methyl ethyl collulose; Hydroxypropyl entreh; Karaya gum; Konjac foor, Lacfe and fatty add enters of plyeroni; Lechtin, Methyl onliniose; Methyl ethyl collulose; Polysends enters of fatty add; Salitor of myr add; Salitor add; Salitor of myr add; Salitor add; Salitor of myr add; Sal</li></ul>	9	Colour retention agent	
In         Emulaifying salt         Sodium dihydrogen phosphate; Phosphate; Potassium dihydrogen citrate; Sodium aluminium phosphate; Sodium lactate; Tripotassium citra Trisodium citrate;           Image agent         Ahunihum suffate; Calcium chloride; Calcium hydroxide; Calcium lactate; Calcium suffate; Curdian; Magnesium suffate; Phosphate; Phosphate; Phosphate; Phosphate; Calcium for the provide; Calcium for the		E III BIIE	Carob bean gum; Garrageenan; Castor oll; Citric and fatty acid esters of glycerol; Dextrins, roasted starch; Diacetyltartaric and fatty acid esters glycerol; Dioxtyl sodium sulfosuccinate; Glycerol ester of wood rosin; Guar gum; Gum Arabic (Acada gum); Hydroxypropyl cellulose; Hydroxypropyl starch; Karaya gum; Konjac flour; Lactic and fatty acid esters of glycerol; Lecithin; Methyl cellulose; Hethyl ethyl cellulose; ellulose (cellulose gel); Mono- and di-glycerol and di-glycerol acids; Monostarch phosphate; Oxidized starch; Petrasti; Petrasty and di-glycerol esters of glycerol; Lecithin; Methyl cellulose; Holyghycerol esters of interesterified ricinoleic acid; Polyghycerol esters of interesterified ricinoleic acid; Polygoxyethylene stearates; Polysorbates; Polyvinylpyrrolidone; Potassium alginate; Powden cellulose; Processed Euchema sea weed (PES); Propy lene glycol; Propylene glycol; Propylene glycol esters of fatty acids; sodium alginate; powden cellulose; sodium into mosphate; sodium into potassium and sodium; Sodium alginate; Sodium dinyforgen of the sodium of sodium; Sodium alginate; Starthes, enzyme treated; Stearoyl lactylates; Stearyl divate; Stearoyl lactylates; Stearoyl lactylates; Stearoyl lactylates; Stearoyl lactylate; Stearoyl lactylate; Stearoyl lactylate; Stearoyl lactylate; Stearoyl lactylate; Stearyl divate; Starche acida is obstyrate; Starose esters of fatty acida
13       Flavor enhancer       Potassium chloride; Tricaldum d'#ate;         13       Flavor enhancer       Benzoyl poroide; Calcium 5'guanylate; Galdum 5'-thosinate; Galdum 5'-thosinate; Galdum di-Lglutamate; Dipotassium 5'-guanylate;         14       Flour treatment agent       Alpha amylase fora Apergillis oryzae vaz; Alpha amylase from Bacillus subtilis; Azodicarbonamide; Benzoyl peroxide; Bromelain; Calcium lactate; Calcium sulfate; Calcium sulfate; Carbonydrase from Bacillus licheniforms; Chlorine; Caric and fatty acid esters of glycesol; Phosphate; Polysorbates; Sulfase;         14       Flour treatment agent       Anmoniam alginate; Calcium sulfate; Carbon dioxide; Methyl ethyl cellulose; Microcrystalline cellulose (cellulose gel); Nitrogen; Nitross or Polysorbates; Surrose esters of fatty acide; Xanthan gun;         15       Foaming agent       Agric, Alginic acid; Ammoniam alginate; Carbon dioxide; Methyl ethyl cellulose; Microcrystalline cellulose gel); Nitrogen; Nitross or Polysorbates; Surrose esters of fatty acide; Xanthan gun;         16       Gelling agent       Agric, Alginic acid; Ammoniam alginate; Carbon dioxide; Methyl ethyl cellulose; (Microcrystalline cellulose gell); Nitrogen; Nitross or Polysorbates; Surrose esters of fatty acide; Xanthan gun;         17       Glazing agent       Benzyl, Porylene glycol; Polylene glycol; Polylene glycol; Polyvinyl pyrrolidoo Processed Euchema sea weed (PES); Proylene glycol; Polylene glycol; Polylene glycol; Polyvinyl pyrrolidoo Processed Euchema sea weed (PES); Proylene glycol; Sodium allotate;         18       Humectant       Glycerol; Mannitol; Sodium dihydrogen phosphate; Trisodium phosphate; Phosph	11	Emulsifying salt	Sodium dihydrogen phosphate; Phosphate; Potassium dihydrogen citrate; Sodium aluminium phosphate; Sodium lactate; Tripotassium citrate
<ul> <li>Disodium5'-guanylate; Disodium 5'-inosinate; Disodium 5'-inosinate; Ediyi maltol; Glutamie add, L (+); Guanylate add, 5', inosinie addi Magnesium di-Lglutamate; Magnesium sulfate; Maltol; Monoammonium Lglutamate; Monopotassium L-glutamate; Calcium lattate; Calcium sulfate; Carbohydrase from Bacillus lubeniform; Chlorine; Curic and fatty acid esters of glycerol; Phosphate Polysorbate; Sucrose esters of fatty acid; Ammonium alginate; Calcium alginate; Carbohydrase from Bacillus lubeniform; Curlic and fatty acid esters of glycerol; Monophate; Matol; Methyl ethyl cellulose; Microcrystalline cellulose gell; Nitroger; Nitrosos or Polysorbate; Sucrose esters of fatty acid; Xanthan gun;</li> <li>Glaring agent Aggr; Alginic acid; Ammonium alginate; Calcium alginate; Carrageenan; Curdlan; Konjac flour; Petins; Potasium alginate; Sodium carboxymethyl cellulose (cellulose gun); Tara gun;</li> <li>Beawax; Candelilla wax; Carraaba wax; Carrageenan; Cartor ol; Gum Arabic (Acacla gum); Hydrogenated poly-4-decenes; Konjac flour; Microcrystalline wax; Mineral oil, high viscosity; Mineral oil, medium viscosity; Polyethylene glycol; Polyvinyl aloshol; Polyvinyl aloshol;</li></ul>	12	Firming agent	Aluminium ammonium sulfate; Calcium chloride; Calcium hydroxide; Calcium lactate; Calcium sulfate; Curdian; Magnesium sulfate; Phosphat Potassium chloride; Tricalcium citrate;
lattate; Calcium oxida; Calcium sulfate; Carbohydrase from Bacillus lichenjforms; Chlorine; Chric and fatty add esters of glycenol; Phosphate Polysorbates; Sulfites;         15       Fo aming agent       Ammonium alginate; Carbon dioxide; Methyl ethyl cellulose; Microcrystalline cellulose (cellulose gel); Nitrogen; Nitrous or Polysorbates; Surose esters of fatty acids; Xanthan gun;         16       Gelling agent       Agur; Alginic acid; Ammonium alginate; Calcium alginate; Carrageenan; Curdlan; Konjac flour; Pectins; Potassium alginate; Processed Euchem weed (PES); Sodium alginate; Sodium carborymethyl cellulose (cellulose gun); Tara gun;         17       Glazing agent       Berswax; Candellilla wax; Carraaba wax; Carrageenan; Curdlan; Konjac flour; Pectins; Potysingl alcohol; Polyvinyl alcohol; Polyvinyl alcohol; Polyvinyl gloroldon; Processed Euchema sea weed (PES); Propylene glycol; Pullular; Shellac, bleached; Sucrose esters of fatty acids; Sucrose eligo esters, type I and II; Tal;         18       Humectant       Glycerol; Mannitol; Sodium dihydrogen phosphate; Trisodium phosphate; Phosphate; Polydextroses; Processed Euchema sea weed (PES); Propylene glycol; Sodium DL-malate; Sodium lactate;         19       Preservative       Benzoares, Calcium acetate; Calcium propionate; Carbo ndioxide; Dimethyl dicarbonate; Folyame diamine tetra acetates; Hexamethylene etramic; Hidroxylenzoates, para; Isopropyl citrate; Larbo ndioxide; Dimethyl discrbonate; Sodium diaectate; Sorbaze; Sulfites;         20       Propellant         21       Raising agent         22       Sequestrant         23       Sequestrant	13	Flavor enhancer	Benzoyl peroxide; Calchum 5'-guanylate; Calchum 5'-dinosinate; Calchum 5'-dinosucleotides; Calchum di-Leghutamate; Dipotassium 5'-guanylate; Disodium5'-guanylate; Disodium 5'-dinosinate; Disodium 5'-dinosucleotides; Ethyl maltol; Ghutamic acid, 1. (+); Guanylic acid, 5'; inosinic acid, Magnesium di-Leghutamate; Magnesium sulfate; Maltol; Monoammonium Leghutamate; Monopotassium L-ghutamate; Monosodium Leghutamate; Neotame; Potassium 5'-inosinate; Sulfites; Tatriates;
15       Fo aming agent       Ammonium alginate; Calcium alginate; Carbon dioxide; Methyl ethyl cellulose; Microcrystalline cellulose (cellulose gel); Nitrogen; Nitrous or Polysorbates; Sucrose esters of fatty acids; Xanthan gun;         16       Gelling agent       Agur, Alginic acid; Ammonium alginate; Calcium alginate; Carrageenan; Curdlan; Konjac flour; Pectins; Potassium alginate; Processed Euchem weed (PES); Sodium alginate; Sodium alginate; Calcium sea, Candelilla wax; Carrageenan; Castor oli; Gun Arabic (Acacia gun); Hydrogenated poly-1-decenes; Konjac flour; Microcrystalline wax; Microl yi, high viscosity; Mineral oli, medium viscosity; Polyethylene glycol; Polyvinyl alcohol; Polyvinyl gyrrolidon Processed Euchem sea weed (PES); Propylene glycol; Pullular; Shellac, bleached; Sucrose esters of fatty acids; Sucrose oligo esters, type I and II; Tal;         18       Humestant       Glycerol; Mannitol; Sodium dihydrogen phosphate; Trisodium phosphate; Phosphates; Polydextroses; Processed Euchema sea weed (PES); Propylene glycol; Sodium laterae;         19       Preservative       Berzoates, Calcium propionate; Carbon dioxide; Dimethyl disarbonate; Ethylene diamine tetra acetates; Hexamethylene tetramine; Hidroxyberzoates, para; Isopropyl citrates; Lauric arginate ethyl ester; Lysozyme; Natamycin (Pimaricin); Nisin; Nisrites; Orthophenylphenols; Trisodium phosphate; Potastium acetate; Sodium acetate; Sodium alignate; Sodium alumini phosphate; Sodium acetate; Sodium acetate; Sodium acetate; Sodium alumini phosphate; Sodium arbonate; Kinyoegen carbonate; Glucono delta-lactone; Sodium dihydrogen phosphate; Trisodium sequicarbonate;         20       Propellant       Carbon dioxide; Sodium hydrogen carbonate; Glucono delta-lactone; Sodium dihydrogen phosphate; Phosphate; Sodium alumini phosp	14	Flour treatment agent	Alpha amylase from Aspergillus oryzae vaz; Alpha amylase from Bacillus subtilis; Azodicarbonamide; Benzoyl peroxide; Bromelain; Calcium lactate; Calcium oxide; Galcium sulfate; Carbohydrase from <i>Bacillus licheniforms</i> ; Chlorine; Caric and fatty acid esters of glycerol; Phosphates; Polynorbrace: Sulface: Sulface; Sul
<ul> <li>Glazing agent</li> <li>Weed (PES); Sodium alginate; Sodium carboxymethyl cellulose (cellulose gum); Tara gum;</li> <li>Beswax; Candelilla wax; Garnauba wax; Garnageenan; Gastor oli; Gum Arabic (Acacia gum); Hydrogenated poly-1-decenes; Konjac flour; Microcrystalline wax; Mineral oli, high viscosity; Mineral oli, medium viscosity; Polyethylene glycol; Polyvinyl alcohol; Polyvinyl alcohol;</li></ul>	15	Fo aming agent	Ammonium alginate; Caldum alginate; Carbon dioxide; Methyl ethyl cellulose; Microerystalline cellulose (cellulose gel); Nitrogen; Nitrous oxid
17       Glazing agent       Beeswax; Candelilla wax; Garrageenan; Gastor oll; Gun Arabic (Acacia gum); Hydrogenated poly-1-decenes; Konjac flour; Microcrystalline wax; Mineral oll, high viscosity; Mineral oll, medium viscosity; Polyethylene glycol; Polyvinyl alcoho; Polyvinyl gyrrolidon Processed Euchema sea weed (PES); Propylene glycol; Pullular; Shellac, bleached; Sucrose esters of fatty adds; Sucrose oligo esters, type I and II; Talc;         18       Humectant       Glycerol; Mannitol; Sodium dihydrogen phosphate; Trisodium phosphate; Phosphates; Polyettroses; Processed Euchema sea weed (PES); Propylene glycol; Sodium DL-malate; Sodium lactate;         19       Preservative       Berzoates, Galchum acetate; Galchum propionate; Carbon dioxide; Dimethyl dicarbonate; Ethylene diamine tetra acetates; Hexamethylene tetramine; Hidroxyberzoates, para; Isopropyl citrates; Lauric arginate ethyl ester; Lysozyme; Natamycin (Pimaricin); Nisin; Nitrites; Ortho- phenylphenols; Trisodium phosphate; Potassium acetate; Propionic acid; Sodium acetate; Sodium diacetate; Sodium alumini phosphates; Sodium arbonate; Ammonium carbonate; Glucono delta-lactone; Sodium dihydrogen phosphate; Phosphates; Sodium alumini phosphate; Sodium arbonate; Sodium hydrogen carbonate; Sodium seguicarbonate;         22       Sequestrant       Calchum sulfate; Citric Acid; Citric and fatty acid esters of glycerol; Phosphate; Sodium dihydrogen phosphate; Trisodium phosphate; Trisodium dibrate; Triedyl citrate; Trisodium acetate; Sodium dihydrogen citrate; Sodium gluconate; Steryl citrate; Tartrates; Tricalcium citrate; Triedyl citrate; Tri-otasum citrate;	16	Gelling agent	Agur; Algini c acid; Ammonium alginate; Calcium alginate; Carrageenan; Curdlan; Konj ac flour; Pectine; Potassium alginate; Processed Euchema s
Proservative         Propylene glycol; Sodium DL-malate; Sodium lactate;           19         Preservative         Propylene glycol; Sodium DL-malate; Sodium acetate;           19         Preservative         Benzoares, Gilchum acetate; Calchum propionate; Carbon dioxide; Dimethyl dicarbonate; Fithylene diamine tetra acetates; Hexamethylene tetramine; Hidroxybenzoates, para; Isopropyl citrates; Lauric arginate ethyl ester; Iysoryme; Natamycin (Pimaricin); Nisin; Nitrites; Orthophenylphenols; Trisodium phosphate; Potassium acetate; Propionic acid; Sodium diacetate; Sorbates; Solitifes;           20         Propellant         Carbon dioxide; Nitrous oxide;           21         Raising agent         Ammonium carbonate; Sodium hydrogen carbonate; Glucono delta-lactone; Sodium dinydrogen phosphate; Posphates; Sodium alumini phosphate; Sodium carbonate; Sodium hydrogen carbonate; Sodium sequicarbonate;           22         Sequestrant         Calchum sulfate; Citric Acid; Citric and fatty acid esters of glycerol; Phosphoria acid; Sodium dihydrogen citrates; Lauric and fatty acid esters of glycerol; Phosphoria acid; Sodium dihydrogen phosphate; Trisodium phosphate; Trisodium gluconate; Stearyl citrate; Tartates; Trisodium dinactate; Sodium diacetate; Sodium diacetate; Sodium gluconate; Stearyl citrate; Tartates; Trisodium dinactate; Trisodium citrate;	17	Glazing agent	Beeswax; Candelilla wax; Carnauba wax; Carrageenar; Castor oll; Gum Arabic (Acacla gum); Hydrogenated poly-1-decenes; Konjac flour; Microcrystalline wax; Mineral oll, high viscosity; Mineral oll, medium viscosity; Polyethylene glycol; Polyvinyl alcohol; Polyvinylpyrrolldone; Processed Euchema sea weed (PES); Propylene glycol; Pullular; Shellac, bleached; Sucrose esters of fatty acids; Sucrose oligoesters, type I and ty
terramine; Hidroxybenzoates, para; Ioopropyl citrates; Lauric arginate ethyl ester; Lysonyme; Natamycin (Pimaricin); Nisin; Nisrites; Ortho- phenylphenols; Trisodium phosphate; Potassium acetate; Propionic acid; Sodium acetate; Sodium diacetate; Sorbates; Sulfites; Carbon dioxide; Nirogen; Nirous oxide; Raising agent Amnonium carbonate; Amnonium hydrogen carbonate; Glucono delta-lactone; Sodium dihydrogen phosphate; Phosphates; Sodium alumini phosphates; Sodium carbonate; Sodium hydrogen carbonate; Glucono delta-lactone; Sodium dihydrogen phosphate; Phosphates; Sodium alumini phosphates; Sodium carbonate; Carbon difuty acid esters of glycerol; Diacetyltartaric and firty acid esters of glycerol; Ediylene diamine tetra acet Glucono delta-lactone; Isopropyl citrates; Lactic and firty acid esters of glycerol; Phosphoric acid; Sodium dihydrogen phosphate; Trisodium phosphate; Triadium dibrate; Carbon ditrate; Triebyl citrate; Tripodaum citrate; Trisodium dindergen citrate; Sodium gluconate; Stearyl citrate; Tartrates; Triadicum citrate; Triebyl citrate; Tri-potassium citrate;	18	Humectant	
21         Raising agent         Ammonium carbonate; Ammonium hydrogen carbonate; Glucono delta-lactone; Sodium dihydrogen phosphate; Phosphate; Sodium alumini phosphate; Sodium carbonate; Sodium hydrogen carbonate; Sodium sequicarbonate;           22         Sequestrant         Calchum suffate; Citric Acid; Citric and fatty acid esters of glycerol; Diacetyltartaric and fatty acid esters of glycerol; Ethylene diamine tetra acet Glucono delta-lactone; Isodium dibydrogen citrate; Sodium acetate; Sodium dibydrogen citrate; Sodi	19	Preservative	tetramine; Hidroxybenzoates, para; Isopropyl citrates; Lauric arginate ethyl ester; Lysozyme; Natamycin (Pimaricin); Nisin; Nitrites; Ortho-
phosphates; Sodium carbonate; Sodium hydrogen carbonate; Sodium sesquicarbonate; Calcium sulfate; Citric Acid; Citric and fatty acid esters of glycerol; Diacetyltartaric and fatty acid esters of glycerol; Ethylene diamine tetra acet Glucono delta-lactone; Isopropyl citrates; Lactic and fatty acid esters of glycerol; Phosphoric acid; Sodium dihydrogen phosphate; Trisodium phosphate; Potastum dihydrogen citrate; Sodium acetate; Sodium diacetate; Sodium gluconate; Stearyl citrate; Tartrates; Triacicum citrate; Triebyl citrate; Tri-potassium citrate; Trisodium directate;			
Glucono delta-lactone; Isopropyl citrates; Lactic and fatty acid esters of glycerol; Phosphoric acid; Sodium dihydrogen phosphate; Trisodium phosphate; Potassium dihydrogen citrate; Sodium acetate; Sodium diacetate; Sodium dihydrogen citrate; Sodium gluconate; Stearyl citrate; Tartrates; Tricalcium citrate; Triethyl citrate; Tri-potassium citrate; Trisodium citrate;			
	22	Sequestrant	Calcium sulfate; Citric Acid; Citric and fatty acid esters of glycerol; Diacetyltartaric and fatty acid esters of glycerol; Ethylene diamine tetra acetat Ghacono delta-lactone; Isopropyl citrates; Lactic and fatty acid esters of glycerol; Phosphoric acid; Sodium dihydrogen phosphate; Trisodium



Magnesium Carbonate INS No. 504(i) C.A.S Number 546-93-0

F.C.O.L. Martins et al.

### Table 1 (continued)

Food Chemistry 272 (2019) 732-750

	Class	Additives
		Acetylated distarch adipate; Acetylated distarch phosphate; Acetylated oxidized starch; Adid-treated starch; Agar; Alginic add; Alkaline treated starch; Aluminium aumonium sulfate; Ammonium alginate; Beeswax; Bleached starch; Calcium alginate; Calcium chloride; Carob bean gum; Gtric and fatty acid esters of glycerol; Cardian; Cyclodextrin, Beta-; Dextrins, roasted starch; Calcium alginate; Calcium chloride; Carob bean gum; Gtric and fatty acid esters of glycerol; Cardian; Cyclodextrin, Beta-; Dextrins, roasted starch; Diacetyliartaric and fatty acid esters of glycerol; Ethylene diamine tetra acetates; Glycerol ester of wood rosin; Guar gum; Gum Arabic (Acada gum); Hydroxypropyl cellulose; Hydroxypropyl distarch phosphate; Hydroxypropyl methyl cellulose; Hydroxypropyl starch; Karaya gum; Konjac flour; Lactic and fatty acid esters of glycerol; Magnesium chloride; Mannitol; Methyl cellulose; Methyl ethyl cellulose; Microarystalline cellulose (cellulose gel k Mono- and di-glycerides of fatty acids; Monos starch phosphate; Dydrogen citrate; Phosphate; Sodium dihydrogen phosphate; Divoglene glycol alginate; Phosphates; Polydextroses; Polyghycerol esters of fatty acids; Polysorhate; Solywerled; Potassium alginate; Potassium carbonate; Potassium chloride; Potassium dihydrogen citrate; Potassium chloride; Potassium dihydrogen citrate; Potassium carbonate; Potassium alginate; Solitom alginate; Solitom alginate; Sodium alginate; Sodium alginate; Sodium alginate; Sodium alginate; Sodium carbonate; Sodium adsodium; Sodium alginate; Sodium dihydrogen citrate; Sodium alginate; Sodium carbonate; Sodium carbonate; Sodium carbonate; Sodium carbonate; Starchs equal; Sodium alginate; Surose esters of fatty acids; Starch acetate; Starch sodium otenyl succinate; Starchs, enzyme treated; Rearoyl lactylaces; Surose esters is borbitan esters of fatty acids; Starch acetate; Starch sodium carbonymethyl cellulose gum; Sodium dihydrogen citrate; Starcos of fatty acids; Starch acetate; Starch sodium carbonymethyl cellulose gum; Sodium dihyd
24	Sweetener	Triethyl citrate; Tripotassium citrate; Trisodium citrate; Xanthan gum; Acesulfame potassium; Alitame; Aspartame; Aspartame-acesulfame salt; Cyclamates; Mannitol; Neotame; Saccharins; Steviol glycosides; Sucralose
		(Trichlorogal acto sucro se)
25	Thickener	Acetylated distarch adipate; Acetylated distarch phosphate; Acetylated oxidized starch; Acid-treated starch; Agar, Alginic acid; Alkaline treated starch; Armonium alginate; Bleached starch; Caldium alginate; Ginde'illa wax; Carob bean gun; Carrageenan; Curdlan; Cyclodextrin, Beta-; Dextrins, roasted starch; Distarch phosphate; Giycerol; Guar gun; Gun Arabic (Acada gun); Hydroxypropyl cellulose; Hydroxypropyl distarch phosphate; Hydroxypropyl methyl cellulose; Hydroxypropyl starch; Karaya gun; Konjae flour, Mannitol; Methyl cellulose; Hydroxypropyl distarch phosphate; Hydroxypropyl methyl cellulose; Hydroxypropyl starch; Karaya gun; Konjae flour, Mannitol; Methyl cellulose; Methyl cellulose; Microcrystalline cellulose (cellulose gel); Monostarch phosphate; Oxidined starch; Pectins; Phosphated distarch phosphate; Sodium dihydrogen phosphate; Trisodium phosphate; Poosphates; Polydextroses; Polyethylene glycol; Polyvinyl alcohol; Polyvinylpyrrolidone; Potessium alginate; Potasium chloride; Powderd cellulose; Processed Buchema sea weed (PES); Propylene glycol alginate; Pullular; Sodium alginate; Sodium aluminum phosphate; Sodium carboxymethyl cellulose; gun; Sodium lactate; Starch acetate; Starch sodium octenyl succinate; Starches, enzyme treated; Talc; Tara gun; Tragacanth gun; Xanthan gun;

properties. Moreover, some food and food ingredients in powder form can absorb moisture readily when exposed to relative humidity change, and become sticky, agglomerate and form lumps, potentially leading to problems in food processing and storage (Figura & Teixeira, 2007).

Consequently, the food industries use anticaking agents, which are added in the production of dried powdered foods, salt, sugar confections and whey cheese products, among others. The most common anticaking agents are calcium and magnesium carbonates, phosphates and silicates. These are high water-binding agents that prevent caking by selectively binding the water and, notably, do not interfere with the final appearance of foodstuffs (Blekas, 2016).

### 2.1.3. Antifoaming agents

Fermentation processes can often present an undesirable foam appearance because of the presence of surfactants in the fermentation steps. Hence, the addition of antifoaming agents is necessary to produce a barrier that reduces the oxygen transfer rate and, consequently, decreases the foam production. In practice, the antifoaming agent destabilises the liquid film that covers the air bubble, displacing the substances from the surface, and thereby preventing the foam stability. Besides, the antifoaming agent can interact with the surface-active stabilisers, promoting the collapse of the liquid film and destabilising the foam, or by dilution of the antifoaming agent in the mixture (McClure, Lamy, Black, Kavanagh, & Barton, 2017).

The inadequate use of antifoaming agents decreases the shelf life of the foodstuffs so their use should be controlled. The fatty acid esters, polyesters and silicone-based oils/emulsions are the most common antifoaming agents applied to food products and beverages (Msagati, 2012).

### 2.1.4. Antioxidants

Oxidation by molecular oxygen is the main degradation process in foodstuffs and occurs as a consequence of the removal of electrons from a substrate (typically, oxygen-, nitrogen- or sulphur-containing) to an atom of oxygen present in the moisture, which gives rise to free radicals. Free radicals are highly reactive towards other molecules, due to their unpaired electrons, thereby leading to chain reactions. These reactions promote loss of the nutritional value and produce an undesirable flavour and smell. The initial step of the reaction is thermodynamically unfavourable, so the production of the first few radicals necessary to initiate the propagation step requires the presence of a catalyst (e.g., light, metal ions, heat). To avoid or decrease the velocity of these reactions, the food industries add antioxidants, which interact with the free radicals and oxygen, responsible for promoting oxidation reactions in vitamins, natural colours and lipid components (Damodaran & Parkin, 2017).

Some substances naturally found in food (tocopherol and carotene) present antioxidant activity and contribute health benefits to industrialised foodstuffs. All synthetic antioxidants present chemical structures similar to natural phenolic compounds, which participate in the oxidation reactions through resonance-stabilised free radical forms. The main synthetic compounds are butylated hydroxyanisole, butylated hydroxytoluene and tertiary butylhydroquinone (Belitz et al., 2009). However, such synthetic antioxidants are not preferred due to toxicological concerns. Thus, increasing interest is focussed on identifying plant extracts as sources of antioxidants.

The application of antioxidants in foodstuffs increases the shelf life. However, their use must be carefully assessed and monitored, due to toxicity or inadequate concentrations, resulting in the formation of toxic compounds in foods that can be absorbed by the consumer and may cause health issues, such as degenerative diseases and mutations (Shibamoto & Bjeldanes, 2004). Furthermore, the inappropriate use of antioxidants can provoke unpleasant alterations in the flavour and aroma of the foodstuffs. The antioxidant efficiency is increased by the synergism among antioxidants; two or more antioxidants with different mechanisms (e.g., a combination of metal chelators and free radical scavengers), two or more free radical scavengers, whereby one of these substances is regenerated by others (e.g., the ascorbic acid/tocopherols system), protective action of one antioxidant that undergoes oxidation to shield the more effective antioxidant against oxidation (the interaction between carotenoids and tocopherols partly results from this mechanism) (Msagati, 2012). Table 1 lists the main antioxidants used by the food industries.

### 2.1.5. Bulking agents

The volume is an important characteristic of foodstuffs since it contributes to a fundamental sensorial attribute, the texture. In the food industries, bulking agents are used to increase and stabilise the final volume of the feedstock and foodstuffs during the processing and storage. Frequently, the addition of sugars to the bulk contributes

F.C.O.L. Martins et al.

significantly to the final volume. When moisturised with fat, it allows trapping air in its crystals, and when moisturised with flour, competes with gluten for water and dissipates the molecules of this protein. Both actions result in the enhanced lightness of the mass, improving its texture.

However, the need for low-calorie products has promoted the increased use of sweeteners, which do not help to give volume to the mass. Hence, the bulking agents are added to solid and semi-liquid foods, to increase the final products volume, without affecting the taste or contributing to the energetic final value of foodstuffs. Mannitol, methylcellulose, microcrystalline cellulose and polydextrose are some common bulking agents introduced into foods.

### 2.1.6. Carbonation agents

The carbonation of beer, fruit juice, wine and soft drinks improves the tactual perception and provides slight acidity, a tangy taste and effervescence to these beverages. For this, carbon dioxide is added, according to the necessity of the industrial process and specific legislation. Carbonation is usually conducted at high pressure and low temperature to improve carbon dioxide solubility. Furthermore, the retention of substantial quantities of carbon dioxide in solutions at atmospheric pressure is attributed to surface adsorption by colloids and chemical ligations/interactions. The adequate setting of the carbonation parameters is important in the quantity of carbon dioxide liberated in industrial beverages and can be indicative of inferior quality (Damodaran & Parkin, 2017).

### 2.1.7. Carriers

Some food additives can present low solubility or undesirable stability, interfering in its function and consequentially in the final quality and safety of foodstuffs. Compounds that aid in the dissolution, dilution, dispersion or physical modifications of a food additive, without modifying its technological properties are termed carriers, and their use facilitates the handling and application of food additives, such as flavouring and antifoaming agents. Some vegetable and minerals oils are commonly used as carriers in food processing (Msagati, 2012).

### 2.1.8. Clarifying and appearance control agents

Turbidity and colour are important characteristics related to consumer acceptance of beverages, so the beverage industries employ certain additives to control these attributes. These compounds act to slow down the sedimentation of solids, change the viscosity and density, and disperse the flavouring by oil compounds, so they are referred to as appearance control additives (Damodaran & Parkin, 2017).

Clarifying agents are commonly added to improve the appearance of some beverages, such as fruit juice, beer and wine, by removing suspended particles or precipitates and preventing oxidative reactions, which are long-standing issues. Nonetheless, nonselective clarifiers can cause undesirable effects during the manipulation and can accidentally modify the content of the polyphenolic substances. Bentonite and montmorillonite clays are clarifying agents primarily used in wine due to their selectivity to preclude protein precipitation.

Polyamides and polyvinylpyrrolidine remove compounds that produce undesired flavour in beer. Some types of gelatine remove tannins, proanthocyanins and other polyphenols that compromise the quality of beverages (Belitz et al., 2009). Despite intensive use by the food industries, clarifying and appearance control agents are not considered among the chemical classes established by the *Codex Alimentarius* (FAO/WHO, 2016).

### 2.1.9. Colours

The first characteristic of foodstuffs evaluated by consumers is the colour, which is related to the foodstuffs quality and directly influences the perception of flavour and sweetness. Moreover, undesirable colour modifications during the processing and storage of foodstuffs can be affected by many factors, such as the presence or absence of oxygen, metals, light, oxidation reactions, pH and water activity. To overcome this issue, chemical compounds that impact colour, are intensively used by the food industries (Damodaran & Parkin, 2017).

The colours can be natural compounds, termed pigments, derived from the cells of animal and plant tissues. These colours do not cause a residual taste when added in sufficient concentration, and the health benefits of natural pigments, like carotenoids, carotenes, riboflavins, chlorophylls, betalains and other natural colours have been demonstrated (Msagati, 2012).

However, artificial colours are preferred by the food industries due to their stability, ease of handling during the processing of the foodstuff and control over the intensity of the colourant and thereby low cost. Table 1 presents the main colours used as food additives. Ponceau 4R, sunset yellow and amaranth, are sorely used, and in some countries, their use is banned due to the promotion of diseases after accumulation in human organisms, similar to some other synthetic colours (Shibamoto & Bjeldanes, 2004).

### 2.1.10. Colour retention agents

Appearance is the most important parameter evaluated by consumers before deciding whether to purchase the food. As mentioned in Section 2.1.9, the colour of the foodstuffs directly influences the perception of the freshness and food safety. Colour retention agents, like ferrous lactate, magnesium carbonate and magnesium hydroxide, play a crucial role in stabilising, preserving or intensifying the original food colour throughout the processing and storage (Msagati, 2012). Besides, the red appearance of meat products is improved by the addition of nitrates (FAO/WHO, 2017).

### 2.1.11. Emulsifiers

The permanence of the sensorial, physicochemical and rheological properties of the foodstuffs is ensured by the use of emulsifiers, which provide a uniform dispersion between the dispersed phase (droplets) and continuous (bulk) phase, promoting a stable hetero geneous system, such as water and oil mixtures. Emulsifiers encourage stability, increase shelf life, control rancidity reactions, viscosity and texture, and the polymorphism and crystalline structure of fats, solubilise flavours and inhibit phase separation in foodstuffs, improving the acceptance of the industrialised products by consumers (Damodaran & Parkin, 2017).

The main emulsifiers used are the mono- and diacylglycerides and their derivatives, which correspond to around 75% of the emulsifiers worldwide. Many compounds (e.g., tartaric acid, succinic anhydride, ethylene oxide, citric acid) can be reacted with mono- and diglycerides of edible fatty acids to form new emulsifiers with different functions. Mono and diacetyl tartaric acid esters of mono- and diglycerides, for example, are used as dough conditioners in baked products, particularly, white bread, rolls and in flour mixes for convenience food. In chocolate production, emulsifiers are added to avoid defects in the appearance, such as phase separation that can occur (Belitz et al., 2009).

### 2.1.12. Firming agents

The fimmess and texture of processed products are industrially ensured through the use of fimming agents that stabilise the cellular structure of fruits and vegetables. These rheological properties are maintained during the processing, independent of the temperature variation, using firming agents in sufficient concentration and inhibit the formation of a bitter flavour (Damodaran & Parkin, 2017).

Calcium salts, such as chloride, citrate, sulphate, lactate and phosphate, are commonly used to improve the effects of hardening before canning and freezing fruits and vegetables. Pectin and pectic acid remain in the cell wall during the heating of the fruits and vegetables due to the presence of firming agents added during the industrial process. This functionality can be improved by the combination of calcium and aluminium salts. In general, the efficiency of firming agents depends on the medium pH that is controlled by acetic and lactic acid additions (Belitz et al., 2009).

F.C.O.L. Martins et al.

### Magnesium Carbonate INS No. 504(i) C.A.S Number 546-93-0

### Food Chemistry 272 (2019) 732-750

### 2.1.13. Flavour enhancers

Sometimes it is necessary to intensify the flavour of foodstuffs to increase consumer acceptance. Improving the flavour perception at the molecule receptor level consequently promotes the alterations of the functions or neural systems feelings. For this purpose, flavour enhancers are added to foodstuffs during the processing steps (Belitz et al., 2009) to improve the palatability, characterised by sensorial parameters, such as complexity, fullness, body, food flavour, thickness and continuity. The use of flavour enhancers can also contribute to smell, improve the perception of softness, juicy and creaminess (Damodaran & Parkin, 2017).

Monosodium glutamate is the most known flavour enhancer, which promotes the sensory perception of the meat-like aroma notes in frozen, dehydrated or canned fish and meat products. However, in sensitive consumers, monosodium glutamate causes undesirable disorders, such as temporary drowsiness, headache, stomach ache and stiffening of the joints (Msagati, 2012).

The synthetic flavour enhancers, maltol and ethyl maltol, are often present in candy and foodstuffs produced from fruits, due to their ability to promote high softness and enhance sweetness. The nucleotides, such as 5'-inosine monophosphate and 5'-guanosine monophosphate are used as flavour enhancers in soups, sauces, canned meat and tomato juices, attributed to providing an increased viscosity of liquid foods and the sensations of freshness and naturalness (Belitz et al., 2009). Other flavour enhancers are shown in Table 1.

### 2.1.14. Flour treatment and bleaching agents

Chemical compounds are frequently used by the flour industries to accelerate the maturation and ageing of flour, thereby improving the fermentation process and the appearance of the flour products. These substances are classified as flour treatment and bleaching agents, which promote the oxidative degradation of carotenoid pigments, by conversion to free radicals. The manipulation of the flour of pasta is facilitated through enzymatic inhibition and pH control, leading to an improvement in the flour colour and the texture of the flour products (Damodaran & Parkin, 2017).

Some flour treatments agents include ethyl maltol, disodium 5'guanylate, disodium 5'-inosinate, guanylin acid, glutamic acid and others. Bleaching agents, like sulphites and benzoyl peroxides, improve the baking of the flour products without changing the colour of the foodstuffs (Msagati, 2012).

### 2.1.15. Foaming agents

Some foodstuffs present foam in their physical structure to promote the aeration, improving the dispersion of the molecules and favouring the consumers' acceptance by further refining the sensorial characteristics. The food industries employ food additives, classified as foaming agents, in the stabilisation of the foams produced in the manufacturing steps, which are a prerequisite in the quality control of various foodstuffs (Green, Littlejohn, Hooley, & Cox, 2013).

Research has demonstrated that the chemical interactions between foaming agents and the components of the foodstuffs enrich the sensory quality of the products (Green et al., 2013). The interaction between the foam structure and the capacity of the foaming agent in the maintenance of this structure can be considerate in industrial processes. Hydrocolloids (gelatine and ovalbumin) are the most common foaming agents added during the processing of beers, ice creams, bread and emulsions. However, because these compounds originate from animal sources, they are rejected by some consumers, indicating the importance of developing alternatives with suitable quality and food security.

### 2.1.16. Gelling agents

The gelling agents are a class of food additives used to promote gel formation, which is a viscoelastic semisolid that presents elastic solid and viscous liquid characteristics. The use of gelling agents produces a three-dimensional physical structure, improving the homogeneity in the foodstuff. The gelling agents produce a gel with suitable stability, which can be a quality indicator, and act in the processing steps to enrich the viscosity of the final products (Belitz et al., 2009).

Hydrocolloids, often called gums, function as structuring/gelling agents via the involvement of specific inter-chain associations in conformationally ordered junction zones, which form the basis for the three-dimensional network characteristic of a gel. The physical arrangement of these junction zones is dependent on the pH, interest rheology, processing temperature, texture, quantity of gelling agents, interactions between the ingredients and the functional characteristics. The gums act as cloud agents, coating agents/film formers, clarifying agents, crystallisation and syneresis inhibitors, suspension stabilisers, binders, whipping agents, swelling agents, mould release agents, foam stabilisers, flocculating agents, fat mimetics, encapsulating agents, (Damodaran & Parkin, 2017).

The aligns, carboxymethyl-cellulose, carrageenan, pectin, alginate, xanthan and others, shown in Table 1, are the most common gelling agents used by the food industries. The types and the quantity used are defined by the specific legislation, according to each country (Msagati, 2012).

### 2.1.17. Glazing agents

The appearance of some foodstuffs can become more attractive, when they look brighter, such as fruit and vegetable candies. Providing a brighter exterior and protection to the external surface of foodstuffs can be achieved by the addition of glazing agents during the manufacturing process. The protective outer coating provided by some glazing agents, such as the waxes in apple peel, can also increase the shelf life of some fruits and vegetables (FAO/WHO, 2017).

In industrial processes, the most common glazing agents used are beeswax, candelilla wax, camauba wax, castor oil and polyethylene glycol, among others shown in Table 1.

### 2.1.18. Humectants

During the transport and storage, some foodstuffs can lose moisture, decreasing the shelf life and damaging the appearance of the product. In general, the loss of moisture affects the final texture and, consequently, sensorial perception, attributed to the unpleasant dryness or hardening of the food experienced by the consumers. To avoid this problem, humectants, i.e., substances that protect foods from the moisture loss, may be used in the formulation of foods susceptible to dryness. Glycerol, mannitol, polydextrose and propylene glycol are humectants employed in the fabrication of sweets, bread, cake and biscuit fillings, chocolates and other products (Msagati, 2012).

### 2.1.19. Preservatives/antimicrobial agents

The prevention of the spoilage and assurance of the safety of food can be obtained by use of compounds that act as preservatives of foodstuffs, by presenting antimicrobial properties, preventing the degradation by enzymatic and non-enzymatic reactions. Its realisation depends on some conditions, such as the pH and solubility of the food. The use of preservatives/antimicrobial agents increases the shelf life of the foodstuffs, but at high concentrations, these compounds can promote an unpleasant taste, intense odour, change in viscosity and colour retention, and decrease in the solubility (Msagati, 2012).

The food industries employ preservatives/antimicrobial agents, which can be used to inhibit non-enzymatic browning and enzymecatalysed reactions, and the reversible cleavage of proteins (sulphites and sulphur dioxide). In the meat industries, the sodium and potassium salts of nitrite and nitrate are often used to preserve cured meat and sausages. In the production of bread and baked goods, the acetates of sodium, potassium and calcium, and propionic acid were incorporated to prevent the growth of moulds, thereby increasing the shelf life of these foodstuffs. Other compounds used for this purpose are benzoate,

F.C.O.L. Martins et al.

sorbate, epoxides, glycerol esters, and diethyl pyrocarbonate (Belitz et al., 2009).

Some antibiotics are used as food preservations, but their use must be adequately evaluated, as the consumption of food treated with antibiotics may cause sensitisation of the consumer to the antibiotics used and may result in the emergence of antibiotic-resistant microorganisms. In the cheese and yoghurt industries, the inhibition of undesirable bacteria, yeasts and fungi is realised by the use of preservatives, such as benzoates, sorbates, natamycin (an antibiotic) and *Lactobacillus*, which maintain the quality of products and improve the nutritional quality, respectively (Damodaran & Parkin, 2017).

### 2.1.20. Propellants

Some foodstuffs are physically presented as sprays, foams and liquids. The stabilisation of these forms is a huge challenge in the food industries. Pressurised aerosols, called propellants, promote the expansion of the foodstuffs and are in intimate contact with the food, and therefore, are considered as food additives. Propellants are classified according to their physical state (liquids and gaseous compounds), and their use depends on the food physicochemical property's needs (Damodaran & Parkin, 2017).

Gaseous propellants are non-toxic, do not promote undesirable flavour and colour, are non-flammable and present low cost. The most common gaseous propellants are nitrous oxide and carbon dioxide, employed in systems where foams and sprays are desired, due to their water solubility and suitable expansion in closed systems. Carbon dioxide is used in products where the tanginess and tartness are necessary, such as in cheese. Nitrogen is used in ketchup, edible oils and syrups, in which the foaming can be avoided (Belitz et al., 2009).

The main liquid propellants used in vegetable oils and emulsified products are octafluorocyclobutane and chloropentafluoroethane. These compounds present low flammability, are non-toxic in low concentrations and do not interfere with the flavours of the foodstuffs. Other chlorofluorocarbon compounds are prohibited, as they are environmentally toxic, promoting degradation of the ozone layer in the atmosphere (Msagati, 2012).

### 2.1.21. Raising agents

Raising agents or chemical leavening systems are compounds added to foodstuffs to promote the expansion of the dough or batter, improving the texture, softness and flavour. The use of raising agents fosters the release of carbon dioxide and the expansion of pasta, which is dependent on the concentration and temperature of paste, that interfere directly in the characteristic of the foodstuffs based on baking mixes, household, self-rising flours, commercial baking powder and dough products (Damodaran & Parkin, 2017).

The more common raising agents contain bicarbonate salt and carbonate that are soluble in water, promoting complete ionisation of carbonate and release of carbon dioxide. The dough or batter are complex systems, containing proteins and other natural compounds that can participate in the chemical reactions of the raising agents, avoiding the appearance of undesirable flavour in the foodstuffs and assisting in the end pH stabilisation. Other salt acids used as raising agents are potassium acid tartrate, sodium aluminium sulphate, 8-gluconolactone and acid pyrophosphate, which produce gas due to specific enzyme actions (Msagati, 2012).

### 2.1.22. Sequestrates/chelating agents

Sequestrants or chelating agents are chemical compounds used as stabilisers of foodstuffs, through complexation of metals ions that catalyse hydrolytic reactions and degradations process. Metals interfere in foodstuffs, modifying the flavour, smell and colours and, consequently, promote alterations in the final product stability. Some natural compounds present in the feedstocks act as sequestrants or chelating agents, such as chlorophyll that com plexes with magnesium; ascorbic acid that complexes iron to improve its ingestion; some enzymes that complex Food Chemistry 272 (2019) 732-750

copper and zinc; and some proteins that complex iron, among others (Belitz et al., 2009).

In industrial processes, the sequestrant or chelating agents employed are chemical compounds that present the functional groups  $-NR_{2}$ , -S-, -OH, -SH, -O-, C=O, -COOH and  $H_2PO_3^-$ , which have an unshared pair of electrons that can react with metals ions. The complexation reactions depend on the pH of the medium. Polyphosphates and ethylene diamine tetra-acetic (EDTA) salts can be used in canned seafood to prevent the formation of glassy crystals, and in vegetables and fruits to inhibit the discolouration reactions. Some acidulate also act as sequestrants or chelating agents, such as citric acid and phosphoric acid, used in the soft drinks industries (Damodaran & Parkin, 2017). The EDTA salts are the most used sequestrants employed by the food industries, but their use requires rigorous control due to a capacity to complex with metals naturally present in humans. The inadequate ingestion of certain minerals can promote serious diseases (Msagati, 2012).

### 2.1.23. Stabilisers

The food industries frequently use compounds to avoid phase separations, ensuring the homogeneity of foodstuffs. These compounds are classified as stabilisers, and their use is fundamental to ensuring a desirable sensorial attribute, particularly, in the stabilisation of emulsions and suspensions, to improve the texture by inhibiting the formation of crystals and increasing the viscosity, thereby enhancing the appearance of foodstuffs (Damodaran & Parkin, 2017).

Stabilisers are also utilised as thickener agents, gelling agents, suspending agents and glazing agents, as well as to control the fluidity and retention of water in diverse products. The properties of stabilisers are influenced by the pH, temperature, concentration, molecular weight and ionic forces. These foods additives are used in broths, desserts, sweets, preserves, ice creams, pasta, dairy products, processed foods, bakery, soups, biscuits, juices and chocolates. Examples of some common food stabilisers are alginate, carrageenan, casein, carboxymethylcellulose sodium salt, xanthan, guar and locust bean gum (Belitz et al., 2009).

### 2.1.24. Swe eteners

Sweeteners are chemical compounds used to intensify the sweetness and/or the perception of the sweet taste, directly influencing the acceptance of foodstuffs. Artificial or non-nutritive sweeteners are often used as a sugar alternative. These sweeteners are low in calories. Such compounds must demonstrate safety at the levels used in the food and have a low residual taste. Nutritive sweeteners (e.g., fructose, isomalt, sugar alcohols, maltodextrin) are based on different types of carbohydrates and have less energy than sugar, but they are not calorie-free. Sweeteners are chemically divided into sulphonamides, peptides, chlorosaccharides, low-calorie sweeteners and polyols (Damodaran & Parkin, 2017).

The sulphonamide sweeteners present a sulphamic acid group and comprise potassium acesulfame, cyclamates and saccharin. These compounds are up to 700 times sweeter than sucrose but cause a bitter and residual metal taste. Research about the toxicities of the sulphonamides are controversial, but an increased incidence of diseases attributed to the ingestion of these substances has not been proven (Shibamoto & Bjeldanes, 2004).

The peptide sweeteners present suitable sweetness at low concentrations and, consequently, their use promotes insignificant ingestion of calories. These compounds have a sweetness intensity of 200–13,000 times that of sucrose, without residual taste. Despite this, their use can promote alteration in the flavour of foodstuffs. Moreover, for some consumers, the use of these sweeteners can provoke health problems, such as allergies, heart diseases and phenylketonuria (Belitz et al., 2009).

The chlorosaccharide sweeteners present a more intense sweetness potency (600-fold) than sucrose (sugar) and are produced by selective F.C.O.L. Martins et al.

chlorination of the saccharide. These compounds have high crystallinity, no bittemess, and good solubility and stability at various temperatures (Msagati, 2012). The polyols are a chemical class that beyond sweetening, promote control of the texture, crystallisation and viscosity, humidity retention and diminution in the water activity, improving the softness and water rehydration properties of foodstuffs (Damodaran & Parkin, 2017).

### 2.1.25. Thickeners

In choosing foodstuffs, the consumer evaluates the texture and viscosity, which can influence the perception of the food quality either positively or negatively. In some foods, like ice cream, chocolate milk, cream cheese, mayonnaise and confectionery product coverings, high viscosity is desirable. Therefore, to obtain the necessary viscosity, the food industries add thickeners in the food processing steps. These added compounds are water-soluble and hydrophilic, being used to disperse, stabilise or prevent sedimentation of substances in suspensions. Gums, starches, pectins and others (Table 1) are most commonly used for this purpose.

### 3. Analysis of food additives

The use of food additives requires a rigorous food safety policy since some compounds can pose a risk to the consumers' health. Some researchers have shown that the cumulative consumption of food additives can provoke allergies, diabetes, obesity and metabolic disorders (Shibanoto & Bjeldanes, 2004). As a result, each country has specific legislation, encouraging a suitable quality control in industrialised foodstuffs, with the identification and quantification of food additives, used or produced during the industrial process. Illegal food additives, used in some industries to mask the degradation process or inadequate manipulation procedures, also need careful monitored.

Analytical techniques are used to identify and quantify different food additives in feedstocks, independent ingredients, the processed products and end-products, and in all intermediate compounds formed during the manufacturing process. Thus, it is necessary to implement techniques that provide reliability, selectivity, sensitivity, quickness, operational security and are environmentally friendly and, mainly, low cost, to use in quality control and evaluation of food safety (Wrolstad et al., 2005).

Regardless of the instrumental techniques (spectroscopic, chromatographic and electroanalytical) employed, the food additives analysis requires the adequate evaluation of the sampling and pre-treatment steps and the interpretation of the results, which are responsible for success in chemical analysis (Mitra, 2004). The strict sampling procedure is necessary to guarantee the representativeness of the food sample, by reflecting all its constituents and so obtaining reliability in the analytical results. In an ideal sampling procedure, the sample should be identical considering intrinsic properties from the raw materials, independents ingredients, the processed products or end-products analysis (Nollet & Toldrá, 2017).

To ensure the representativeness of the samples and, consequently, the reliability of the analytical results, the sampling protocol is optimised by statistic techniques. The sampling protocol depends on the size of the sample, variability of the sample components, cost of the analysis of each sample and, sometimes, depends on the specific legislation regulating the use and analysis of the food additives, indicating the procedures and minimum amount of the samples necessary in the chemical analysis (Nielsen, 2014).

The presence of fats, oils, lipids, proteins, carbohydrates, polysaccharide, salts, surfactants, pigments, emukions and turbidity can interfere in the analysis of food additives. Hence, pre-treatment of the food samples is conducted before the chemical analysis, to remove as many interfering compounds as possible. The adequate choice of the sample preparation method is based on the nature of the food sample and in the analysis to be performed. Mixing, homogenisation, dilution, centrifugation, distillation, simple solvent extraction, supercritical fluid Food Chemistry 272 (2019) 732-750

extraction, pressurised-fluid extraction, microwave-assisted extraction, Soxhlet extraction and/or derivation, are some procedures effectuated as pre-treatments of food samples. These pre-treatments need to be rapid, simple, inexpensive and environmentally friendly (Wrolstad et al., 2005).

The use of microwave-assisted extraction as a pre-treatment method in high-performance liquid chromatography (HPLC) and near-infrared (NIR) analysis have been demonstrated enhanced recovery of food additives, limiting extraction time and solvent waste (Nescatelli et al., 2017). The employment of magnetic molecularly imprinted polymers for food additive analysis promote a less time-consuming pre-concentration procedure comparing to classical methods, with fast adsorption kinetics and selective adsorption capacity (Xu, Niu, Chen, Zhao, & Chen, 2017). Ultrasound-assisted extraction has been shown as a suitable pre-treatment method in the food additives analysis, due to the enhancement of the analytical responses attributed to cavitation and thermal effects of ultrasonication.

The analytical data in food analysis can be validated using statistical methods, ensuring reliability and analytical quality and adequacy to specify legislation. The linearity, accuracy, precision, sensitivity, range concentration, limit of detection, limit of quantitation and robustness are analytical parameters evaluated to demonstrate the analytical method employed is capable of identifying and quantifying the food additive, with reliability in complex samples and over a suitable range of concentrations (Wrolstad et al., 2005).

There are many analytical techniques available for the analysis of the food additives. The ultimate choice depends on the nature of the samples (solid, liquid or gas), expected level of the additive, the analyst's experience, the equipment and reagents available, the time of analysis, the number of samples and, mainly, the levels of interfering substances present in the samples.

Figs. 2–4 show the research realised during the last 10 years, to indicate the applicability of the spectroscopic, chromatographic and electroanalytical techniques, respectively, for the analysis of the 25 functional classes of food additives. Most of the published papers are related to the analysis of food additives that promote toxicities to the consumer and/or cause undesirable flavour in the foodstuffs, which are acidity regulators, colours, antioxidants and preservatives.

Each technique presented has a set of characteristics, allowing to identify and quantify the additive of interest, with advantages and disadvantages typical of the methodology used. The main analytical methods used in the analysis of the food additives in foodstuffs are classified in spectroscopic (Section 3.1), chromatographic (Section 3.2) and electroanalytical techniques (Section 3.3).

### 3.1. Spectroscopy techniques

The spectroscopy techniques are based on the interaction of electromagnetic radiation with the matter. The energy from heat, electric discharge or light promote the momentary excitation of the electrons to a state of greater energy (excited state), and when the electrons return to the initial energy status (fundamental states), energy is released, previously absorbed, in the light form. If the light intensity measured is higher than the added light on the sample occurs higher light emission (emission spectroscopy) and if the light intensity measured is lower than the added light on the sample occurs absorption and the measured intensity of light is lower (absorption spectroscopy) (Skoog, West, Holler, & Crouch, 2014).

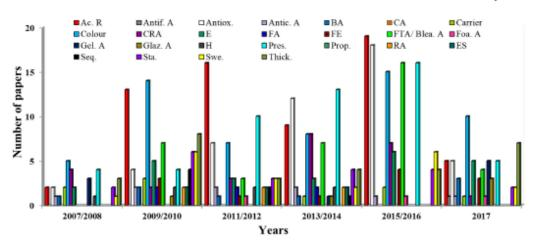
Chemical structures of food additives present functional groups, allowing the absorption and/or emission of electromagnetic radiation at a known wavelength, which can be employed to quantify food additives in feedstocks and foodstuffs. The main methods employed by the food industries are ultraviolet/visible radiation (UV/Vis) spectroscopy and infrared spectroscopy (IR), which are used in determining the chemical composition, textural parameters and quality-related parameters (Wrolstad et al., 2005).



F.C.O.I. Martins et al.

Magnesium Carbonate INS No. 504(i) C.A.S Number 546-93-0

Food Chemistry 272 (2019) 732-750



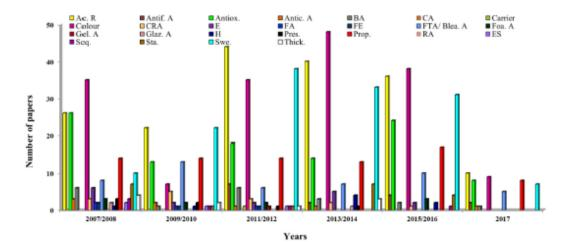
Ac. R = Acidity Regulator, Antic. A = Anticaking Agent; Antif. A = Antifoaming Agent; Antiox. = Antioxidant; BA = Bulking Agent; CA = Carbonating Agent; CRA = Colour Retention Agent; E = Emulsifier; ES = Emulsifying Salt; FA = Firming Agent; FE = Flavour enhancer; Foa. A = Foaming Agent; Gel. A = Gelling Agent; Gla. A = Glazing Agent; H = Humectant; Pres. = Preservative; Prop. =Propellant; Seq. = Sequestrant; Swe. = Sweetener; Thick. = Thichener;

Fig. 2. Researches related to the analytical determinations of food additives in foodstuffs using spectroscopic methods, from 2007 to 2017 years.

The UV/Vis technique (from 190 to 800 nm wavelength) measures the fraction of radiation transmitted through the sample. Its instrumentation requires a source of electromagnetic radiation, a means of selecting the wavelength at which the transmittance is measured and a detector for measuring the transmittance. The transmittance is related to the absorbance and the concentration of the absorbing species, by Beer's law (Christian, Dasgupta, & Schug, 2014).

Use of UV/Vis in quality control is adequate in the determination of different food additives, attributed to its efficiency, low cost, non-destructive and environmentally friendly approach, and operational simplicity, and is considered suitable for online measurement. However, in foodstuffs analysis, the composition of the samples promotes an undesirable selectivity, due to the presence of other chemical compounds that absorb electromagnetic radiation. To overcome this issue, it is necessary to first treat the sample, for further analytical efficiency and selectivity (Skoog et al., 2014). The use of artificial neural network methods is used to model multicomponent absorbance data and improve the selectivity of food analysis by UV/Vis techniques (Esteki, Shahsavari, & Simal-Gandara, 2018; Santos & Schug, 2017).

In IR spectroscopy, the absorption of light by chemical compounds



Ac. R = Acidity Regulator, Antic. A = Anticaking Agent; Antif. A = Antifoaming Agent; Antiox. = Antioxidant; BA = Bulking Agent; CA = Carbonating Agent; CRA = Colour Retention Agent; E = Emulsifier; ES = Emulsifying Salt; FA = Firming Agent; FE = Flavour enhancer; Foa. A = Foaming Agent; Gel. A = Gelling Agent; Gla. A = Glazing Agent; H = Humectant; Pres. = Preservative; Prop. =Propellant; Seq. = Sequestrant; Swe. = Sweetener; Thick. = Thichener;

Fig. 3. Researches related to the analytical determinations of food additives in foodstuffs using chromatographic methods, from 2007 to 2017 years.

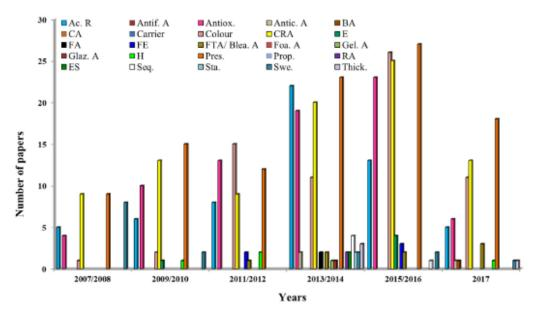
740

# CHICORÉE LEROUX

Magnesium Carbonate INS No. 504(i) C.A.S Number 546-93-0

F.C.O.L. Martins et al.

Food Chemistry 272 (2019) 732-750



Ac. R = Acidity Regulator, Antic. A = Anticaking Agent; Antif. A = Antifoaming Agent; Antiox. = Antioxidant; BA = Bulking Agent; CA = Carbonating Agent; CRA = Colour Retention Agent; E = Emulsifier; ES = Emulsifying Salt; FA = Firming Agent; FE = Flavour enhancer; Foa. A = Foaming Agent; Gel. A = Gelling Agent; Gla. A = Glazing Agent; H = Humectant; Pres. = Preservative; Prop. =Propellant; Seq. = Sequestrant; Swe. = Sweetener; Thick. = Thichener;

Fig. 4. Researches related to the analytical determinations of food additives in foodstuffs using electroanalytical methods, from 2007 to 2017 years.

promotes a change in vibrational energy levels, resulting in the absorption of IR radiation by different functional groups, at different frequencies of radiation. The absorption of radiation in the near-IR, from 0.8 to  $2.5 \,\mu$ m wavelength, is useful for qualitative analysis, such as identifying specific functional groups present in substances while mid-IR, from 2.5 to 15  $\mu$ m wavelength, is used in quantitative analysis. IR spectroscopy techniques are widely used to identify functional groups in solid, liquids and gaseous samples.

NIR uses a radiation source that provides intense radiation in the  $0.8-1.75\,\mu m$  range and a detector roughly 100 times more sensitive than other IR detectors. Hence, this technique is used most extensively for quantitative applications, either using transmission or diffuse reflection measurements that can be taken directly from solid foodstuffs. For this reason, NIR finds use in the analysis of feedstocks and final products, such as biscuits, muesli bars, ready-to-eat breakfast products, processed meat products, butter and margarine.

The NIR instrumentation uses multivariate statistical techniques and calibration steps to measure the quantities of various food additives in a variety of foodstuffs, based on the amount of IR radiation absorbed at specific wavelengths. Besides, the method performs rapid quantitative analysis, does not require hazardous reagents and no chemical waste is generated. However, the high initial cost of the instrumentation and the necessity of the specific calibrations for each product measured are the disadvantages of NIR spectroscopy in the food industries.

In Fourier transform infrared (FTIR) spectroscopy the instrumentation uses an interferometer. The radiation is not dispersed, but rather all wavelengths arrive at the detector simultaneously. The results are converted to give a typical IR spectrum of the absorbance vs frequency of the radiation, using the Fourier transformations as the mathematical procedure to improve the quality and interpretation of the analytical results, facilitating the use of IR in food quality control. This technique provides a rapid and accurate data acquisition and is a non-destructive procedure. It also allows data analysis by a variety of software algorithms that have dramatically increased its practical use in the food industries (Babushkin, Spiridonov, & Kozhukhar, 2016). In addition, FTIR spectroscopy permits determining the concentration of each food constituent from the absorbance values at a selected wavelength, improving the selectivity in the food analysis. However, like NIR spectroscopy, the high initial cost of the instrumentation is the main drawback of FTIR in the food industries (Amir et al., 2013; Van de Voort, 1992).

Raman spectroscopy is a technique based on the scattering of light, where the frequency of a small fraction of scattered radiation is different from the frequency of monochromatic incident radiation in the sample. The Raman spectra are formed from the inelastic collision between incident monochromatic radiation and molecules of the sample and can be used for qualitative and quantitative purposes. The lasers used in Raman spectroscopy emit radiation in the near-IR wavelength, and the intensity of the scattered light is measured at different frequencies from the incident light. Raman spectroscopy is applicable to liquids and solid foodstuffs. The Raman analysis is quick and cheap, due to a simple preparation of the samples; however, the weak Raman scattering promotes a low analytical sensitivity (Bumbrah & Sharma, 2016; Nielsen, 2014).

Fluorescence spectroscopy is a technique based on the emission of the electromagnetic radiation by chemical compounds when a molecule in the lowest vibrational energy level of an excited electronic state retums to a lower energy electronic state, by emitting a photon after the absorption of the light of a specific wavelength (Sádecká & Tóthová, 2007). The fluorescence spectra are formed by respective wavelengths for excitation and emission and will depend on the chemical structure of the target compound. Only chemical compounds that present rings and rigid chemical structures will emit electromagnetic radiation with

F.C.O.L. Martins et al.

considerable intensity because these structures do not allow the release of the energy absorbed by paths other than the emission of light (Christian et al., 2014).

Fluorescence instrumentation is like UV/Vis spectroscopy, but the analytical results are 1–3 orders of magnitude more sensitive than UV/Vis. However, fluorescence is only used for rigid chemical structures analysis, and few compounds in food present these structures, decreasing the applicability of this technique in the food industries (Albani, 2012). The high selectivity of fluorescence is used as an accurate tool to monitor the molecular changes that occur during food handling, processing or storing of foodstuffs containing sweeteners, colours and emulsifiers (Christian et al., 2014).

Table 2 provides recent research that developed and applied analytical procedures using spectroscopy techniques in the analysis of various classes of food additives in a range of feedstocks and/or foodstuffs.

### 3.2. Chromatographic techniques

Chromatographic techniques are a set of analytical techniques employed to separate, identify and quantify inorganic and organic compounds, based on the partitioning or distribution of a sample between a mobile and a stationary phase. The separation occurs due to a series of equilibriums between the species of interest and the mobile (gas, or liquid or supercritical fluid) and stationary phase (solid or liquid adsorbed onto a solid support).

Chromatographic techniques are classified according to the physicochemical principles involved in the separation. In adsorption chromatography, the stationary phase is a solid on which the sample components are adsorbed, whereas, in partition chromatography, the stationary phase is a liquid supported on a solid. Ion exchange chromatography employs an ion exchange support as the stationary phase. Exclusion chromatography separates the solvated molecules by their ability to penetrate porous pockets and passages in the stationary phase, associated with their size. These separation mechanisms operate in the two principal types of chromatography used in food additive analysis, gas chromatography (GC) and liquid chromatography (LC) (Jonsson, 1987).

GC is a versatile technique that separates and identifies complex mixtures of volatile compounds and thermally stable organic compounds, using an inert gas as the mobile phase and either an immobilised liquid or a solid packed in a closed tube, as the stationary phase (Nielsen, 2014). The GC instrumentation consists of an inert gas supply, pressure and flow control regulators, injection port of the samples, column, detector, and a data recording and processing system.

Preliminarily, the sample is converted to the vapour state and injected into a column with a controlled temperature gradient to separate the molecules according to several properties, including boiling point, molecular size and polarity. The sample emerges from the column at a constant flow rate and arrives at the detector where the specific response is dependent upon the analyte.

A wide variety of detectors, such as thermal conductivity, flame ionisation, electron capture, flame photometric, photoionisation, electrolytic conductivity and mass spectrometry (MS) are commercially available. The appropriate choice will depend on the nature of the sample to be analysed, and their use can provide either sensitivity or selectivity in the analysis. The detector signal or chromatographic peaks are acquired and displayed by a data system as a function of time. The area under the peak is proportional to the concentration, and so the amount of substance can be quantitatively determined by the construction of a calibration curve prepared in the same manner (Wrolstad et al., 2005). Recently, a vacuum UV spectrophotometer was developed to use as a GC detector, which measures the absorption of gas-phase chemical species in the range of 120–240 nm, where all chemical compounds present unique absorption spectra, permitting a facile deconvolution of co-eluting food additives (Santos & Schug, 2017). Food Chemistry 272 (2019) 732-750

The use of GC requires that the sample be volatile and stable at the operational temperatures, typically from 50 to 300 °C. Derivatisations steps to convert compounds to volatile or thermally stable compounds can be realised, but derivatisation is not always possible and/or efficient. Besides, GC analysis of food additive from foodstuffs necessitates rigorous preparation steps, which generally involve preparative chromatography, such as solid-phase extraction or liquid-liquid extraction, headspace analysis and distillation. GC instrumentation has an excessive cost in initial acquisition, maintenance and in the utilisation of the equipment. Furthermore, the analyst must have high expertise and technical knowledge of the technique, restricting its use in quality control to small industries.

Despite the advantages of GC, approximately 80% of known compounds are not sufficiently volatile or stable to be separated by GC. Instead, the use of LC, especially HPLC, is highly adequate, where the mobile phase is a liquid, and the stationary phase is a solid, which can be adequately chosen to improve the separation and identification of different chemical classes of organic and inorganic compounds, according to the polarity of the target compounds.

The LC analyses are based on the adequate choice of a mobile phase, composed by organic solvents and/or buffer solutions, which promote a suitable separation of the target compounds based on their differential affinity between a solid stationary phase and a liquid mobile phase. Classical LC operates at near atmospheric pressure by utilising a peristaltic pump or gravity flow to maintain a constant flow of the mobile phase liquid. HPLC originated from classic LC through the use of pumps and specific detectors that promote improvements in the separation, identification and quantification of organic compounds (Wrolstad et al., 2005).

The basic HPLC instrumentation is composed of a pump, injector, column, detector and data system. The mobile phase, called the eluent, use highly pure organic solvents and buffer solutions, which are pumped at a constant flux through the column, promoting the separation of the components by differences in the affinities between the mobile and stationary phase. The pumps allow the isocratic elution arrangements (constant proportion of solvents during the separation) or gradient elution (variation in the ration organic solvents and buffer solutions during the separation) (Christian et al., 2014).

Pumping systems capable of running a gradient containing up to four components are largely employed in quality control laboratories. The injectors are used to place the sample in the flowing mobile phase, for introduction onto the column. The most common are valve-type injectors and autosamplers, which are employed to inject large numbers of samples, such as in food control analysis.

The type of column employed defines the type of chromatography. Normal phase chromatography utilises a polar stationary phase and relatively non-polar-to-intermediate polarity solvents (hexane and tetrahydrofuran) as the mobile phase. Reverse phase chromatography uses polar organic solvents, such as acetonitrile and methanol joint buffer solvents. Ion exchange chromatography uses ion exchange resins that are composed of particles carrying fixed positive or negative charges. In anion exchange, the stationary phase contains many positively-charged groups (typically quaternary ammonium ions). Negatively-charged species are attracted to the resin and travel more slowly than the column than positively-charged species. Similarly, positively-charged species are attracted to cation exchange resin's negatively-charged groups (sulfonate groups are often the side-chains in cation exchange resins). Ion chromatography uses microparticulate ion exchangers, and the identification and quantification are achieved by conductometric detection. In size exclusion chromatography, the molecules are separated based on their size (Christian et al., 2014).

The HPLC columns are composed by high-purity silica particles with diameters less than  $2 \mu m$ , to create high back pressure and present minor loss of efficiency at high flow rates, permitting rapid separations. The silanol groups present in silica particles provide polar interaction sites, and these groups can be functionalised, modifying the polarity of



F.C.O.L. Martins et al.

Magnesium Carbonate INS No. 504(i) C.A.S Number 546-93-0

Food Chemistry 272 (2019) 732-750

Spectroscopy					
Classes	Pood additives	Detector	Samples	LD C	Ref.
Plavour enhancer	Makol	FAAS	Tomato soup, dark chocolate, plain biscuits, fruit catée, podding milk wafers, lemon and grape apple juice, stawherry, chocolate and bunana milk. énuit voorat and milk powder	1.24 µg L <sup>-1</sup>	(Altunay, Gürkan, & Orhan, 2017)
Flour treatment agent Acidity regulator and colour retention agent	Acod is arb constrail de Mugnesi um hydroxide	NIR AAS	Floar Almond gum and water	3.2 mg kg <sup>-1</sup> 0.05 µg L <sup>-1</sup>	(Che et al., 2017) (Shokrollahi, Hemmatidoust, & Zarghampour, 2016)
Colours Flavour enhancer	Gurotenoids Giutannic acid	Raman and UV/Vis IR	Careals Careals	NN NN	(Lawaetz et al., 2016) (X. Zhang, Lu, Liao, & Zhang, 2017)
Sweetener	Aceal fame potassium	NMR	Chewing gum, red bean pase, candy, jelly, biscut, ice cream, jam, salad dressing, vegetable pickled in soy bean sauce, sherbet, soft drink and beverase containing Landbodhur	0.13 g kg <sup>-1</sup>	eon // (Ohwiki, Sato, Abe, Sugimon, & Akiyama, 2015)
Colours Glazing agent	Curcumin Mineral oil	PLU PTIR	Supplements and spices OI	0.1 mg L <sup>-1</sup> NR	(Petrova et al., 2016) (Polansky, Prost, Vik, Morecone & Piloses 2017)
Sweetener Colours Colour	Aspartame, cydamate, stocharin Allura red Procean 4R	F1DR and Raman F1.U F1.U	Tabletop sweeteners Candles and beverages Beverages	NR 0.002µg ml. <sup>-1</sup> 15 µg ml. <sup>-1</sup>	(Duarte et al., 2017) (Bakheet & Zhu, 2017) (J. Zhang et al., 2017)
Colour	Flast Green Surnet yellow	PLU PLU	Soft drinks	79.6 mmol 1 <sup>-1</sup>	Agyari, 2017) (Yuan et al., 2016)
Colour	Autorita's a	Raman	aanse Ol Marwater emu klons	0.1-0.3 g kg <sup>-1</sup>	(H. Wang G. a., 2017) (Wan Mohamad, Buckow, Augustin, & McNaughton, 2017)
Acklity regulator and arritotiduar Colour Bleaching agent and flour treatment agent Emulather, gelling agent, and fouring agent, bulking agent, forming agent, bulking agent,	Ascorb ic acid Carcumun Benzoyi peroxide Alginates and carragemane	PLU UV/Vis FIIR NMR	Hawthorn and Jujube Ginger powder, curry powder and ginger Wheat flour Seaweede	39 rano11. <sup>-1</sup> 11.31 µg ml. <sup>-1</sup> NR NR	CMa, et al., 2017) (Lin et al., 2016) (XX Guo et al., 2016) (Youssouf et al., 2017)
Emulsifier, stabilizer and thickener	Gaar gum	Raman	Arabic, gellan, karaya, tamarind, xanthan, locust bean, rosin and ghatd gume	MR	(Srivastava, Wolfgang, & Rodriguez, 2016)
Preservative and colour retention agent	Nitrites	ť	Seawater	0.45 nM	(Foreman, Segura-Noguera, & Karl. 2016)
Sweetener Preservative and colour retention agent	Sodium saocharin Nitrite	Raman UV/Vis	Soft drinks Food	0.3 mg L <sup>-1</sup> 3µgL <sup>-1</sup>	(Han et al., 2017) (Noor, Tan, Heng, Chong, & Thin Adio, 2016)
Thickener, bulking agent, emulsifier, gelling agent and stabilizer	Sodium alginate	FLU, NMR and IR	Seaweed	NR	(Fertah & Belfkira, 2014)
Preservative and colour retention agent Stabilizer, carrier, emultifier and thickener	Nitrite Dextrin	UV/Vis FTIR and NR	Vegetables, fruits, grains, legumes, dairy products, meats Salvia mittiorritata	0.10 mg/1 00 g <sup>-1</sup> NR	(Bahadoran et al., 2016) (T. Guo et al., 2016)
caroaneers Classes	Pood additives	Column/detector	Sampi es	6	Ref.
Preservative and colour retention agent	Marke	GCMS	Raw lettuce, spinach, carrot, kale, arugula and endive	0.2 µgg <sup>-1</sup>	(Omparella, Onor, & Pagliano, 2017) (continued on next page)



Magnesium Carbonate INS No. 504(i) C.A.S Number 546-93-0

F.C.O.L. Ma	rtins e	I	g, & Liang,	6	Luckett,	v. Velloosita- lo vsita,	Inst	anals, &		(8)	Blazewtez, 14)	yf, Geuns,		aL, 2017)	2002	ey, & Pegg.	lez, Tsao, &	kschlari, &	n, Zheng, &	lim, 2016)					(continued on next page) (continued on next page)
	Ref	(Biedermann, Munoz, & Grob,	2017) (Chiang, Liang, Wang, & Liang, 2017)	(Tang & Duan, 2017) (Le et al., 2017)	(Flakelar, Prender, Luckett,	THOWTH, & LOCAL, 2011/J (Petanovska-Illevska, Velkoska, Markovska, & Jankulovska, 2017/	(App., Ding Zor, & Alou Discours 2016)	(Salas, Borrull, Fontanals, & Marcé. 2015)	(l. Liu et al., 2015)	(Soo Lim et al., 2018)	(Grembecka, Baran, Blazewtez, Pilalek, & Snefer, 2014)	(Bartholomees, Struyf, Lauwers, Ceunen, & Geuns, 2014)	10107	(Zamani Mazdeh et al., 2017) (Abamaten et al., 2017)	(Meetrola & Schmidt: 2017)	(Doons, Clark, Lapdey, & Pegg. 2017)	(Padhi, Liu, Hernardez, Tsao, & Ramdath. 2017)	(Martin, Oberson, Meschlarl, Munarl, 2016)	(Theng, Zhang, Quan, Zheng, &	XI, 2016) (Lee, Song, Sim, & Kim, 2016)	(L. Wang, Li. & Zhang, 2015)		(Gtcho, Campillo, Viñas, & Hernándes-Cirdoba, 2016)	(Kua, Gan, Morris, & Ng. 2016) (Matoos, Vera, Dies-pascual, Dare & Ardede 2017)	(Pang
	Ð	R	52.1 µg ml 1	0.07 ng ml. <sup>-1</sup> 0.7-5.0 mg l. <sup>-1</sup>	-2.00 µg ml. <sup>-1</sup>	0.003-0.004mg L <sup>-1</sup>	0.10-0.19µgmL <sup>-1</sup>	0.002-0.7 µg L <sup>-1</sup>	NR	0.02 mg kg <sup>-1</sup>	0.08-2.7 µgmL <sup>-1</sup>	0.05 nm ol		0.326mg Kg <sup>-1</sup> MR	5make-1	22 buol	NR	2-20 µg kg <sup>- 1</sup>	NR	0.7 mg kg <sup>-1</sup>	0.23-0.33 mz z <sup>-1</sup>		0.08-0.10 ng g <sup>4</sup>	100.28-175.24 µg L <sup>-1</sup> 0.14-0.12 mg L <sup>-1</sup>	0.0006-0.0012 mg kg <sup>-1</sup>
	Samples	Ň	Fermented rice	Grape wine Jelly, beverage, tea, juice, coffee, wine, vinegar	Canola oil, paim fruit, surflower and olive oils	Beverages	Energy drink, pomegranate juice and mandarin	Naturals water	Corri fructus	Reworked sait, burnt molten sait, refined sait, processed sait, solar sait and other sait	Drinks, diet supplements and tabletop sweeteners	Strawberry Jam, Jow-fat milk, soft drink, yogurt and mixture of steviol glycosides		Cheeses and yogurts Arefore licenses	Represente col affin e	Grain	Pea, lendl, bean and chickpea	Sugar and gummy confectionary, ice-tream, and theoolate sweets	Grapefruit pulps	Infant formula, breakfast cereal, milk and	mu httvitamin Pish and shrimo muscles		oil	Palm off Poodsmiff	01
	Detector	HPLO-OC-FID	HPLG-UV/VIs	GCMS HPLOUV/Vis	HPLOMS and HPLODAD	HPLG-UV/Vis	HPLGUV/VIs	HPLOMS	HPLOMS	HPLCUV/VIs	HPLG CAD-UV/VIs	HPLOPHU		HPLGUV/VIS HPLGUV/VIS	1.0.0CHD	SWSEOIdH	HPLOUV/VIs and FLU	TOMS	HPLC and GC-MS	TOMS	CE-UV Vis		GC-MS	HPLCUV/VIs HPLCUV/VIs	GCMS
	Food additives	Mineral oil	Mumitol	Lactic acid, fumaric acid and malic acid Aspartame, cyclamate, saecharine, acesultiane,	aceae aca ana proposie aca, Tocopherols, carotenoide	Bergoate	Potassium sorbate, sodium berzoate,	Acceltante, saccharine, dyclamate, suzal ose, assarbune	o-and lase	Ferro cyanides	Aspartame, socharin, citric acid and benzoate	Steviol glycosid or		Benzoate Ciefe add and malle acid	Mineral of la	Pho sphate	Carotenoid and tocopherol	Tartrætie, Sunset Yellow, Azorubine, Amaranti, Penceau 4R, Erythosine, Allura Red, Indig Carmine, Brilliart Blue, Fast Coore, Builtone Blue, Fast	Maile add, carotenoids and Citric add	Riboflavin	Phosnhate		BHA, BHT and TBHQ	Tocopherol PG and BHA	斑tA 빠히 斑HT
Table 2 (continued) Spectroscopy	Classes	Glazing agent	And caking agent, humectant, bulking agent, stabilizer, sweetener and	a weetener Acidity regulator Flavour enhance, sweetener, acidity	regulator, preservative Antioxidant and colours	Preservadve	Preservative and colour	Sweetener	Flour treatment	Anticaking agent	Sweetener, acidity regulator and preservative	Sweetener		Preservative Actility reseriator	And framine scent	Actility regulator, anticalcing agent, cantalitying sail, firming agent, flour treatment agent, binneartant, railing ascent, stabilitier and the kenne	Colour, ant oxidant and	Colours	Acidity regulator and colour	Colour	Acidi ty regulator, an ticaking agent.	emulsifying sait, firming agent, flour treatment agent, humercant, raising agent, saibilizer and thickener	An ti oxidant	An 6 oxidant An 6 oxidant	And oxidant



F.C.O.L. Martins et al.

Table 2 (continued)

Magnesium Carbonate INS No. 504(i) C.A.S Number 546-93-0

Food Chemistry 272 (2019) 732-750

Spectroscopy					
Classes	Pood additives	Detector	Samples	B	Ref.
An ticaking agent, humectant, building agent, stabilizer, sweetener and	Muranitol	HPLGUV/VIs	Solid-state fermented rice	15.6 g mL-1	(Chiang et al., 2017)
s weeksner Sweeksner Glazing agent	Suzral coe Mineral oil	HPLG B_SD LG GC-UV/Vis	Commercial sucratione Dry pasta, bread, blacuit and plum-cake	0.8-2.0 µg mL <sup>-1</sup> 0.03 mg kg <sup>-1</sup>	(Yan et al., 2016) (Moret, Scolaro, Barp, Purcaro, & Cone. 2016)
Electroanalytical					for your factory on
Classes	Food additives	Working electrode	Sampi es	q	Ref.
Acidity regulator, an food dant preservative and colour retention access	Ascorbic add/nitrite	GCE/CNO-oAP or thionine	Orange juice	0.34-0.82 µM	(Bartolome & Pragoso, 2017)
Preservative and colour retention agent	Nkrite	GCEPd/PeyO4/polyDOPA/	Water and sausage extract	0.5 µM	(Zhao, Xia, Liu, Huang, & Ye,
And calding agent, humectant, building agent, stabilizer, sweetener and	Maraticol	Auth/ROOGE	Sugarcane vinasse	$7.7 imes10^{-13}\mathrm{molL^{-1}}$	(Belnomini, da Silva, Sedenho, & Stradiotto, 2017)
s reconnent Flour treatment agent, preservative, bleaching agent and antionidant	Suffite	Screen-printed carbon	Wine	0.4 mg L <sup>-1</sup>	(Rumos, Gonçalves, Vyskočíl, & Rodrisues: 2016)
Acidity regulator	Malic add	Screen-printed carbon	Wine	Mi (81	(Molinero-Abud, Alonso- Lomillo, Domingues-Renedo, &
Preservadve	Sulphur dioxide	Screen-printed gold nanoparticles mixed with	Wine	NR	Arcos-Martinez, 2015) (Schneider, Türke, Pischer, & Kilmartin, 2014)
Colour and preservative and colour retention assort	Amaranth and nitrite	CPE- CuO/ SWCNTs	Orange juice, apple juice and sausage	0.0001-0.5 µM	(Bijad, Karimi-Maleh, Farsi, & Stabidi. 2017)
Flavor enhancer	L-Glutamate	OCEMG	NR.	4.4 10 <sup>-5</sup> M	(Dorozhio, Korotkova, Statueva, & Mosolkov, 2015)
Flavour enhancer	Mon coodi um glu tamate	MB-Screen-printed arbon	Unsplied beef	ЗµМ	(Hughes, Pemberton, Fielden, & Harr 2015)
Acidity regulator, an teaking agent, emulsi fying salt, firming agent, flour treatment agent, humerant, raising	Pho spirate	Screen-printed	Water	4µM	(Grith, Talarico, Palleschi, Moscone, & Arduini, 2016)
agen, statutor and micken or Acidity regulator, andcaking agent, emulsifying sait, firming agent, flour treatment agent, humectant, raising assocs earbither and sciences	Phosphate	Au decrode	Semaater	0.05 mmol 1. <sup>-1</sup>	(Burus, Romanyala, Selebig, & Gargon, 2016)
Antioxidant	VHH pur OHHI.	GCEMIP/MWCNT	Oil and margarine, mayonnaise	0.85-0.50 mmol L <sup>-1</sup>	(Moretti, Oliveira, Scheel, Paffa ottois, A. Tashar, 2016)
Colour Colour	Surget yellow Ponceau 4R	GCE/ GO and MGO e-MnO2 microspheres/CS/GCE	Mirinda drink and minute maid Soft drink	2.0x10 <sup>-9</sup> mol 1. <sup>-1</sup> 0.1 nmoldm <sup>-3</sup>	(Li et al., 2016) (Huang, Zeng, & Wang, 2016)
coour Colour Sweetener	Surget yello w and turtrazine Surget yello w and turtrazine Aspartame	Au-Po-MGO/GCE GCE/AuNRs and ERGO GCE/ZnONPs	Juce and rengrant Orange juice, orange soda and jelly Refrigerant and sugar	24-86 nM 368 µM	(Jin Wang et al., 2016) (Deng, Li, Li, & Huang, 2016) (Balgobind, Kanchi, Sharma, Floarty, & Sabela, 2016)
Colour An tí ordánit Colour	Allura red HHA and PG Indigo carmine	G CE-PDDA-Gr-M Au-Pt nanotubes CPE/MBE	Strawberry juice Oil, potato chips and cooldes Camby conted chocolate, jelly powder and food	8.0 nm ol 1. <sup>-1</sup> 0.046-0.024mg 1. <sup>-1</sup> 0.36 µm ol 1. <sup>4</sup>	(L. Yu, Shi, Yue, & Qu, 2016) (Wu et al., 2016) (Arvand, Saberi, Ardaki, &
Colour Acidity regulator and antioxidant	Tartræine, sunset yellow and carmolsine Ascorbic acid	GCE-MWCMTs Gold	co acting Soft drinks Orange Juice	0.11-0.12 µM 30 µM	Monantenaci, 2017) (Sierra-Rosales et al., 2017) (Kuss & Compton, 2017)
					(continued on next page)

# CHICORÉE LEROUX

F.C.O.L. Martins et al.

Classes	Pood additives	Detector	Samp les	9	Ref.
Preservative and colour retention agent	Mitri ee	Pd/PeyO4/polyDOPA/RGO modified on GCE	Water and sausage extract	Mt 2.0	(Zhao et al., 2017)
Flour treatment agent, preservative, bleaching agent and antioxidant	Sulfite	GCE-AuNPs	Wine	0.045 µmol 1. <sup>-1</sup>	(Yu, Feng, Chen, Wang, & Jin, 2017)
A cidity regulator	D- and L-lactate	Bloemsor array chip with platinum	Inoculum sludge	0.7-0.9µmol L <sup>-1</sup>	(Pilas, Yazici, Selmer, Keusgen, & Schöning, 2017)
Plour treatment agent, preservative,	Suffice	Pellet electrode modify	Tomato letchup, jam, sugar, dried grapes and	1.7 µM	(Devaramani, Adarakatti, &
bleaching agent and antioxidant Flour treatment agent, preservative, bleaching agent and antioxidant	Suffice	graphic CPE/Au <sup>-</sup> Si <sub>4</sub> Pic <sup>+</sup> C <sup>-</sup>	wine White wine and cocount water	0.88 mg L <sup>-1</sup>	Mailregappa, 2017) (Winlarsid, Barros, Magosso, & Jost. 2017)
A cidity regulator	L-lactate	PGE/MPS/(PDDA/AnNP/LOX)	PGE/MPS/(PDDA/AuNP/LOx) Yogurt and fermented milk samples	0.47 µM	(Paz et al., 2017)

Table 2 (continued)

Carbon Electrode; CNO-oAP = Small Carbon Nano Onions Ortho-MS = Mass Spectroscopy, HPLC = High Performance Liquid Chromatography CE = Capilar Electrophoresis; BHA = Butylated hydroxyanisole Walled Carbon Nanotubes Covalently Bonded (Moleculary Multi Spectroscopy; BHT = Butylated Hydroxytoleuene; TBHQ = Tertiary Erythorbate; PG = Propyl Gallate; EJSD = Evaporative Light Scattering Detection; GCE = Glassy Aminophenol; RGO = Reduced Graphene Oxide; SWCNTs = Single-Walled Carbon Nanotubes; MG = Modified Gold; MB = Meldola's Blue; MWCNT = GC = Gas Chromatography; FID = Flame Ionization Detector, CAD = Charged aerosol detection; LC = Liquid Chromatography; EIS = Electrochemical Impedance imprited Poly); MGO = Magnetic Graphene Oxide; ERGO = Electro-reduced Gold Nanorods Decorated Graphene Oxide. CL = chemiluminescence; FTIR = Fourier Transformed Infrared; DRS = Diffuse Reflectance Spectroscopy; Aminophenol; RGO = Reduced Graphene Oxide; SWCNTs = Single-Walled

Food Chemistry 272 (2019) 732-750

the stationary phase according to the polarity of the desired compound to be separated. Sometimes, auxiliary columns, called guard columns, with the same chemical constitution of the column are used prior to the analytical column (Christian et al., 2014).

In food analysis by HPLC, several detectors, which convert the flux containing the mobile phase and target compounds to an electric signal proportional to its concentration are commonly used. Among these, the UV/Vis absorption detector measures the absorption of radiation by chromophore-containing compounds. A fluorescence detector measures the emitted light. A refractive index detector measures the change in the refraction index of the mobile phase, due to dissolved analytes. Electrochemical detectors are based either on electrochemical oxidation-reduction of the analyte or changes in conductivity of the eluent. The MS detector separates and detects used in HPLC and GC (Christian et al., 2014). The coupling of HPLC and GC with MS detection permit the simultaneous determination of various food additives in foodstuffs (Logue et al., 2017).

The main advantages of HPLC are efficiency, a great diversity of stationary phases, high sensitivity due to different detector types and easy recovery of the samples with a suitable resolution. However, the excessive costs of the instrumentation, the necessity of a specialised operator and the generation of toxic residues from organic solvents are the main disadvantages of HPLC.

Capillary electrophoresis has been indicated as a versatile and highperformance tool that enables fast and efficient separations, with low consumption of samples, solvents and reagents. This technique relies on the electro-migration of the concerned species through a capillary under an electrical field. Coupling capillary electrophoresis separation with HPLC or MS permits suitable sensitivity and selectivity in food analysis (Le et al., 2017).

Table 2 lists recent studies that developed and applied analytical chromatography techniques in the analysis of different classes of food additives in various feedstocks and/or foodstuffs.

### 3.3. Electroanalytical techniques

The last two decades have experienced a considerable increase in the popularity of electroanalytical techniques in food quality control, due to the operational simplicity, low cost and minimum preparation samples steps. These techniques measure the electrical properties, such as current, potential, charge, resistance, conductance, impedance and conductivity, to identify and quantify organic compounds, as the electrical properties are proportional to the target compounds. In food analysis, the electroanalytical techniques that use the applications of potential to promote a reaction of electron transfer following a current measurement, called voltammetric techniques, can be used to identify and quantify food additives in complex samples, such as feedstocks and foodstuffs (Wang, 2001).

In voltammetric techniques, the potential is changed to promote an electron transfer reaction, and the resulting current is recorded as a function of the applied potential, producing a voltammogram that can be used in the identification (peak position) and quantification (peak weight) of the target compounds, but only if this compound is electroactive (reducible or oxidisable). Voltammetric techniques are classified according to the way the potential is imposed on the electrode. Differential pulse voltammetry (DPV) and square wave voltammetry (SWV) are typically used for analytical purposes because the responses are based on the superior elimination of the capacitive/background current, promoting a sensitivity comparable to chromatographic techniques (Scholz, 2010).

In DPV, small pulses of fixed amplitude superimposed on a linear potential ramp are applied in the working electrode where the reaction of interest occurs. The current is measured before and after applying the pulse, producing a resulting signal that is plotted versus the potential applied, and consists of the peak current, with a height directly

# CHICORÉE LEROUX

F.C.O.L. Martins et al.

proportional to the concentration of the target compound and a peak potential that can be used for its identity (Dahmen, 1986).

In SWV, a waveform composed of a symmetrical square wave, superimposed on a base staircase potential, is applied in the working electrode. The measured current presents excellent sensitivity because the peak currents are measured once at the end of the forward peak and once at the end of the reverse peak, producing a net signal larger than either the forward or reverse signals, consequently generating a sensitivity higher than the DPV (Wang, 2001).

The analytical advantages of DPV and SWV include excellent sensitivity with a broad useful linear concentration range for both inorganic and organic species, a large number of useful solvents and electrolytes, a wide range of temperatures, rapid analysis times (seconds), simultaneous determination of several analytes, and the ability to determine kinetic and mechanistic parameters (Mirceski, Komorsky-Lovric, & Lovric, 2007).

DPV or SWV requires the use of an electrochemical cell constituted by two or three electrodes, called the electric conductor, plus an inert electrolytic solution, called the ionic conductor or supporting electrolyte. This inert electrolytic solution is used to decrease the resistance of the solution, minimise the electro-migration effects and to control the ionic strengths of the medium. Inorganic salts, buffer solutions and mineral acids are frequently used as supporting electrolytes, which can be pure and should not be easily reduced or oxidised in the potential range of the analysis.

The instrumentation consists of two inexpensive integrate circuits, one consists of a polarising circuit that applies the potential between the working and reference electrodes, and one is a measuring circuit that indicates the current that is produced between the auxiliary and working electrodes. Consequently, the instrumentation and the analysis present relatively modest costs and a considerable operationally facility, which are the main advantages of the electroanalytical techniques (Wang, 2001).

The change in working electrode promotes alterations in the redox reaction, consequently, altering the current values measured, because the target compounds change their charges at the surface of the electrode, by exchanging one or more electrons with the conductor. In this electrochemical reaction, both the reduced and oxidised compounds remain in solution while the conductor is chemically inert and serves only as a conductor of electrons. The adequate choice of the working electrode depends on the redox behaviour of the target compound and the background current over the potential region used in the analysis. The electrical conductivity, surface reproducibility, potential window, mechanical properties, cost, availability and toxicity, are also important considerations in the implementation of this technique (Scholz, 2010).

Mercury, in the forms of the dropping mercury electrode, hanging dropping mercury electrode and mercury film electrode, was the most used material because it extends the negative potential window, shows high reproducibility, is readily renewable and has a smooth surface. However, in the last two decades, it was substituted by other surfaces, due to the limitation of only cathodic potential regions and high toxicity (Scholz, 2010).

Solid amalgam electrodes, produced from the mixture of a metal powder (e.g., silver, copper, platinum and gold) with mercury liquid following the amalgamation process, presents very close proprieties to the mercury electrode but without the mercury residues (De Souza, Mascaro, & Fatibello-Filho, 2011). These electrodes are a suitable alternative in the development of sensing devices for food analysis applications.

Solid electrodes composed of carbon and noble metals have been used as working electrodes, adding an extended anodic potential window to monitor oxidisable compounds. However, the analytical responses are dependent on the state of the surface electrode, which requires pre-treatment and polishing steps to obtain suitable responses. Carbon-based electrodes, such as graphite powder with liquid or solid binders, carbon fibres, highly-oriented pyrolytic graphite, carbon Food Chemistry 272 (2019) 732-750

nanotubes and boron-doped diamond, have been evaluated as adequate surfaces in electroanalysis. Platinum and gold electrodes present high analytical responses but a limited range of applications, due to background currents associated with oxide formation on their surfaces (Wang, 2001).

Chemically-modified electrodes represent an important expansion in the applications of the electroanalytical techniques. These electrodes present deliberate surface alterations, to improve the analytical performance and/or resolve many electroanalytical problems, such as sensitivity and selectivity. However, the reproducibility associated with these modifications is the main drawback to its utilisation in food control analysis (Sierra-Rosales, Toledo-Neira, & Squella, 2017; Wang, 2001).

In the last year, the use of electrochemical aptasensors, while are DNA or RNA aptamers with adequate secondary structures that function as ligands in different transduction systems, are capable of binding to a target molecule with high affinity and specificity (Amaya-González, delos-Santos-Álvarez, Miranda-Ordieres, & Lobo-Castañón, 2013). The success in the development of an aptasensor involves immobilisation of the aptamer on the transducer surface. Advances in nanotechnology have produced aptasensors with adequate stability and surface coverage by the aptamer while maintaining a high binding affinity in solution, permitting their use in food analysis (Vasilescu, Hayat, Gáspár, & Marty, 2018). The utilisation of porous paper as the substrate for DNA or RNA aptamer immobilisation and construction of an aptasensor for food analysis has also been reported (Vasilescu et al., 2018).

Table 2 highlights recent studies that developed and applied analytical procedures using electroanalytical techniques in the analysis of different classes of food additives in various feedstocks and/or foodstuffs. All these works evaluated analytical protocols to minimise the pre-treatment steps and improve the sensitivity and selectivity of the food analysis.

### 4. Perspectives in food additives analysis

This review has shown the main food additives classes employed in the processing, packing and storage steps of foodstuffs, indicating the principal compounds and their specific applications. The analytical techniques used by the food industries in the identification and quantification of these food additives were also presented, indicating the advantages and disadvantages of each approach, to supply the necessity of rigorous analytical control and, in this way, ensure a suitable quality and safe food.

In addition, the article presented the literature published in the last 10 years (Figs. 2–4) in which spectroscopy, chromatography and electroanalytical techniques were developed and applied to food additives analysis. Each method presents specific characteristics, including sensitivity, selectivity, analysis costs, efficiency and operational facility, which include minimum sample preparation and ease in instrumentation use.

Nonetheless, the improvement in the quality of the analytical methods and a decrease in the operational costs still need to be considered for direct applications in the quality control by the food industries. In general, in food industries, the chemical composition of the samples is known, and so selectivity is not always the fundamental factor in the choice of the analytical technique. Meanwhile, operational costs, facility in the sample preparations and efficiency in the analysis are essential factors in food quality control laboratories.

The spectroscopic techniques require little or no preparations steps of the sample and present operational facility. However, these techniques have poor selectivity, because all food additives present functional chemical groups that absorb or emit light, and, therefore, cannot be correctly identified using spectroscopic techniques. Although, the use of artificial neural networks can improve the selectivity of food analysis.

The chromatographic techniques promote an adequate separation, identification and quantification of the different classes of food

Food Chemistry 272 (2019) 732-750

F.C.O.I. Martins et al.

additives. However, their use demands complex pre-treatment of the food samples and high technical skills by the analyst. Besides, their use in the food industries increases the operational cost in the quality control because of the high maintenance cost, related to employment of high-purity standards and reference reagents, and specific columns. Moreover, the use of chromatographic techniques in food analysis produces toxic residues from organic solvents employed in the analysis.

In the LC techniques, the development of columns specific to food additives classes and the search for mobile phases with low toxicity and low cost are fundamentals factors to be considered in food analysis. In GC techniques, the derivatisation reactions required to convert the food additives to volatile and thermally stable compounds could be improved to expand the use of these techniques in food analysis control.

The electroanalytical techniques employed require the food additive to present electroactivity (reduction and or oxidation reactions) at the electrode surface, producing current that is used in its quantifications. These techniques exhibit high sensitivity, operational facility, are fast, simple and low cost. Many materials have been developed to improve the selectivity and thereby enhance the use of the electroanalytical techniques in food quality control. According to Fig. 4, the food additives most commonly evaluated by electroanalytical methods are antioxidants, sweeteners and colourants. The improvement in the pretreatment of the electrode surface and the development of a material with a homogeneous surface, with respect to electrochemical activity, are fundamentals to extend the applicability of electroanalytical techniques in food control analysis.

Development of a specific "fingerprint", an apparatus table to mimic the human olfactory perception, based on electronic nose measure and an appropriate algorithm, could permit the establishment of the regression models between electronic nose signals and food additives.

### Acknowledgements

Funding: This work was supported by FAPEMIG (Fundação de Amparo à Pesquisa do Estado de Minas Gerais), process APQ-02528-14 and APQ-02704-17 and PROPP-UFU (Pró-Reitoria de Pesquisa e Pós-Graduação da Universidade Federal de Uberlândia). Fernanda C.O.L. Martins also wishes to thank FAPEMIG for the scholarship.

### 6. Disclosure statement

This article does not contain any studies with human or animal subjects. No potential conflict of interest was reported by the authors.

### References

- Akamatsu, F., Hashiguchi, T., Hisatsune, Y., Oe, T., Kawao, T., & Fujii, T. (2017). Method for the isolation of circic acid and malic acid in Japanese apricot liqueur for carbon stable isotope analysis. Food Chemistry, 217, 112–116. https://doi.org/10.1016/j. food.chem.2016.08.077.
- Albani, J. R. (2012). Fluoressence spectroscopy in food analysis. *Encyclopedia of analysical chemistry* (pp. 1–32). New Jersey: John Wiley & Sons.
  Almary, N., Gürkan, R., & Orhan, U. (2017). Indirect determination of the flavor en-
- Alunay, N., Gürkan, R., & Orhan, U. (2017). Indirect determination of the flavor enhancer maltol in foods and beverages through flame atomic absorption spectrometry after ultrasound assisted-cloud point extraction. Food Chemistry, 235, 308–317. https://doi.org/10.1016/j.foodchem.2017.05.066.
- A maya-González, S., de-los-Santos-Álvarez, N., Miranda-Ordieres, A. J., & Lobo-Castañón, M. J. (2013). Aptamer-based analysis: A promising a ternative for food safety control. Sensors (Switzerland), 13(12), 16292–16311. https://doi.org/10.3390/s131216292. Amir, R. M., Anjum, F. M., Khan, M. L., Khan, M. R., Pasha, I., & Nadem, M. (2013).
- Amir, R. M., Anjum, F. M., Khan, M. L, Khan, M. R., Pasha, I., & Nadeen, M. (2013). Application of Fourier transform infrared (FTIR) spectroscopy for the identification of wheat varieties. Journal of Food Science and Technology, 50, 1018–1023. https://doi. org/10.1007/s13197-011-0424-y.
- ANVISĂ. (2018). Aditivos alimentares e coadjuvantes de tecnologia. http://portal.anvisa. gov.br/aditivos-alimentares-e-coadjuvantes. Accessed 18 February 2018. Arvand, M., Saberi, M., Ardaki, M. S., & Mohammadi, A. (2017). Mediated electro-
- Arvano, M., Saberi, M., Ardaki, M. S., & Monammani, A. (2017). Mediated electrochemical method for the determination of indigo carmine levels in food products. *Talanta*, 173, 60–68. https://doi.org/10.1016/j.talanta.2017.05.062.
- Aşq, B., Dinç Zor, Ş., & Aksu Dönmez, Ö. (2016). Development and validation of HPLC method for the simultaneous determination of five food additives and caffeine in soft drinks. International Journal of Analytical Chemistry. https://doi.org/10.1155/2016/

- Babushkin, Valeriy, Spiridonov, Alexander, & Kozhukhar, Alexey (2016). Application of NIR and FIIR in Food analysis. Journal of Physical Science and Application, 6, 47–50. https://doi.org/10.17265/2159-5348/2016.02.007.
- Babushicin, V., Spiridonov, A., & Kozhukhar, A. (2016). Application of NIR and FTIR in food analysis. Journal of Physical Science and Application, 6(2), 47–50. https://doi. org/10.17265/2159-5348/2016.02.007.
- Bahadoran, Z., Mirmiran, P., Jeddi, S., Azizi, F., Ghasemi, A., & Hadaegh, F. (2016). Nitrate and nitrite content of vegetables, fruits, grains, legumes, dairy products, ments and processed meats. Journal of Rood Composition and Analysis, 51, 93–105. https://doi.org/10.1016/j.jfcn.2016.06.006.
  Bakheer, A. A. A., & Zhu, X. S. (2017). Poly(ionic liquid) immobilized magnetic na-
- Bakhest, A. A. A. A., & Zhu, X. S. (2017). Poly(ionic liquid) immobilized magnetic nanoparticles as sorbent coupled with fluorescence spectrophotometry for separation/ analysis of Altura red. *Journal of Molecular Liquids*, 242, 900–906. https://doi.org/10. 1016/j.molliq.2017.07.097.
- Balgobind, K., Kanchi, S., Sharma, D., Bisetty, K., & Sabela, M. I. (2016). Hybrid of ZnONPe/MWCNTs for electrochemical detection of aspartame in food and beverage samples. Journal of Electroanalytical Chemistry, 774, 51–57. https://doi.org/10.1016/ j.jelechem.2016.05.021.
- Bartholomes, U., Struyf, T., Lauwers, O., Geunen, S., & Geuns, J. M. C. (2016). Validation of an HFIC method for direct measurement of steviol equivalents in foods. Food Chemistry, 190, 270–275. https://doi.org/10.1016/j.foodchem.2015.05.102.
- Bartolome, J. P., & Fragoso, A. (2017). Electrochemical detection of nitrite and ascorbic acid at glassy aurbon electrodes modified with carbon nano-onions bearing electroactive moleties. Inorganica Chimica Acta, 468, 223–231. https://doi.org/10.1016/j. icn.2017.06.024.
- Barus, C., Romanytsia, I., Striebig, N., & Garçon, V. (2016). Toward an in situ phosphate sensor in seawater using Square Wave Voltammetry. *Talanta*, 160, 417–424. https:// doi.org/10.1016/j.mlanta.2016.07.057.
- Belitz, H.-, D., Groch, W., & Schleberle, P. (Eds.). (2009). Food chamistry(4th ed.). Berlin: Springer.
- Beluomini, M. A., da Silva, J. L., Sedenho, G. C., & Stradiotto, N. R. (2017). D-mannitol sensor based on molecularly imprinted polymer on electrode modified with reduced graphene oxide deconted with gold nanoparticles. *Talanta*, 165, 231–239. https:// doi.org/10.1016/j.mlanta.2016.12.040.
- Biedermann, M., Munoz, C., & Grob, K. (2017). Update of on-line coupled liquid chromatography-gas chromatography for the analysis of mineral oil hydrocarbons in foods and cosmetics. *Journal of Chromatography A*, 1521, 140-149. https://doi.org/ 10.1016/j.chroma.2017.09.028.
- Bijad, M., Karimi-Maleh, H., Farsi, M., & Shahidi, S. A. (2017). Simultaneous determination of amaranth and nitrite in foodstuffs via electrochemical sensor based on carbon paste electrode modified with QL0/SWCNTs and room temperature ionic liquid. *Bod Analytical Methods*, 10, 3773–3780. https://doi.org/10.1007/s12161-017-0933-z.
- Blekas, G. A. (2016). Food additives: Classification, uses and regulation. Encyclopedia of food and health(1st ed.). New York: Elsevier. https://doi.org/10.1016/B978-0-12-384947-2.003044.
- Bumbrah, G. S., & Sharma, R. M. (2016). Raman spectroscopy Basic principle, instrumentation and selected applications for the characterization of drugs of abuse. *Egyptian Journal of Forensic Sciences*, 6(3), 209–215. https://doi.org/10.1016/j.ejfs. 2015.06.001.
- Cacho, J. I., Gampillo, N., Viñas, P., & Hernández-Córdoba, M. (2016). Determination of synthetic phenolic and oxidants in edible oils using microvial insert large volume injection gas-chromato ganphy. Food Chamistry, 200, 249–254. https://doi.org/10. 1016/j.foodchem.2016.01.026.
- Campanella, B., Onor, M., & Pagliano, E. (2017). Rapid determination of nitnte in vegetables by gas chromatography mass spectrometry. Analytica Chimica Acta, 980, 33–40. https://doi.org/10.1016/j.aca.2017.04.053.
- Che, W., Sun, L., Zhang, Q., Zhang, D., Ye, D., Tan, W., & Dai, C. (2017). Application of Visible/Near-Infrared spectroscopy in the prediction of azodicarbonamide in wheat flour. Journal of Food Science, 82, 2516–2525. https://doi.org/10.1111/1750-3841. 13859.
- Chiang, S. S., Liang, Z. C., Wang, Y. C., & Liang, C. H. (2017). Effect of light-emitting diodes on the production of cordycepin, mannitol and adenosine in solid-state fermented rice by Cordyceps militaris. *Journal of Food Composition and Analysis*, 60, 51–56. https://doi.org/10.1016/j.jfca.2017.03.007. Christian, G. D., Dasgupta, P. K. (Sandy), & Schug, K. A. (2014). *Analytical chemistry* (7th)
- Christian, G. D., Dagupta, P. K. (Sandy), & Schug, K. A. (2014). Analytical chemistry (7th ed.). United States of America: Wiley & Sons. Cirit, S., Talarico, D., Palleschi, G., Moscone, D., & Arduini, F. (2016). Novel reagentess
- Canti, S., Talanco, D., Palleschi, G., Moscone, D., & Arduni, F. (2016). Nover reagentees paper-based screen-printed electrochemical sensor to detect phosphate. Analytica Chimica Aca, 919, 78–84. https://doi.org/10.1016/j.aca.2016.03.011.
- Dahmen, E. A. M. F. (1986). Electroanalysis: Theory and applications in aqueous and nonaqueous media and in automated chemical control. New York: Elsevier.
- Damodaran, S., & Parkin, K. L. (Eds.). (2017). Fennema's food chemistry(5th ed.). New York: CRC Press.
- De Souza, D., Mascaro, I. H., & Fatbello-Pilho, O. (2011). The effect of composition of solid silver analgam electrodes on their electrochemical response. *Journal of Solid* State Hestrachemica, 15, 2020, 2020. https://doi.org/10.1007/s0008.010.1205
- State Electrochemistry, 15, 2023–2029. https://doi.org/10.1007/s10008-010-1225-3. Deng, K., Li, C., Li, X., & Huang, H. (2016). Simultaneous detection of surset yellow and tartrazine using the nanohybrid of gold nanorods decorated graphene oxide. *Journal* of Electroanalytical Chemistry, 780, 296–302. https://doi.org/10.1016/j.jelechem. 2016.09.040.
- Devaramani, S., Adarakatti, P. S., & Malingappa, P. (2017). Covalent anchoring of cobalt hexacyanoferrate particles on graphitic carbon: A simple and renewable robust pellet electrode as an electrochemical interface for amperometric quantification of sulfite. *Electrochamica Acta*, 231, 650–658. https://doi.org/10.1016/j.electacta.2017.02.085.

# **CHICORÉE** .EROUX

### F.C.O.L. Martins et al.

- Dorozhko, E. V., Koroścova, E. I., Shabaeva, A. A., & Mosolkov, A. Y. (2015). Electrochemical determination of L-glutamate on a carbon-containing electrode modified with gold by voltammetry. Procedia Chemistry, 15, 365–370. https://doi. org/10.1016/j.proche.2015.10.058. org/10.1016/j.pr
- Duarte, I., M., Paschoal, D., Izumi, C. M. S., Dolzan, M. D., Alves, V. R., Micke, G. A., ..., de Oliveira, M. A. L. (2017). Simultaneous determination of a partame, cyclamate, saccharin and acesulfame K in powder tabletop sweeteners by FT-Raman spectroscopy associated with the multivariate calibration: PLS, iPLS and siPLS models were compared. Food Research International, 99, 106-114. https://doi.org/10.1016/j. foodres. 2017.05.006.
- Duong, Q. H., Clarik, K. D., Lapsley, K. G., & Pegg, R. B. (2017). Determination of myo-inositol pho-sphates in tree nuts and grain fractions by HPLC-ESI-MS. Journal of Food Composition and Analysis, 59, 74–82. https://doi.org/10.1016/j.jfca.2017.02.010. Esteki, M., Shahsavari, Z., & Simal-Gandara, J. (2018). Use of spectroscopic methods in
- combination with linear discriminant analysis for authentication of food products.
- Food Control, 91, 100–112. https://doi.org/10.1016/jfoodcont.2018.03.031.
  EU (2017). Guidance document describing the food categories in part E of annex II to regulation (EC) No 1333/2008 on food additives, (June), 31. http://ec.europa.eu/ food/safety/docs/fs\_food-improvement-agents\_guidance\_1333-2008\_anner2.pdf. Accessed 18 February 2017.
- Fang, Y., Tian, W., Pei, F., Li, P., Shao, X. L., Fan, Y., & Hu, Q. (2017). Simultaneous determination of pesticide residues and antioxidants in blended oil using a liquidliquid extraction combined with dispersive solid phase extraction method. Food Chemistry, 229, 347–353. https://doi.org/10.1016/j.foodchem.2017.02.094. FAO/WHO. (2017). Food additive functional classes. http://www.fso.org/gsfionline/ inform of the fore head and the latent of a head (2014).
- reference/techfuncs.html. Accessed 5 April 2018. FDA-U.S. Food Administ. (2018). Food Additive Status List. https://www.fda.gov/Food/
- In gredientsPackagingLabeling/FoodAdditivesIngredients/ucm091048.htm. Accessed 5 April 2018. Fertah, M., & Belfidra, A. (2014). Extraction and characterization of sodium alginate from
- Moroccan Iaminaria digitata brown seaweed. doi: 10.1016/j.arabjc.2014.05.003. Figura, I. O., & Teixeira, A. A. (Eds.). (2007). Food physics. Physical properties men
- surement and applications. Berlin: Springer).
  Flakelar, C. L., Prenzler, P. D., Luckett, D. J., Howitt, J. A., & Doran, G. (2017). A rapid method for the simultaneous quantification of the major tocopherols, carotenoids, free and esterified sterols in canola (Brassica napus) oil using normal phase liquid chromatography. Food Chemistry, 214, 147-155. https://doi.org/10.1016/j. food chem. 201 6.07.059.
- Food and Agriculture Organization of the United Nations World Health Organization. (2016). Codex Alimentarius. General Standard for Food Additives (Codex Stan 192-1995). http://www.fao.org/gsfao.nline/docs/CXS\_192e.pdf. Accessed 18 February
- Foreman, R. K., Segura-Noguera, M., & Karl, D. M. (2016). Validation of Ti (III) as a reducing agent in the chemiluminescent determination of nitrate and nitrite in sea-water. Marine Chemistry, 186, 83-89. https://doi.org/10.1016/j.marchem.2016.08. 003.
- Green, A. J., Littlejohn, K. A., Hooley, P., & Cox, P. W. (2013). Formation and stability of food foams and aerated emulsions: Hydrophobins as novel functional ingredients. Ourrent Opinian in Colloid and Interface Science, 18, 292-301. https://doi.org/10. 1016/j.co.ds.2013.04.008.
- Grembecka, M., Baran, P., Blazewtez, A., Fijalek, Z., & Szefer, P. (2014). Simultan determination of aspartame, acesulfame K, saccharin, citric acid and sodium benzoate in various food products using HPLC-CAD-UV/DAD. European Foo
- Research and Technology, 238, 357-365. Guo, T., Feng, W. H., Liu, X. Q., Gao, H. M., Wang, Z. M., & Gao, I. L. (2016). Fourier transform mid-infrared spectroscopy (FT-MIR) combined with chemometrics for quantitative analysis of destrin in Danshen (Salvia miltiorrhiaa) granule. Journal of Pharmaceutical and Biamedical Analysis, 123, 16-23. https://doi.org/10.1016/i.jpba 2015.11.021.
- Guo, X. X., Hu, W., Liu, Y., Sun, S. Q., Gu, D. C., He, H., & Wang, X. C. (2016). Rapi determination and chemical change tracking of benzoyl peroxide in wheat flour by multi-step IR macro-fingerprinting. Spectrochimica Acta – Part A: Molecular and Biomolecular Spectroscopy, 154, 123–129. https://doi.org/10.1016/j.saa.2015.10.
- Han, C., Yao, Y., Wang, W., Qu, L., Bradley, L., & Sun, S. (2017). Rapid and sensitive detection of sodium saccharin in soft drinks by silver nanorod array SERS substrates.
- Sensors and Actuators B: Chemical, 251, 272-279. Huang, J., Zeng, Q., & Wang, L. (2016). Ultrasensitive electrochemical determination of Ponceau 4R with a novel e-MnO 2 microspheres/chitosan modified glassy carbon electrode. Electrochimica Acta, 206, 176-183. https://doi.org/10.1016/j.electacta. 2016.04.142
- Lindow 1942. Hughes, G., Pemberton, R. M., Fleiden, P. R., & Hart, J. P. (2015). Development of a novel reagentless, screen-printed amperometric biosensor based on glutamate dehydrogenase and NAD +, integrated with multi-walled carbon nanotubes for the determination of glutamate in food and clinical applications. Sensors and Actuators, B. Chemical, 216, 614–621. https://doi.org/10.1016/j.smb.2015.04.066.
- on, J. A. (1987). Chrom atographic theory and basic principles (1 th ed.), New York: CRC
- Kua, Y. L., Gan, S., Morris, A., & Ng, H. K. (2016). A validated, rapid, simple and economical high-performance liquid-thromatography method to quantify palm toco-pherol and tocotrienols. Journal of Food Composition and Analysis, 53, 22-29. https:// doi.org/10.1016/Lifea.2016.09.003.
- Kuss, S., & Compton, R. G. (2017). Electrocatalytic detection of ascorbic acid using N, N, N, N-tetramethyl-para-phenylene-diamine (TMPD) mediated oxidation at un-modified gold electrodes; reaction mechanism and analytical application. tica Acta, 242, 19-24. https://doi.org/10.1016/j.electacta.2017.05.003 Electroch

### Food Chemistry 272 (2019) 732-750

- Lawaetz, A. J., Christensen, S. M. U., Clausen, S. K., Jørnsgaard, B., Rasmussen, S. K., Andersen, S. B., & Rinnan, Å. (2016). Fast, cross cultivar determination of total carotenoids in intact carrot tissue by Raman spectroscopy and Partial Least Squares calibration. Food Chemistry, 204, 7-13. https://doi.org/10.1016/j.foodchem.2016. 02107
- Le, T. H. H., Nguyen, T. Q. H., Tran, C. S., Vu, T. T., Nguyen, T. L., Gao, V. H., & Mai, T. D. (2017). Screening determination of food additives using capillary electrophoresis coupled with contactless conductivity detection: A case study in Vietnam. Food Control, 77, 281–289. https://doi.org/10.1016/j.foodcont2017.02.020. Lee, J., Song, Y., Sim, H., & Kim, B. (2016). Isotope dilution-liquid chromatography/mass
- spectrometric method for the determination of riboflavin content in multivitam tablets and infant formula. Journal of Food Comparition and Analysis, 50, 49-54.
- https://doi.org/10.1016/j.jfca.2016.05.008. Li, J., Wang, X., Duan, H., Wang, Y., Bu, Y., & Luo, C. (2016). Based on magnetic graphene oxide highly sensitive and selective imprinted sensor for determination of susset yellow. Talanta, 147, 169–176. https://doi.org/10.1016/j.talanta.2015.09.056. Liu, L., Cen, Y., Liu, F., Yu, J., Jiang, X., & Chen, X. (2015). Analysis of a-anylase in-
- hibitor from comi fractus by coupling magnetic cross-linked enzyme aggregates of a-amylase with HP1.C-MS. Journal of Chromatography & Analytical Technologies in the Biomedical and Life Sciences. https://doi.org/10.1016/j.jchromb.2015.05.016.
- Liu, X., Zhu, L., Gao, X., Wang, Y., Lu, H., Tang, Y., & Li, J. (2016). Magnetic molecularly imprinted polymers for spectrophotometric quantification of curcumin in food. Food
- Chamistry, 202, 309-315. https://doi.org/10.1016/j.foodchem.2016.02.015. Logue, C., Dowey, L. R. C., Strain, J. J., Verhagen, H., McClean, S., & Gallagher, A. M. Logue, C., Dowey, E. R. C., Strain, J. J., Vernagen, H., McChen, S., et unagiter, K. M. (2017). Application of liquid druomatography-tandem mass spectrometry to de-termine urinary concentrations of five commonly used low-calorie sweeteners: A novel biomarker approach for assessing recent intaker? *Journal of Agricultural and Food Chemistry*, 65(22), 4516–4525. https://doi.org/10.1021/acs.jatr.7b00404. Martin, F., Oberson, J. M., Meschiari, M., & Munari, C. (2016). Determination of 18 water-soluble artificial dyes by LCMS in selected matrices. Food Chemistry, 197, Control of the second s
- 1249-1255. https://doi.org/10.1016/j.foodchem.2015.11.067.
  Martins, F. C. O. L., Franco, D. L., Muñoz, R. A. A., & De Souza, D. (2017). Compostos orgânicos e inorgânicos contendo selênio: Revisão de métodos analíticos e perspectivas para análises químicas. Química Nova, 40, 1204–1214. https://doi.org/10. 21577/0100-4042.20170150.
- Mateos, R., Vera, S., Díez-pascual, A. M., Paz, M., & Andrés, S. (2017). Graphene solid phase extraction (SPE) of synthetic antioxidants in complex food matrices. Journ Food Composition and Analysis, 62, 223-230. https://doi.org/10.1016/j.jfca.2017.07
- McClure, D. D., Lamy, M., Black, L., Kavanagh, J. M., & Barton, G. W. (2017). An experimental investigation into the behaviour of antifoaming agents. Chemical Engineering Science, 160, 269–274. https://doi.org/10.1016/j.ces.2016.11.033. Mirceski, V., Komorsky-Lovric, S., & Lovric, M. (2007). In F. Scholz (Ed.). Spuare-war
- voltammetry theory and application(1th ed.). Berlin: Springer. Mitra, S. (Ed.). (2004). Sample preparation techniques in analytical chemistry(1th ed.). New
- Jersey: John Wiley & Sons
- Molinero-Abad, B., Alonso-Lomillo, M. A., Domínguez-Renedo, O., & Arcos-Martínez, M. J. (2015). Simultaneous amperometric determination of malic and gluconic acids in wine using screen-printed carbon electrodes. Sensors and Actuators, B. Chemical, 211, 250–254. https://doi.org/10.1016/j.snb.2015.01.101.
- Morer, S., Scolaro, M., Barp, L., Purcaro, G., & Conte, I. S. (2016). Microwave assisted saponification (MAS) followed by on-line liquid chromatography (LC) gas chroma-tography (GC) for high-throughput and high-sensitivity determination of mineral oil in different cereal-based foodstuffs. Rod Chemistry, 196, 50-57. https://doi.org/10. 1016/j.foodchem.2015.09.032.
- Moretti, E. S., Oliveira, F. M., Scheel, G. L., DallAntônia, I. H., & Tarley, C. R. T. (2016). Synthesis of surface molecularly imprinted poly (methacrylic acid-hemin) on carbon nanotubes for the voltammetric simultaneous determination of antioxidants from lipid matrices and biodiesel. Electrochimica Acta, 212, 322-332. https://doi.org/10. 1016/j.electacta.2016.06.174
- Msagati, T. (2012). Chemistry of food additives and preservatives (1st ed.). New Delhi Wiley, blackwell
- Nescatelli, R., Carradori, S., Marini, F., Caponigro, V., Bucci, R., De Monte, C., ... Secci, D. (2017). Geographical characterization by MAE-HPLC and NIR methodologies and carbonic anhydrase inhibition of Saffron components. Food Chemistry, 221, 855–863. https://doi.org/10.1016/j.foodchem.2016.11.086.
- https://doi.org/10.1016/j.footneme.constructor.rosec.
  Nestola, M., & Schmidt, T. C. (2017). Determination of mineral oil aromatic hydrocarbons in edible oils and first by online liquid chromatography-gas chromatography-flame ionization detection Evaluation of automated removal strategies for biogenic olefins. Journal of Chromatography A, 1505, 69-76. https://doi.org/10.1016/j.chron 2017.05.035

- Nelsen, S. S. (2014). Food analysis (4th ed.). Berlin: Springer. Nollet, I. M., & Toldrá, F. (Eds.). (2017). Food analysis(3th ed.). New York: CRC Press. Noor, N. S. M., Tan, L. L., Heng, L. Y., Chong, K. F., & Tajuddin, S. N. (2016). Acrylic microspheres-based optosensor for visual detection of nitrite. Food Chemistry, 207, 100 (2016).
- 132–138. https://doi.org/10.1016/jfoodchem.2016.03.088. Quantification of acesultame potassium in processed foods by quantifactive 1H NMR. Talanta, 131, 712–718. https://doi.org/10.1016/jtalanta.2014.08.002.
- Padhi, E. M. T., Liu, R., Hernandez, M., Tsao, R., & Ramdath, D. D. (2017). Total poly-phenol content, carotenoid, tocopherol and fitty acid composition of commonly consumed Ganadian pulses and their contribution to antioxidant activity. Journal of Functional Foods, 38, 602–611. https://doi.org/10.1016/j.jff.2016.11.006.
- Paz, V. I. Linarez, O. E., López, M., Libbé, P., Lopez, B. A., Mishima, D., & Borsardil, C. D. (2017). Development of a bioelectrode fabricated with a multilayer thin film of poly (diallyldimethylammonium)/gold-nanoparticle/lactate oxidase for analysis of 1-

# CHICORÉE LEROUX

### ECOL Martins et al.

- lactate in food samples. Sensors & Actuators: B. Chemical, 247, 830-839. https://doi. org/10.1016/j.snb.2017.03.103 Petanox
- novska-Ilevska, B., Velkoska-Markovska, I., & Jankulovska, M. S. (2017). Development of reverse-phase high-performance liquid chromatography method for simultaneous determination of sodium benzoate and potassium sorbate in beverages. Acta Chromatographica, 29, 345–358. https://doi.org/10.1556/1326.2017.29.3.05.
- Petrova, A., Darin, D., Ivanov, A., Moskvin, L., Bhimatsu, R., Nakano, K., & Bulatov, A. (2016). Determination of curcumin in biologically active supplements and food sp using a mesofluidic platform with fluorescence detection, Talanta, 159, 300-306.
- //doi.org/10.1016/j.talanta.2016.06.046. Pilas, J., Yazici, Y., Selmer, T., Keusgen, M., & Schöning, M. J. (2017). Optimization of an amperometric biosensor array for simultaneous measurement of ethanol, formate, D-and L-lactate. Electrochimica Acta, 251, 256-262. https://doi.org/10.1016/j. dectacts 2017.07.119.
- Polansky, R., Prosr, P., Vik, R., Moravcova, D., & Pihera, J. (2017). Comparison of the mineral oil lifetime estimates obtained by differential scanning calorimetry, infrared spectroscopy, and dielectric dissipation factor measurements. Thermochimica Acta, 647, 86–93. https://doi.org/10.1016/j.tca.2016.12.002.
- tos, R. M., Gonçalves, L. M., Vyskočil, V., & Rodrigues, J. A. (2016). Free sulphite determination in wine using screen-printed carbon electrodes with prior gas-diffusion
- microextraction. Electrochemistry Communications, 63, 52-55. Sádecká, J., & Töthová, J. (2007). Fluorescence spectroscopy and chemometrics in the food classification – A review. Creck Journal of Bood Sciences, 25, 159–173. http:// www.journals.uzpi.cz/publicFiles/00302.pdf.
- Salas, D., Borrull, F., Fontanals, N., & Marcé, R. M. (2015). Hydrophilic interaction liquid chromatography coupled to high-resolution mass spectrometry to determine artificial sweeteners in environmental waters. Analytical and Bioanalytical Chemistry, 407,
- 4277-4285. https://doi.org/10.1007/s00216-014-8330-6. Santos, I. C., & Schug, K. A. (2017). Recent advances and applications of gas chromatography vacuum ultraviolet spectroscopy. Journal of Separation Science, 40(1), 138–151. https://doi.org/10.1002/jssc.201601023.
- Schneider, M., Türke, A., Fischer, W. J., & Kilmartin, P. A. (2014). Determination of the wine preservative sulphur doxide with cyclic volummetry using indjet printed electrodes. Food Chemistry, 159, 428–432. https://doi.org/10.1016/j.foodchem. 2014.03.049
- Scholz, F. (Ed.), (2010), Electroanalytical methods Guide to experiments and application ed.). New York: Springer. Shibamoto, T., & Bjeldanes, I. (2004). Introduction to food toxicology. Pesticide, veterinary
- and other residues in food (2nd ed.). New York. doi: 10.1016/B978-1-85573-734-1.
- Shokrollahi, A., Hemmatidoust, K., & Zarghampour, F. (2016). Determination of magnesium by the solution scanometric method in a coloured titan yellow magnesium hydroxide complex form. *Journal of Taibah University for Science*, 10, 161–167.
- https://doi.org/10.1016/j.jtusci.2015.08.003. Sierra-Rosales, P., Toledo-Neira, C., & Squella, J. A. (2017). Electrochemical deterr tion of food colorants in soft drinks using MWCNT-modified GCEs. Sensors and Actuators, B: Chemical, 240, 1257-1264. https://doi.org/10.1016/j.snb.2016.08.135. Skoog, D. A., West, D. M., Holler, F. J., & Orouch, S. R. (2014). Fundamentals of analytical
- chamistry (9th ed.). New York: Cengage Leaming. Soo Lim, H., Young Hwang, J., Choi, E., Lee, G., Sun Yoon, S., & Kim, M. (2018). Development and validation of HPLC method for the determination of fearo-cyanide ion in food grade salts. Food Chemistry, 239, 1167-1174. https://doi.org/10.1016/j. foodchem 2 017.07.070
- Srivastava, H. K., Wolfgang, S., & Rodriguez, J. D. (2016). Rapid screening of guar gum using portable Raman spectral identification methods. *Journal of Pharmaceutical an Biomedical Analysis*, 118, 387-392. https://doi.org/10.1016/j.jpba.2015.11.013. Tang, Z., & Duan, Y. (2017). Fabrication of porous ionic liquid polymer as solid-phase utical and
- microextraction coating for analysis of organic acids by gas chromatography mass spectrometry. Talanta, 172, 45-52. https://doi.org/10.1016/j.talanta.2017.05.032.
- Tikhomirova, T. I., Ramazanova, G. R., & Apyari, V. V. (2017). A hybrid sorption-Spectrometric method for determination of synthetic anionic dyes in foodstuffs. Food Chemistry, 221, 351-355. https://doi.org/10.1016/j.foodche 201610
- Van de Voort, F. R. (1992). Fourier transform infrared spectroscopy applied to food analysis. Food Research International, 25, 397–403. https://doi.org/10.1016/0963-9969(92)90115-L
- Vasilescu, A., Hayat, A., Gáspár, S., & Marty, J. L. (2018). Advantages of carbon nano materials in electrochemical aptasensors for food analysis. Electroanalysis 30(1), 2-19. https://doi.org/10.1002/elan.201700578.
- Wan Mohamad, W. A. F., Buckow, R., Augustin, M. A., & McNaughton, D. (2017). In situ quantification of β-carotene partitioning in oil-in-water emulsions by confocal Raman microscopy. Food Chemistry, 233, 197–203. https://doi.org/10.1016/j.foodchem. 2017.04.086
- Wang, J. (2001). Analytical dectrochemistry (2th ed.). New York: Wiley & Sons. Wang, L., Li, J., & Zhang, L. (2015). Determination of polyphosphates in fish and shrimp
- muscles by capillary electrophoresis with indirect UV detection after phosphatuse inhibition using high pressure pretreatment. Food Chemistry, 185, 349–354. https:// doi.org/10.1016/j.foodchem.2015.04.008. Wang, H., Ma, Q., Wang, Y., Wang, C., Qin, D., Shan, D., & Lu, X. (2017). Resonance
- energy transfer based electrochemiluminescence and fluorescence sensing of ribo-flavin using graphitic carbon nitride quantum dots. Analytica Chimica Acta, 973, 34-42. http //doi.org/10.1016/j.aca.2017.03.041.
- Wang, J., Yang, B., Zhang, K., Bin, D., Shiraishi, Y., Yang, P., & Du, Y. (2016). Highly nsitive electrochemical determination of Sunset Yellow based on the ultrafine Au-Pd and reduced graphene oxide nanocomposites. Journal of Collaid and Interface

### Food Chemistry 272 (2019) 732-750

- Science, 481, 229-235. https://doi.org/10.1016/j.jcis.2016.07.061. Winiarski, J. P., De Barros, M. R., Magosso, H. A., & Jost, C. L. (2017). Electrochemical reduction of sulfite based on gold nanoparticles/silsesquioxane-modified electrode. Electrochimica Acta, 251, 522-531. https://doi.org/DOI10.1016/j.electacta.2017.08 171
- Wrolstad, R. E., Acree, T. E., Decker, E. A., Penner, M. H., Reid, D. S., Schwartz, S. J.,
- Sporns, P. (Eds.). (2005). New Jersey: Willey-Intersidence. L., Yin, W., Tang, K., Li, D., Shao, K., Zuo, Y., ... Han, H. (2016). Enzymatic biosenso of horseradish peroxidase immobilized on Au-9 tranotube/Aug.mphene for the si-multaneous determination of antioxidants. Analytica Chimica Acta, 933, 89–96. Wu, I
- https://doi.org/10.1016/j.aca.2016.06.020.
  Xu, Y.-L., Niu, X.-Y., Chen, H.-L., Zhao, S.-G., & Chen, X.-G. (2017). Switch-on fluores-cence sensor for accorbic acid detection based on MoS2 quantum dots-MnO2 nanosheets system and its application in fruit samples. Chinese Chemical Letters, 28, 338-344. https://doi.org/10.1016/j.cdet.2016.10.003. Yan, W., Wang, N., Zhang, P., Zhang, J., Wu, S., & Zhu, Y. (2016). Simultaneous de-
- termination of sucralose and related compounds by high-performance liquid chro-matography with evaporative light scattering detection. Food Chemistry, 204, 358-364. https://doi.org/10.1016/j.foodchem.2016.02.099. Youssouf, I., Lallemand, I., Giraud, P., Soulé, F., Bhaw-Luximon, A., Meilhac, O., &
- Couprie, J. (2017). Ultrasound-assisted extraction and structural characterization by NMR of alginates and carrageenans from seaweeds. Carbohydrate Polymers, 166,
- 55-63. https://doi.org/10.1016/j.carbpol.2017.01.041. Yu, H., Feng, X., Chen, X., Wang, S., & Jin, J. (2017). A highly sensitive determination of sulfite using a glassy carbon electrode modified with gold nanoparticles-reduced graphene oxide nano-composites. Journal of Electroanalytical Chamistry, 801, 488-495. https://doi.org/10.1016/j.jelechem.2017.08.007.
- Yu, L., Shi, M., Yue, X., & Qu, L. (2016). Detection of allura red based on the composite of 11. mi, m., tac, a., a. (e., t. (a) to: to the second of manufact based of the complete poly (dially/dimetrylammonium chloride) functionalized graphene and nickel na noparticles modified electrode. Sensors and Actuators, R. Chemical, 225, 398–404. /doi.org/10.1016/j.snb.2015.11.061.
- Yuan, Y., Zhao, X., Otao, M., Zhu, J., Liu, S., Yang, J., & Xiaoli, Hu. (2016). Determination 106-110. https://doi.org/10.1016/j.saa.2016.06.024.Zamani Mazdeh, F., Sasanfar, S., Chalipour, A., Pirhadi, E., Yahyapour, G., Mohammadi,
- A., & Hajimahmoodi, M. (2017). Simultaneous determination of preservatives in dairy products by HPLC and chemometric analysis. International Journal of Analytical
- Chemistry. https://doi.org/10.1155/2017/3084359. Zhang, X., Lu, S., Liao, Y., & Zhang, Z. (2017). Simultaneous determination of amino acid mixtures in cereal by using terahertz time domain spectroscopy and chemometrics. *Chemometrics and Intelligent Laboratory Systems*, 164, 8–15. https://doi.org/10.1016/ j.chemolab.2017.03.001.
- Zhang, J., Na, L., Jiang, Y., Han, D., Lou, D., & Jin, L. (2017). A fluorescence-quenchin method for quantitative analysis of Ponceau 4R in beverage. *Rod Chemistry*, 221, 803–808. https://doi.org/10.1016/j.foodchem.2016.11.100.
  Zhao, Z., Xia, Z., Liu, C., Huang, H., & Ye, W. (2017). Green synthesis of Pd/
- Fe3O4composite based on poly-DOPA functionalized reduced graphene oxide for electrochemical detection of nitrite in cured food. Electrochimica Acta, 256, 146-154. https://doi.org/10.1016/j.electacta.2017.09.185
- Zheng, H., Zhang, Q., Quan, J., Zheng, Q., & Xi, W. (2016). Determination of sugars, organic adds, aroma components, and carotenoids in grapefruit pulps. Food Chemistry, 205, 112–121. https://doi.org/10.1016/j.foodchem.2016.03.007.

### Further reading

- Anirudhan, T. S., Christa, J., & Deepa, J. R. (2017). Extraction of melamine from milk using a magnetic molecularly imprinted polymer. Food Chemistry, 227, 85-92. https://doi.org/10.1016/j.foodchem.2016.12.090.
- Benvidi, A., Abbasi, S., Gharaghani, S., Dehghan Tezerjani, M., & Masoum, S. (2017). Spectrophotometric determination of synthetic colorants using PSO-GA-ANN. Food
- Chemistry, 220, 377-384. https://doi.org/10.1016/j.foodchem.2016.10.010. Dorraji, P. S., & Jalali, F. (2017). Electrochemical fabrication of a novel ZnO/cysteic acid nanocomposite modified electrode and its application to simultaneous determination of sunset yellow and tartrazine. Food Chemistry, 227, 73-77. https://doi.org/10. 1016/i.foodchem.2017.01.071.
- Guerra, E., Alvarez-Rivera, G., Llompart, M., & Garcia-Jares, C. (2018). Simultaneous determination of preservatives and synthetic dyes in cosmetics by single-step vortex extraction and clean-up followed by liquid chromatography coupled to tandem mass spectrometry. Talanta, 188(February), 251-258. https://doi.org/10.1016/j.talanta. 2018.05.054
- Malekzad, H., Jonyban, A., Hasanzadeh, M., Shadjou, N., & de la Guardia, M. (2017). Ensuring food safety using aptamer based assays: Electroanalytical approach. TrAC-Trends in Analytical Chemistry, 94, 77–94. https://doi.org/10.1016/j.trac.2017.07. 001
- Mishra, G. K., Sharma, V., & Mishra, R. K. (2018). Electrochemical aptasensors for food and environmental safeguarding: A review. *Biosensors*, 8(2), 1–13. https://doi.org/
- 10.3390/bios8020028. Watson, D. (2004). Introduction to food tanicology. Pesticide, veterinary and other resi food (1st ed.). New York: Woodhead Publishing
- Weng, X., & Neethirajan, S. (2017). Paper based microfluidic aptasensor for food safety. ot 10.1101/162438