

November 18, 1996

Mr. Richard McKee Director, Dairy Division USDA/AMS/Dairy Division Room 2968 South Building P.O. Box 96456 Washington, DC 20090-6456

Dear Mr. McKee,

Mid-America Dairymen, Inc. requests an emergency National Federal order hearing to consider flooring the Basic Formula Price for use in calculating Class I and II prices at \$13.50 effective January 1, 1997 and continuing for an indefinite period of time.

Dairy farmers continue to suffer major financial hardship due to a cost/price squeeze. Milk and dairy product prices recently reached record high levels. However, these prices did not last long enough for farmers to recover from record high feed costs earlier this year.

The reported decrease in central market grain prices is misleading as to the economic well being of dairy farmers. While grain prices are currently lower in grain producing areas, in many parts of the country where dairy farmers purchase their concentrate from commercial feed manufacturers, their feed costs do not reflect the lower corn and soybean prices. This is at a time when cull cow prices continue at depressed levels. Consequently, farmers are once again caught between lower milk checks and high feed bills. Forage cost and availability continues to be a problem which is not addressed by decreases in grain prices at central elevators. These two factors continue to cause dairy farmers economic stress.

Mid-Am does not expect low prices to continue throughout 1997. As the milk supply seasonally tightens in early fall, we believe the Basic Formula Price will rise above \$13.50. However, flooring the Basic Formula Price that sets Class I and II prices at \$13.50 will "bridge the gap" until dairy commodity markets become more stable.

Volatility is not good for producers, handlers or consumers. Financial planning becomes increasingly difficult for producers. Handlers must contend with customers who don't understand the complicated milk pricing system, especially when the cheese market is the primary determinant of fluid milk and cultured product prices.

The Basic Formula Price is directly related to the 40 pound cheddar block price at the National Cheese Exchange as illustrated by the attached Chart A. Mid-Am estimates the December Basic Formula Price will be \$11.16 per cwt., a decrease of \$4.21 from the September peak of \$15.37. A price decrease of \$4.21 per cwt, will force large numbers of dairy farmers over large areas of the

country out of business during the first quarter of 1997. The result of this exodus of dairy farmers will jeopardize the supply of milk available for fluid use next fall in broad areas of the United States. This will not be good for producers, handlers or consumers.

A \$4.21 decline in Class I and II prices is not justified. The resulting decline in Class I and II prices is a function of an outdated method of pricing milk. The market for Class I and II products, by definition, is different from the market for Class III and III-A products. Prices for Class I and II products should be decoupled from the value of milk used to manufacture cheese, butter or nonfat dry milk. There is no reason for the raw product cost to be reduced when consumers have not demonstrated a reduction in demand at the retail level. The attached Chart B compares Class I utilization for various Federal orders at times of high prices and low prices. During July through September, 1996, Class I producer milk in all Federal orders was 1.71% higher than the same period in 1995. The average Basic Formula Price used to calculate Class I prices during this period was \$2.80 per cwt (25%) higher in 1996 compared to 1995. Clearly, consumer demand was not adversely affected by an increase in raw milk prices.

The Federal order system is the ideal forum in which a price floor can and should be administered. Fair and equitable pricing consistent with stable marketing conditions for producers and handlers alike, can best be accomplished through the use of Federal orders. A floor under the Basic Formula Price in all Federal orders would not cause competitive problems among handlers. No change to Class I differentials is requested, so the relative price surface would remain unchanged.

For the above stated reasons, Mid-America Dairymen, Inc. requests an emergency hearing to consider a \$13.50 minimum Basic Formula Price for use in establishing Class I and II prices in all Federal orders effective January 1, 1997 and continuing for an indefinite period of time. Your prompt response would be greatly appreciated.

Sincerely,

MID-AMERICA DAIRYMEN, INC.

Bill Blakeslee Corporate Vice President, Chief Operating Officer of Southern Fluid Group

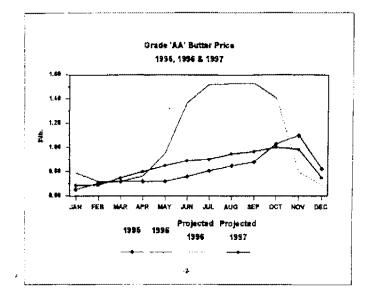
BB/dr

# **Proposal to Increase Milk Prices**

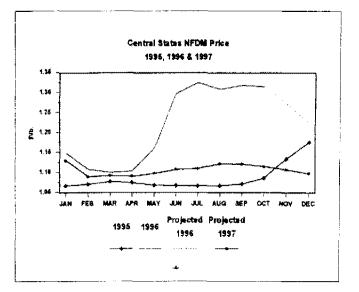
The Basic Formula Price is expected to drop \$4.21 per cwt. from September to December of this year.

Higher Class I utilization markets will see their blend prices drop significantly starting in December (checks received in January). Lower Class I utilization market blends are already reflecting the drop. For example, the Upper Midwest and New Mexico - West Texas Federal order blend prices for October were down \$0.87 and \$0.70, respectively

-1-

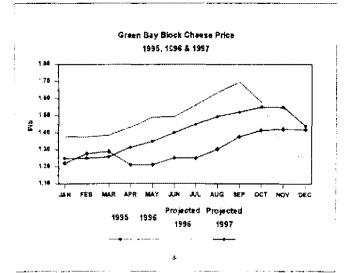


	1995	1996	1997
January	\$0.6648	\$0,7923	\$0.6900
Pebruary	0.7071	0.7214	0.6900
March	0.7200	0.7200	0.7500
Aprii	0.7200	0.7620	0.8000
May	0.7200	0.9490	0.8600
June	0.7600	1.3663	0.8900
July	0,8065	1.5194	0.9000
August	0.8500	1.6300	0.9484
Sectember	0.8810	1,5300	0.9683
October	1.0274	1,4036	1.0000
November	1.1000	0.7973*	0.9833
December	0.8226	0,6900*	0.7600
Average	\$0.8141	\$1,0551	\$0.8617

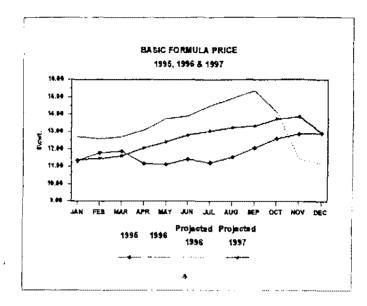


		NFDM Pric	
	1995	1996	<u>1997</u>
January	\$1.0571	\$1.1485	\$1,1300
February	1,0798	1.1084	1.0900
March	1.0777	1.1009	1.0930
Aprii	1.0756	1,1032	1.0910
Mary	1,0684	1.1600	1.0980
June	1.0676	1,2975	1.1080
July	1.0669	1.3267	1.1100
August	1.0669	1,3091	1.1220
September	1.0718	1,3190	1.1210
October	1.0864	1,3155	1.1160
November	1.1340	1.2732	1.1075
December	1,1761	1.2233*	1.0980
Average	\$1.0858	\$1,2237	\$1.1070
	\$1.0858	\$1.2237*	\$1.10


.4



	1996	1996	1997
January	\$1.222	\$1.3788	\$1.2500*
February	1.2780	1.3776	1.2600*
March	1.2900	1.3874	1.2684*
April	1.2110	1.4326	1.3140*
May	1.2113	1.4925	1.3500*
June	1.2526	1.4933	1.40001
July	1.2503	1.5623	1.4500*
August	1.3037	1.6358	1.4950*
September	1,3774	1.6942	1.6200*
October	1.4148	1,5793	1.6600*
November	1.4226	1.2978*	1.6600*
December	1.4191	1.2500*	1.4400*
Average	\$1.3044	\$1.4661	\$12023
Estimated			



Bas	ic Formula	Mak Pric	e
	1996	1996	1997
January	\$11.36	\$12,73	\$11,39
February	11.79	12.59	11,46
March	11.89	12.70	11.611
April	11.16	13,09	12,05
Mary	11.12	13.77	12.41
June	11.42	13.92	12,79
July	11.23	14.49	13.06
August	11.66	14.94	13.26
September	12.08	15.37	13,35
October	12.61	14.13	13.74
November	12.87	11.43*	13.87
December	12.91	11.16*	12.94
Average	\$11,83	\$13.36	\$12.66
*Estimated			



## Proposal to Increase Milk Prices

Plan of Action Con't

- (e) Urge the Secretary of Agriculture to use the Food for Progress Program – food assistance donations under P.L. 480 (see page 15)
- (f) Focus advertising on cheese. Ask all other promotion groups to maximize cheese advertising budget (see page 16)

(2) Raise or Floor Class Prices under Federal Orders

- (a) Decouple Class I & II prices from declining cheese prices by asking for an emergency nearing to floor the BFP at \$13.50 (see pages 17 - 20)

----

# Dairy Export Incentive Program (DEIP)

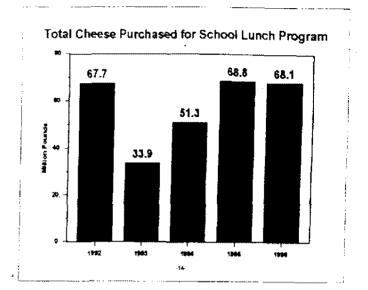
	POUNDS OF PRODUCT	1996	1995	1994	1993	ł
ļ	BUTTER/BUTTEROIL	0	38,540,817	B3,627.092	45,006,909	
						÷
ł	NFDM	76,477,574	233,939,252	261,511,857	258,273,239	İ
1	WMP	3,681,682	3,169,125	31,316,343	35,710,111	
	TOTAL	80,159,256	315,630,377	292,828,200	293,983,410	
	AMERICAN CHEESE	1,761,475	2,255,306	4, 91 4, 053	5,654,799	
	MOZZARELLA CHEESE	2,567,336	2,961,958	2,566,154	1,082,459	
1	GOUDA CHEESE	0	0	41.887	0	1
	CREAM CHEESE	198,414	0		a	÷
	and the state	4,313,311	5.20 <b>7.265</b>	7,522,095	6.737,258	
	MILK POUNDS	608,419,485	2,714,608,288	3,066,810,365	2.550,479,667	
	GOVERNMENT COSTS	\$5.041.927.26	\$69,166,322.66	\$139,140,680.70	\$145,001,000.00	

12.

## The DEIP Coalition Membership Roster



7 17903 342-1344



# **Emergency Food Assistance Programs**

13.

#### Public Law (P.L.) 480:

of solids, the

Delay Pr

routlered, I Colry & Per

. Inc

d little shanat

iku, Inc.

. Pra

rt of the Dairy i

LO. In

w the second will be the

i si vikucur

iry (

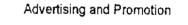
Emphasizes food security, hunger relief and economic security.

### Section 416(b):

Provides for donations of CCC-owned surplus commodities for developing countries. Allows for CCC commodities to be used for P.L. 480 Titles II and III and the FFP program.

### Food for Peace (FFP):

Nay be used to enhance the development of private sector agriculture in recipient countries. This program may be funded through P.L. 480 Title Lappropriations and Section 416(b) resources.



DMI and other qualified local, regional and national promotion agencies are reviewing their advertising budgets in order to make funds available to "heavy-up" on cheese advertising and promotion.

Letter to Mr. Richard McKee, Director, Dairy Division requesting the hearing to floor the Basic Formula Price at \$13.50 per cwt. is attached.

