Inulin-oligofructose Enriched

Handling/Processing

1					
2	Identification of Petitioned Substance				
3		18			
4	Chemical Names:	19	Fibrulose® (inulin)		
5	oligofructose-enriched inulin	20	Orafti [®] (inulin)		
6	oligofructose only: fructose oligosaccharide,	21	Raftilose [®] (oligofructose)		
7	fructooligosaccharides	22	NutraFlora [®] (oligofructose)		
8		23	Osteoboost™ (inulin-oligofructose)		
9	Other Names:	24	Inulin FOS (inulin-oligofructose)		
0	easily fermentable inulin (EFI)	25			
1	hardly fermentable inulin (HFI)	26	CAS Number:		
2		27	9005-80-5		
3	Trade Names:	28			
4	BENEO®™ Synergy 1 Inulin/OFS Powder	29	Other Codes:		
5	Raftiline [®] (inulin)	30	EC number: 232-684-3		
6		31	MDL number: MFCD00131407		
7		32			
3	Summary of Petitioned Use				
4					
5	Inulin-oligofructose enriched (IOE) is currently	y included	d on the National List of Allowed and Prohibited		
6			s a nonorganically-produced agricultural product th		

Substances (hereafter referred to as the National List) as a nonorganically-produced agricultural product that can be used as an ingredient in or on processed products labeled as "organic" when the substance is not

commercially available in organic form (7 CFR 205.606). In organic processing and handling, IOE is used as an

39 ingredient in foods, specifically yogurt, to improve calcium bioavailability and absorption, to serve as soluble

40 dietary fiber or a prebiotic ingredient, and to enhance the texture and consistency of the food.

41

1

42 43

Characterization of Petitioned Substance

44 <u>Composition of the Substance:</u>

45 IOE is made up of two carbohydrates – inulin and oligofructose – that are included in a group of dietary fiber

46 compounds called fructans (Kaur and Gupta, 2002). Inulin is a naturally-occurring carbohydrate found in the

roots of chicory (*Cichorium intybus*) and many other food plants, and oligofructose is derived from inulin
(Coussement, 1999; Roberfroid, 2007; Singh and Singh, 2010; U.S. FDA, 2003). To extract the oligofructose portion

49 of IOE, inulin must be further refined.

Inulin is a polymer chain of multiple fructose molecules with a glucose molecule at one end. The length of the fructose chain of inulin can range from 2–60 fructose molecules (Frippiat et al., 2010). "Native inulin" extracted from the fresh roots of the chicory plant has an average chain length of 10 to 20 fructose molecules (Flamm et al., 2001). Shorter inulin chains (2–10 fructose molecules) are also called easily fermentable inulin (EFI), and longer inulin chains (10–60 fructose molecules) are also referred to as hardly fermentable inulin (HFI) (Coussement, 1999; Frippiat et al., 2010; U.S. FDA, 2003). This report uses interchangeably the terms EFI for oligofructose, HFI

for inulin, and IOE for inulin-oligofructose enriched. The ideal percentages of EFI and HFI in food to increase
 calcium absorption are approximately 45% EFI and 55% HFI (Frippiat et al., 2010). The molecular structure of

generic inulin (also referred to as GFn) is pictured in Figure 1. The complex fructan sugars that make up

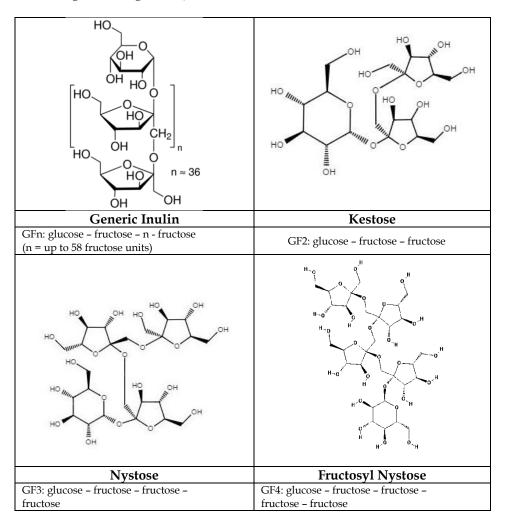
60 oligofructose are called kestose (one glucose and two fructose molecules), nystose (one glucose and three fructose

61 molecules), and fructosyl nystose (one glucose and four fructose molecules). These oligofructose polymers (also

- 62 referred to as GF2, GF3, and GF4, respectively) are also shown in Figure 1.
- 63

64 Oligofructose is also used separately in organic handling and processing as a specific mixture of short-chain EFIs 65 called fructooligosaccharides (Coussement, 1999; Eurofins, 2012; Roberfroid, 2007; Singh and Singh, 2010). The

- short-chain EFI molecules can be obtained by filtering the inulin solution or from the partial hydrolysis (i.e.,
 breakdown by water) of inulin by the inulinase enzyme (Coussement, 1999; Roberfroid, 2007; Singh and Singh,
- 2010). The primary source of the inulinase enzyme for industrial production is the fungus *Aspergillus niger*
- 69 (Coussement, 1999; Singh and Singh, 2010).
- 70



- 71
- 72 73
- 74

Figure 1: Chemical Structures of Inulin and Selected Oligofructose Sugars (NLM, 2012; Sigma-Aldrich, 2014)

IOE is considered dietary fiber and is mostly indigestible by human digestive enzymes due to its shape (relative to the shape of the digestive enzymes), but is digestible by microbes in the large intestine (Roberfroid, 2007). EFI is typically fermented in the proximal or ascending part of the large intestine whereas HFI is typically fermented in the transverse or descending part of the large intestine (Frippiat et al., 2010). For this reason, IOE can serve as a

- 79 prebiotic, a nutrient source for microflora in the human digestive system (Ophardt, 2003; Roberfroid, 2007).
- 80

81 Source or Origin of the Substance:

- 82 IOE contains inulin and oligofructose, two carbohydrates found in many plant foods that function as
- dietary fiber (Coussement, 1999; Roberfroid, 2007). Chicory (*Cichorium intybus*) is a natural source of inulin
- 84 and oligofructose and it is the most commonly used vegetable source for the industrial production of inulin
- 85 (Coussement, 1999; Roberfroid, 2007). Oligofructose can also be produced from the enzyme synthesis of
- 86 sucrose as is most common with the production of fructooligosaccharides, a group of short-chain
- 87 oligofructose compounds (Sangeetha et al., 2005). Inulin was first discovered by isolation from the roots of
- the elecampane plant (*Inula helenium*). In addition to chicory, inulin is found in food plants such as garlic,
- 89 onion, bananas, Jerusalem artichoke, asparagus, wheat, and rye (Coussement, 1999; Kowalchik and Hylton,
- 90 1998; Morris and Morris, 2012).

91

- 92 Production of IOE begins with washed and shredded chicory roots, which are treated with hot water,
- 93 juiced, and filtered to remove the raw inulin (Frippiat et al., 2010; Gibson et al., 1994). The raw inulin is
- 94 purified by treatment with lime (calcium hydroxide), carbonated, and filtered to remove the short-chain
- 95 inulin and simple sugars (Gibson et al., 1994). A portion of the inulin is then spray-dried while the
- remaining portion is treated with enzymes to convert the inulin to oligofructose (Gibson et al., 1994).
- 98 EFI is produced from inulin by filtration and use of the enzyme inulinase (Singh and Singh, 2010).
- 99 Filtration removes any short-chain oligofructose molecules from the raw inulin extract before treatment
- 100 with the inulinase enzyme (Frippiat et al., 2010; Singh and Singh, 2010). The inulinase enzyme is naturally
- 101 occurring in several species of fungi, including *Aspergillus niger*, *Aspergillus japonicus*, *Fusarium oxysporum*,
- and *Aureobasidium pullulans* (Coussement, 1999; Santos and Maugeri, 2006; Singh and Singh, 2010).
- 103 Inulinase breaks down inulin through the process of enzymatic hydrolysis a process by which enzymes
- 104 facilitate the breakdown using water (Roberfroid, 2007).105

106 **Properties of the Substance:**

- 107 IOE is an odorless, white to cream-colored solid, with a neutral to slightly sweet taste and a molecular
- 108 weight ranging from 504.43–9908.84 g/mol, depending on the specific numbers of fructose chain units in
- 109 the sample (NLM, 2012; Spectrum Chemical, 2009). The water solubility of oligosaccharides with 10 or
- 110 fewer fructose units is 120 g/L at 25 °C, while the solubility of inulin with fructose chains between 10 and
- 111 60 units is 25 g/L at 25 °C (Spectrum Chemical, 2009).
- 112
- 113 IOE is included in a larger class of chemicals called fructans, which includes inulin from chicory,
- 114 oligosaccharides from chicory-derived inulin, and synthetically-produced oligosaccharides derived from
- 115 sucrose (Roberfroid, 2007). IOE is a mixture of inulin with oligosaccharides, the properties of which are
- listed in Table 1 for selected IOE compounds and fructooligosaccharides (NLM, 2012; Silva et al., 2013).
- 117 Molecular weight, molecular formula, CAS number, and water solubility for these compounds are also
- provided in Table 1. The sugars all have the same molecular base (sucrose) with the addition of 1–59
- 119 fructose molecules attached to the terminal sucrose, resulting in sugar chains of 2–60 fructose molecules.
- 120 Figure 2 shows a schematic diagram of fructans and some of its carbohydrate subgroups that are discussed
- 121 in this report.122

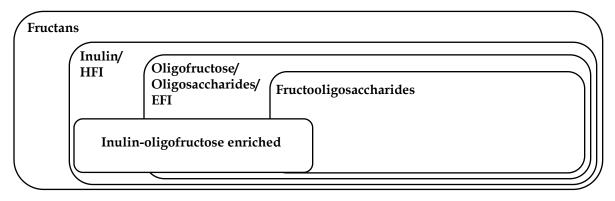


Figure 2: Schematic Diagram of Fructans and Selected Carbohydrate Subgroups

- 123 124
- 125
- 126

127

Table 1: Properties of Selected Oligofructose Compounds and Inulin (NLM, 2012; Ranawana, 2008)						
Compound	CAS Number	Fructose Chain Units	Molecular Weight (g/mol)	Molecular Formula	Water Solubility (g/L, 25 °C)	
Kestose	470-69-9	2	504.43	$C_{18}H_{32}O_{16}$		
Nystose	13133-07-8	3	666.58	$C_{24}H_{42}O_{21}$	120	
Fructosyl nystose	59432-60-9	4	828.72	$C_{30}H_{52}O_{26}$		
GF10	not available	10	1801.59	C ₆₆ H ₁₁₂ O ₅₆	- 25	
GF60	not available	60	9908.84	$C_{366}H_{612}O_{306}$		

128

129 **Specific Uses of the Substance:**

IOE is added to yogurt (primarily) and other foods to: (1) improve calcium bioavailability and absorption, 130

131 (2) serve as a nondigestible soluble dietary fiber, and (3) enhance the food's texture and consistency. As a

dietary fiber, IOE is moved to the lower digestive tract undigested and serves as a nutrient source for 132

beneficial bacteria in the gut (Roberfroid, 2007; Sangeetha et al., 2005; Sheu et al., 2013; Tymczyszyn et al., 133

134 2014). When mixed in yogurt, IOE improves its texture and consistency and acts as a food source for

135 Lactobacillus bacteria in the yogurt (Pimentel et al., 2012). The Lactobacillus bacteria consume IOE in the

yogurt and produce exopolysaccharides that act as stabilizers and thickeners in the yogurt (Pimentel et al., 136 2012).

137

138

139 IOE is incorporated into foods (e.g., jams, hard candies, ice cream) as a noncaloric sweetener or to improve

140 the taste or texture of foods (e.g., ice cream, yogurt) (Pimentel et al., 2012; Ranawana, 2008; Sangeetha et al.,

- 141 2005; Tymczyszyn et al., 2014). In general, oligosaccharides are incorporated in foods as dietary fiber to aid
- in digestion and to regularize bowel function (Ranawana, 2008; Roberfroid, 2007; Sangeetha et al., 2005). 142 143
- Human and animal studies have shown that inulin-type fructans such as IOE can increase in the bioavailability of calcium and magnesium and the absorption of calcium leading to increased bone density 144
- 145 (Coxam, 2007; Roberfroid, 2007). Studies in humans and animals also show that consumption of inulin-
- 146 type fructans such as IOE is associated with improved lipid homeostasis (balance) resulting in reduced
- 147 triglyceridemia, a condition in which high levels of triglycerides (a type of fat) enter the bloodstream
- 148 (Delzenne et al., 2002; Roberfroid, 2007). Animal studies have reported an association between IOE
- 149 consumption and colon cancer prevention (Sangeetha et al., 2005). Some animal studies have observed
- 150 decreased plasma cholesterol following low-level inulin exposure. Oligosaccharide consumption by
- experimental animals has resulted in improved defense from gut pathogens such as Salmonella for 151
- 152 chickens, pigs, rats, and mice (Sangeetha et al., 2005).

153

Approved Legal Uses of the Substance: 154

The use of IOE in food products is regulated by U.S. FDA under the general category of "modified food 155 starch" and the use of IOE in food products is under authority of 21 CFR 172.892. The U.S. FDA had no 156

- questions as to the GRAS status of inulin based on the use of inulin as reported in GRAS Notification 00118 157
- 158 (U.S. FDA, 2003). Fructooligosaccharides, a specific group of oligofructose sugars, are also considered 159
- GRAS as reported in GRAS Notification 000044 (U.S. FDA, 2000). Inulin (as CAS 9005-80-5) is exempt from 160
- the requirements of the EPA Chemical Data Reporting Rule and the Toxic Substances Control Act (TSCA) Chemical Data Reporting Requirements (40 CFR 711). As stated in the Summary of Petitioned Use, IOE is 161
- 162 currently included on the National List as a nonorganically-produced agricultural product that can be used
- 163 as an ingredient in or on processed products labeled as "organic," when the substance is not commercially
- 164 available in organic form (7 CFR 205.606).
- 165

Action of the Substance: 166

- As described above, IOE is incorporated into yogurt and other foods for three purposes: (1) to improve 167
- calcium bioavailability and absorption from the food; (2) to serve as a prebiotic energy source for bacteria 168
- 169 in the large intestine; and (3) to enhance food texture and consistency (Kleesen et al., 1997; Morris and

170 Morris, 2012; Ranawana, 2008; Roberfroid, 2007; Santos and Maugeri, 2006). Calcium absorption in humans

- mainly occurs in the upper portion of the small intestine (Abrams et al., 2007). Calcium absorption may 171 also occur in the colon (large intestine) after IOE exposure (Abrams et al., 2007). The most commonly 172
- 173 proposed mechanism for increased calcium absorption is through production of lactic acid that occurs
- 174 following fermentation of EFI in the ascending colon; the lactic acid lowers the pH of the colon causing an
- 175 increase in the solubility of minerals such as calcium (Abrams et al., 2007; Ranawana, 2008). IOE is
- 176 fermented in the large intestine by beneficial bacteria, such as Bifidobacteria and Lactobacillus species, and is
- 177 completely used as a microbial food source (Morris and Morris 2012; Ranawana, 2008; Tymczyszyn et al., 178 2014).
- 179

180 The reason for the selective metabolism of IOE in humans is that they are mostly indigestible by human

- 181 digestive enzymes due to their shape relative to the shape of the digestive enzymes, but are digestible by
- 182 microbes in the large intestine (Roberfroid, 2007). The shape of the fructose portion of the oligosaccharide molecules – specifically the positioning of the alcohol group (abbreviated –OH) of the glycosidic bond on
- 183 184 the fructose molecule – helps to dictate whether the sugar will be digested in the large or small intestine
- 185 (Roberfroid, 2007). The alpha- and beta- fructose molecular conformations and the locations of the
- glycosidic and anomeric bonds are illustrated in Figure 3 below. Inulin-type fructans with the -OH in the 186
- 187 beta (β) position of the glycosidic bond will resist digestion by enzymes in the small intestine (Roberfroid, 2007).
- 188 189

190 In yogurt, IOE is added to improve texture and storage stability. Specifically, when inulin and other fructan

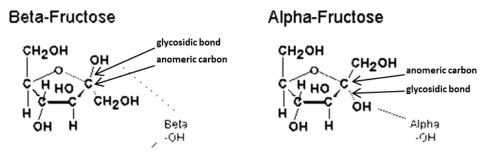
191 sugars such as IOE are added to the yogurt, they reinforce bonding between different components of the food

192 (Pimentel et al., 2012). Probiotic bacteria, such as Lactobacillus species, ferment fructan sugars while in the yogurt

and produce exopolysaccharides that can also act as stabilizers and thickeners (Pimentel et al., 2012). Inulin may 193

194 cause syneresis (i.e., release of whey from the yogurt suspension) in the yogurt, so corrections in its formulation,

195 such as the addition of different Lactobacillus species, may be needed (Pimentel et al., 2012). 196



197 198

Figure 3. Alpha- and Beta-Fructose Conformations (Ophardt, 2003)

Combinations of the Substance: 199

Inulin is extracted from chicory to yield oligofructose (also called easily fermentable inulin [EFI]) and long-200

201 chain inulin (also called hardly fermentable inulin [HFI]) that are combined to form IOE. Oligofructose is

- 202 also another name for a commonly-used prebiotic compound: fructooligosaccharides (FOS).
- 203 "Fructooligosaccharides" are listed on the National List at 7 CFR 205.606 and are allowed for use in organic
- 204 foods under the same restrictions applicable to IOE at 7 CFR 205.606.
- 205

206 IOE is added to foods as a prebiotic and is also used as a thickener and sweetening agent. No information

207 was found on the addition of other substances to IOE. Based on the criteria for ancillary substances from

208 NOSB, no ancillary substances are intentionally included in the IOE formulations. When IOE is produced

209 from inulin, the end product may contain up to 20% glucose, fructose, and sucrose (Frippiat et al., 2010).

210 The concentrations of these sugars can be reduced by altering the manufacturing process, which can reduce 211

- the simple sugar concentration to 2% by weight (Frippiat et al., 2010). Chromatography or other filtration
- 212 methods can be used to remove residual simple sugars (Niness, 1999).

Status

214 215

216 Historic Use:

217 Research on prebiotics has been conducted since approximately 1954, soon after which lactulose was

218 recognized as a "bifidus factor" (promoting the growth of a Bifidobacteria strain) in 1957 (Tymczyszyn et

al., 2014). In the 1970s and 1980s, Japanese researchers discovered several oligosaccharides that were

220 "bifidus factors," leading to increased interest in and additional study of similar compounds and their

- 221 effect on intestinal microbiota (Tymczyszyn et al., 2014). The term "prebiotic" was used much later, around
- 1995 (Tymczyszyn et al., 2014). Prebiotics are defined as nondigestible food components that benefit the
- host (person eating them) by causing growth in populations of specific bacteria in the lower digestive tract to the ultimate benefit of the health of the host (Coussement, 1999; Roberfroid, 2007; Sangeetha et al., 2005;
- 225 Sheu et al., 2013; Tymczyszyn et al., 2014).
- 226

IOE were considered GRAS by the U.S. FDA in 2003 and were added to the National List in 2007 (U.S.

- FDA, 2003). The functional foods market, which includes prebiotics such as IOE, has experienced 10–15
- 229 percent growth in the past 10 years and is expected to grow from \$70 million (2008) to \$200 million by 2015
- 230 (Tymczyszyn et al., 2014). Prebiotics are used in many different types of food such as yogurt, breads, and
- milk. They are also used as noncaloric sweeteners in products such as jams, candies, and ice cream
- 232 (Sangeetha et al., 2005; Tymczyszyn et al., 2014).

233234 Organic Foods Production Act, USDA Final Rule:

- 235 IOE is allowed for use as nonorganically-produced agricultural products used as ingredients in or on
- 236 processed products labeled as "organic" as listed at 7 CFR 205.606. As specified in the regulations,
- 237 nonorganic IOE may only be used when the product is not commercially available in organic form.
- 238

239 International:

240 International Federation of Organic Movements (IFOAM)

- 241 IOE is not listed in the International Federation of Organic Movements (IFOAM) Norms for Organic
- 242 Production and Processing (IFOAM, 2012). The IFOAM Norms state that organically-processed products
- 243 must be made from organic ingredients, and preparations of microorganisms and enzymes for use in food
- 244 processing must gain approval from the control body or certifier before use. Genetically-engineered
- 245 microorganisms and their products are not allowed according to IFOAM Norms (IFOAM, 2012).
- 246

247 Canadian General Standards Board (CGSB)

- 248 The Canadian General Standards Board (CGSB) does not list inulin on its Permitted Substances List (CGSB,
- 249 2011). CGSB does discuss enzymes in organic processing and permits "any preparations of enzymes
- normally used in food processing derived from edible, non-toxic plants, non-pathogenic fungi or non pathogenic bacteria" (CGSB, 2011).
- 252

253 CODEX Alimentarius Commission

- 254 IOE is not listed in the CODEX Alimentarius Commission Guidelines for the Production, Processing,
- Labelling and Marketing of Organically Produced Foods (CODEX, 2013). The CODEX guidelines state that
- 256 "any preparation of micro-organisms and enzymes normally used in food processing, with the exception of
- 257 micro-organisms genetically engineered/modified or enzymes derived from genetic engineering" is
- 258 allowed (CODEX, 2013).
- 259

260 Japan Ministry of Health, Labour and Welfare (MHLW)

- 261 IOE is not specifically listed in the Japan Ministry of Health, Labour and Welfare (MHLW) Food for
- 262 Specified Health Uses (FOSHU) although there is a listing for "oligosaccharides." Oligosaccharides are
- 263 listed on the Approved FOSHU products list and classified as "foods to modify gastrointestinal
- 264 conditions." The FOSHU is a list of foods and ingredients that have a health function and are officially
- approved to claim certain physiological effects on the body (Japan MHLW, undated). In order to be listed
- as FOSHU, a food must be assessed for safety by the Food Safety Commission and reviewed for its
- 267 effectiveness in attaining given health functions by the Council on Pharmaceutical Affairs and Food
- 268 Sanitation (Japan MHLW, undated).

270 **IOE is not specifically listed in:**

- European Economic Community (EEC) Council Regulation, EC No. 834/2008 and 889/2008
- Japan Agricultural Standard for Organic Production
- 272 273 274

277

269

271

Evaluation Questions for Substances to be used in Organic Handling

Note: This is a limited-scope Technical Evaluation Report that includes Evaluation Questions #1 and #2
only, as requested by the NOSB.

Evaluation Question #1: Describe the most prevalent processes used to manufacture or formulate the petitioned substance. Further, describe any chemical change that may occur during manufacture or formulation of the petitioned substance when this substance is extracted from naturally occurring plant, animal, or mineral sources (7 U.S.C. § 6502 (21)).

282

283 IOE is produced through physical and chemical processes using the roots of the chicory plant (Cichorium intybus), which are shredded and treated with hot water and then juiced to extract inulin (Coussement, 284 285 1999; De Leenheer, 1996; Frippiat et al., 2010; Gibson et al., 1994; Roberfroid, 2007; Singh and Singh, 2010; 286 U.S. FDA, 2003). The shredding makes the inulin more available from the roots and the heat makes the 287 long inulin molecules more soluble in water. The inulin extract is purified using lime (calcium hydroxide) and carbonation, leaving behind various precipitates, proteins, peptides, and colloids that may be used as a 288 289 soil amendment by farmers (De Leenheer, 1996). The inulin extract is filtered first using ion exchange using 290 inputs of ammonia and sulfuric acid; the liquid is then filtered again using activated carbon (De Leenheer, 291 1996). Byproducts of this process are ammonium sulfate and potassium sulfate, which are precipitated out 292 of solution and sold as conventional (i.e., not for use in organic agriculture) fertilizer (De Leenheer, 1996). 293

The extracted inulin polymers range in chain length from 2–60 units. The shortest polymers range from 2– 10 fructose units and are called EFI or oligofructose. The longer polymers range from 10–60 units and are

296 called HFI. If insufficient amounts of EFI are present, the HFI is treated with inulinase enzyme from

297 Aspergillus niger although other fungal species can also be used (Coussement, 1999; Santos and Maugeri,

2006; Singh and Singh, 2010). Inulinase breaks down inulin into shorter polymer chains through the

299 process of enzymatic hydrolysis (i.e., breakdown by the combined action of the water and enzyme)

300 (Roberfroid, 2007). The hydrolysis is a chemical change, and although the change occurs using an enzyme

from a fungus (the inulinase in *Aspergillus niger*), this is not a process that occurs in nature. Both EFI and

- HFI are spray-dried for improved storage and stability and are then combined before packaging (DeLeenheer, 1996).
- 304

Evaluation Question #2: Discuss whether the petitioned substance is formulated or manufactured by a chemical process, or created by naturally occurring biological processes (7 U.S.C. § 6502 (21)). Discuss whether the petitioned substance is derived from an agricultural source.

308

309 Inulin is a naturally-occurring carbohydrate found in chicory and other plant sources, which are

agricultural products. In its final, purified form, the extracted inulin is very similar to the inulin within the

- 311 plant tissue. However, the plant material must be shredded, soaked in hot water, and pressed so that the
- inulin polysaccharides can be released from the plant material. A similar process is used in the
- 313 manufacturing of sugar from sugar cane or sugar beets. The physical processes of heat, pressure, and
- filtration are required to release the inulin from the plant material.
- 315

Inulin must be further refined to produce short-chain oligosaccharides (i.e., EFI) from the long-chain

317 oligosaccharides (i.e., HFI). EFI is produced through enzymatic hydrolysis using the inulinase enzyme, a

318 product of fermentation from the fungus *Aspergillus niger*. Enzymatic hydrolysis is required to break the

319 longer inulin fructose chains into shorter chains of 2–10 units. Hydrolysis by inulinase is a naturally-

320 occurring process in *Aspergillus niger*, but the specific hydrolysis of inulin by this pathway does not occur

in nature.

 323 324 325 326 327 328 329 330 	The goal of IOE production is to extract EFI and HFI from the plant source without any additional materials remaining in the solution. Depending on the production method, additional monomeric or dimeric sugars (fructose, glucose, sucrose) may remain in the IOE solution at a concentration of up to 20% by weight, but typically are less than about 2% (Frippiat et al., 2010). These sugars are not added to the IOE, but are existing simple sugars in the plant material or are byproducts of inulin breakdown. The concentrations of simple sugars may be reduced through additional hydrolysis and filtration of the sugar solution (Frippiat et al., 2010; Niness, 1999).
331 332 333 334	According to the baseline criteria included in an NOSB recommendation to the NOP (NOSB, 2013), ancillary substances are <i>intentionally added</i> to petitioned substances. Based on these criteria, no ancillary substances are intentionally included in the IOE formulations.
335 336 337 338 339	Additional components are not expected to remain in the industrially-prepared IOE after filtration (Frippiat et al., 2010). Any processing aids are removed in favor of a pure IOE product. The amounts of these remaining substances may vary, but the general approach in producing IOE is to purify the IOE solution and thereby limit the amount of processing aids that remain.
340	References
 341 342 343 344 345 	Abrams, S. A., Hawthorne, K. M., Aliu, O., Hicks, P. D., Chen, Z., & Griffin, I. J. 2007. An inulin-type fructan enhances calcium absorption primarily via an effect on colonic absorption in humans. The Journal of nutrition, 137(10), 2208-2212.
346 347 348	CGSB. 2011. Organic Production Systems – Permitted Substances Lists. Canadian General Standards Board. CAN/CGSB-32.311-2006.
349 350 351	CODEX. 2013. Guidelines for the Production, Processing, Labelling and Marketing of Organically Produced Foods. CODEX Alimentarius Commission. GL 32-1999.
352 353 354	Coussement, P. A. (1999). Inulin and oligofructose: safe intakes and legal status. The Journal of Nutrition, 129(7), 1412s-1417s.
355 356 357	Coxam, V. 2007. Current data with inulin-type fructans and calcium, targeting bone health in adults. The Journal of nutrition, 137(11): 2527S-2533S.
358 359 360	De Leenheer, L. (1996). Production and use of inulin: industrial reality with a promising future. Carbohydrates as organic raw materials III, 67.
361 362 363 364	Delzenne, N. M., Daubioul, C., Neyrinck, A., Lasa, M., & Taper, H. S. 2002. Inulin and oligofructose modulate lipid metabolism in animals: review of biochemical events and future prospects. British Journal of Nutrition, 87(S2): S255-S259.
365 366 367	Eurofins. 2012. Inulin and FOS analysis: which method to use in food and feed products? Eurofins Carbohydrates Testing, The Netherlands. <u>www.carbohydratestesting.com</u>
368 369 370	Flamm, G., Glinsmann, W., Kritchevsky, D., Prosky, L., & Roberfroid, M. (2001). Inulin and oligofructose as dietary fiber: a review of the evidence. Critical Reviews in Food Science and Nutrition, 41(5), 353-362.
371 372 373	Frippiat, A., Van Loo, J., and Smits, G. 2010. Inulin products with improved nutritional properties, U.S. Patent #7812004
374 375 376	Gibson, G. R., Willis, C. L., & Loo, J. V. 1994. Non-digestible oligosaccharides and bifidobacteria- implications for health. International Sugar Journal (United Kingdom), 96(1150), 381-387.

377	IFOAM. 2012. The IFOAM Norms for Organic Production and Processing. International Federation of
378	Organic Movements. Retrieved November 19, 2014 from http://www.infonet-
379	biovision.org/res/res/files/4228.ifoam_norms2012.pdf
380	
381	Japan MHLW. undated. Food for Specified Health Uses (FOSHU). Japan Ministry of Health, Labour and
382	Welfare. Retrieved November 26, 2014 from
383	http://www.mhlw.go.jp/english/topics/foodsafety/fhc/02.html
384	<u>http://www.httlw.go.jp/english/topics/100dsarety/inc/02.httli</u>
385	Kaur, N., & Gupta, A. K. 2002. Applications of inulin and oligofructose in health and nutrition. Journal of
386	
	Biosciences, 27(7), 703-714.
387	Klasser B. C. Lung D. Zur (L. H. L. and M. Blant 1007. Effects of the line of the last one for all others
388	Kleesen, B., Sykura, B., Zunft, H-J., and M. Blaut. 1997. Effects of inulin and lactose on fecal microflora,
389	microbial activity, and bowel habit in elderly constipated persons. American Journal of Clinical Nutrition.
390	65: 1397-1402.
391	
392	Kowalchik, C. and Hylton, W. 1998. Rodale's Illustrated Encyclopedia of Herbs. Rodale Press, Inc.
393	Emmaus, PA.
394	
395	Morris, C. and Morris, G. 2012. The effect of inulin and fructo-oligosaccharide supplementation on the
396	textural, rheological and sensory properties of bread and their role in weight management: A review. Food
397	Chemistry, 133 (2), 237-248.
398	
399	Niness, K. R. (1999). Inulin and oligofructose: what are they? The Journal of Nutrition, 129(7): 1402S-1406s.
400	
401	NLM. 2012. PubChem Database. National Center for Biotechnology Information, U.S. National Library of
402	Medicine, Bethesda, MD. Retrieved December 1, 2014 from <u>http://pubchem.ncbi.nlm.nih.gov/</u> .
403	$-\frac{1}{2}$
404	NOSB. 2013. Ancillary Substances (Other Ingredients). Formal Recommendation from the National Organic
405	Standards Board to the National Organic Program, April 11, 2013. Available at:
406	http://www.ams.usda.gov/AMSv1.0/getfile?dDocName=STELPRDC5103815
407	<u>mp.//www.unis.usuu.gov/misov1.0/genne.ub/oct/unic_officin/doct/oct/o</u>
408	Ophardt, C. 2003. Elmhurst College Virtual Chembook - Fructose. Retrieved November 18, 2014 from
409	http://www.elmhurst.edu/~chm/vchembook/543fructose.html
	<u>http://www.emmurst.edu/~chm//vchembook/js45huctose.html</u>
410	Dimental T. C. Causia C. J. Durdancia C. H. 2012. Effect of land chain invitin on the tauture quefile and
411	Pimentel, T. C., Garcia, S., & Prudencio, S. H. 2012. Effect of long-chain inulin on the texture profile and
412	survival of Lactobacillus paracasei ssp. paracasei in set yoghurts during refrigerated storage. International
413	Journal of Dairy Technology, 65(1): 104-110.
414	
415	Ranawana, V. 2008. Inulin: A review of its functional properties in relation to calcium absorption in
416	humans. Journal of Food and Agriculture, 1(1), 26-35.
417	
418	Roberfroid, M. B. (2007). Inulin-type fructans: functional food ingredients. The Journal of Nutrition,
419	137(11), 2493S-2502S.
420	
421	Sangeetha, P. T., Ramesh, M. N., & Prapulla, S. G. 2005. Recent trends in the microbial production, analysis
422	and application of fructooligosaccharides. Trends in Food Science & Technology, 16(10): 442-457.
423	
424	Santos, A. M., & Maugeri, F. 2007. Synthesis of fructooligosaccharides from sucrose using inulinase from
425	<i>Kluyveromyces marxianus</i> . Food Technology and Biotechnology, 45(2): 181.
426	, , , , , , , , , , , , , , , , , , ,
427	Sheu, D. C., Chang, J. Y., Wang, C. Y., Wu, C. T., & Huang, C. J. 2013. Continuous production of high-
428	purity fructooligosaccharides and ethanol by immobilized <i>Aspergillus japonicus</i> and <i>Pichia heimii</i> . Bioprocess
429	and Biosystems Engineering, 36(11), 1745-1751.

- 431 Sigma-Aldrich. 2014. Inulin, from chicory Material Safety Data Sheet. Sigma-Aldrich Company. Retrieved
- 432 December 4, 2014 from
- 433 <u>http://www.sigmaaldrich.com/catalog/product/sigma/i2255?lang=en®ion=US</u>
- 434

435 Silva, M. F., Golunski, S. M., Rigo, D., Mossi, V., Di Luccio, M., Mazutti, M. A., Oliviera, D., Oliviera, J. V.,

- 436 Tres M. V., & Treichel, H. 2013. Fructooligosaccharides production in aqueous medium with inulinase from
- Aspergillus niger and Kluyveromyces marxianus NRRL Y-7571 immobilized and treated in pressurized
 CO2. Food and Bioproducts Processing, 91(4): 647-655.
- 438 CO2. Food and Bioproducts Processing, 91(4): 647-655. 439
- Singh, R. S., & Singh, R. P. 2010. Production of fructooligosaccharides from inulin by endoinulinases and
 their prebiotic potential. Food Technology and Biotechnology, 48(4), 435.
- 442

- 443 Spectrum Chemical. 2009. Fructooligosaccharides 90%, powder Material Safety Data Sheet. Spectrum
- 444 Laboratory Products, Inc. Retrieved November 19, 2014 from
- 445 <u>https://www.spectrumchemical.com/MSDS/F0015.pdf</u>
- 447 Tymczyszyn, E. E., Santos, M. I., Costa, M. D. C., Illanes, A., & Gomez-Zavaglia, A. 2014. History,
- 448 synthesis, properties, applications and regulatory issues of prebiotic oligosaccharides. In *Carbohydrates*
- 449 Applications in Medicine. Ed. M. H. Gil. Research Signpost, Kerala, India.
- 450
- 451 U.S. FDA. 2003. Agency Response Letter GRAS Notice No. 000118. U.S. Food and Drug Administration.
- 452
- 453 U.S. FDA. 2000. Agency Response Letter GRAS Notice No. 000044. U.S. Food and Drug Administration.