MIG/OV|CROPP Exhibit 22B



# ORGANIC VALLEY CROPP COOPERATIVE

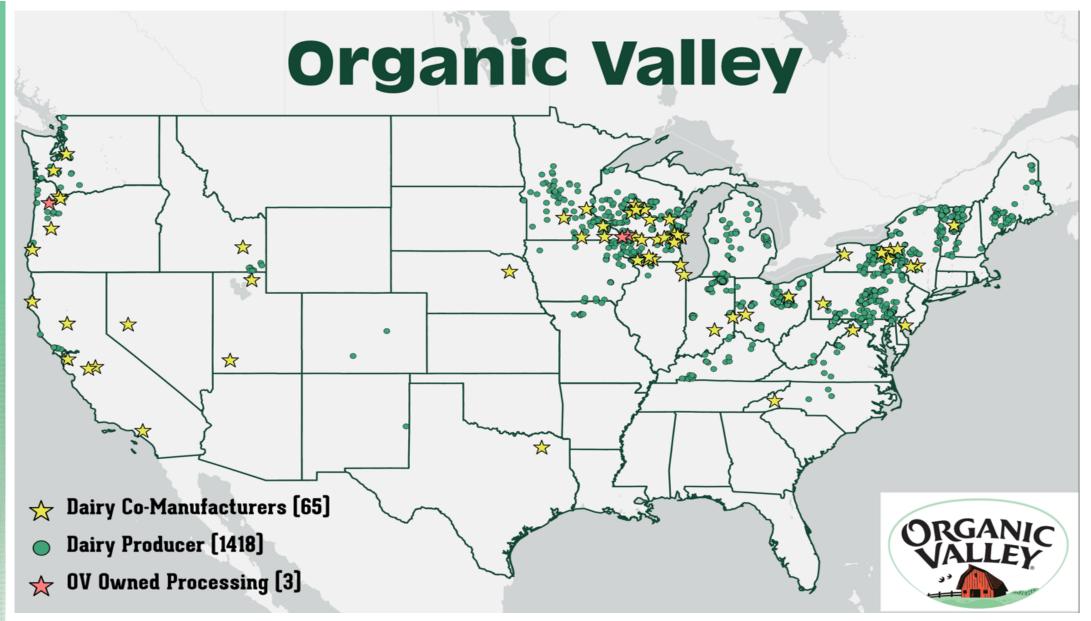
Shawna Nelson, EVP of Membership Chris Dahl, Dairy Payroll and Handling Manager Adam Warthesen, Senior Director of Government & Industry Affairs



- Established 1988
- \$1.2 billion in sales annually
- 32 states
- 1,600 farmer-owners
- 920 employees
- Dairy farm
- 262,000 pickups
- 38 haulers
- 34,000 loads
- 90 delivery locations





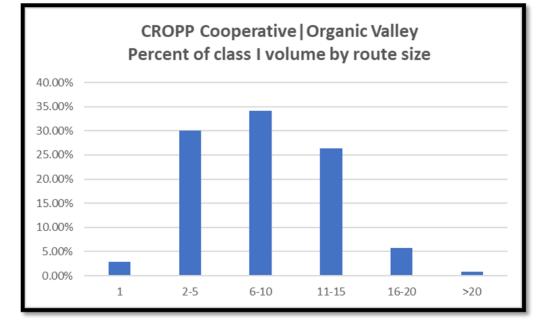






## **NATURE OF MEMBER-OWNERS**

- USDA Certified Organic
- 99.6% small dairy Small Business Administration
- Owned and operated with family focus
- Culturally diverse
  - Communities
  - Approach to dairy



#### **ORGANIC VALLEY OPERATIONS – PROCESSING FACILITIES**













#### FEDERAL MILK MARKETING ORDER RELATIONSHIP



Order	Farmer	Processing	Fluid
1	$\checkmark$	$\checkmark$	$\checkmark$
5			
7	$\checkmark$	$\checkmark$	
30	$\checkmark$	$\checkmark$	$\checkmark$
32	$\checkmark$	$\checkmark$	
33	$\checkmark$	$\checkmark$	$\checkmark$
51	$\checkmark$	$\checkmark$	$\checkmark$
124	$\checkmark$	$\checkmark$	$\checkmark$
		$\checkmark$	



## **ORGANIC DAIRY & THE FMMO SYSTEM**

- Organic milk highly indexed in Class I
- Organic milk under indexed in Class III
- Organic pay price current and historically above regulated uniform minimum prices
- Long-term membership agreements
- FMMO pool milk is not substitutable for organic milk

Organic & FMMO Total Milk Utilization by Class							
	I	Ш	Ш	IV			
Organic	55%	20%	15%	10%			
FMMO Total	<b>27</b> %	9%	54%	10%			

<sup>[1]</sup> As estimated by MIG expert Sally Keefe.

<sup>[2]</sup> USDA AMS, Market Summary and Utilization Annual Report, February 14, 2023

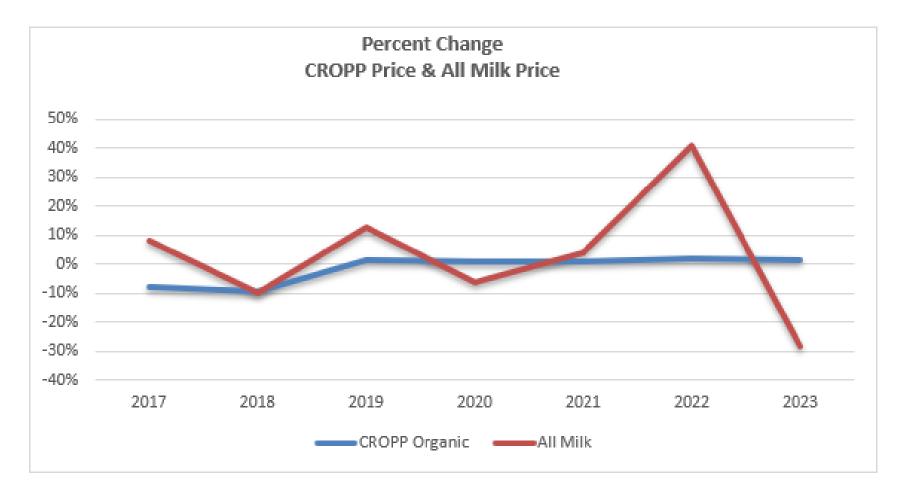


# **ORGANIC PRICING – DETACHED FROM FMMOS**

- Organic Valley farmer pay price is set annually:
  - Needs of the farmer membership
  - Ability of the co-op to meet sales targets and manage inventories
  - Cost of goods and co-op operations
- FMMO minimum class/producer uniform prices are not a direct factor in monthly organic pay price
- FMMO rules and requirements indirectly impact our farm gate organic milk price
  - Represent a persistent negative obligation
  - Take money from OV|CROPP's owner-members
  - Co-op pooling obligations ultimately go to non-organic producers (co-op sees no aggregate benefit)



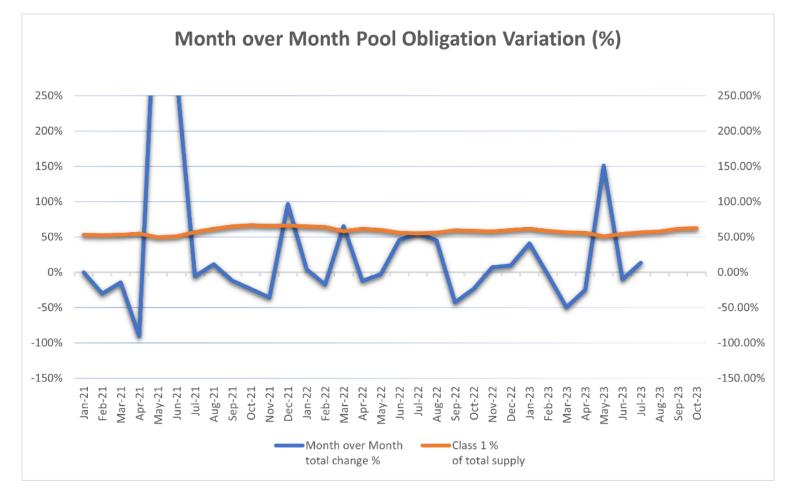
## WE PROVIVED A STABLE PAY PRICE



10

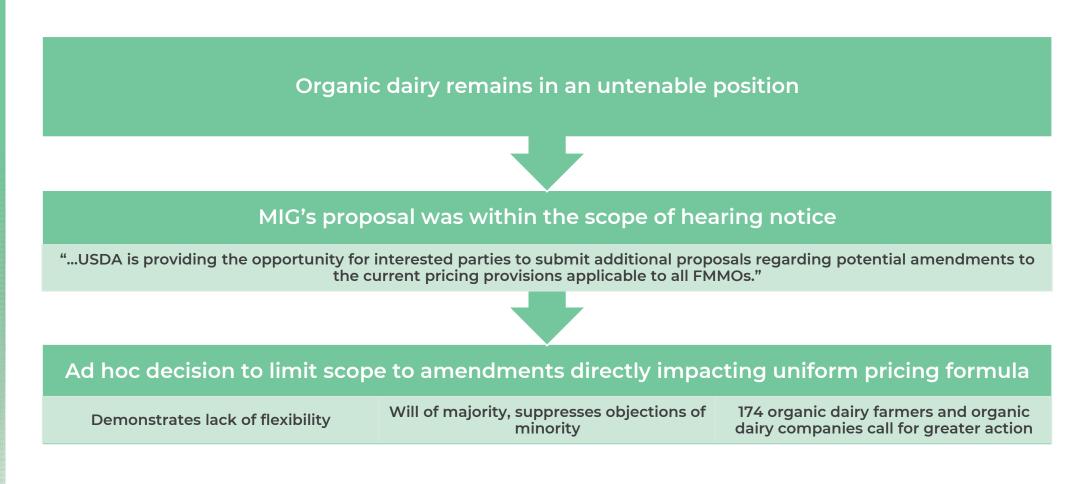
# ORGANIC

#### FMMO POOL OBLIGATIONS – SUBSTANTIAL AND HIGHLY VARIABLE





## **ORGANIC EXEMPTION – SHOULD BE HEARD**





## **CLASS I DIFFERENTIALS – PROPOSAL 20**

Rationale for base Class I differentials should be examined



#### **PROPOSAL 19 CLASS I DIFFERENTIALS**



- No matter what USDA does not change how we move milk
- No matter what USDA does Class I differentials remain burden we cannot mitigate

Fluid Plant, City	County	State	Current	Model Minimum	Model Average	#19	<mark>#19 –</mark> Current	#19 - Model Avg.	
Safeway, San Leandro	Alameda	CA	\$1.80	\$2.00	\$2.05	\$2.90	<mark>\$1.10</mark>	\$0.85	
DFA Alta Dena N, Col	Los Angeles	CA	\$2.10	\$2.20	\$2.25	\$3.00	<mark>\$0.90</mark>	\$0.75	
DFA Bev. Sol; Richmond	Wayne	IN	\$2.00	\$3.40	\$3.60	\$3.70	<mark>\$1.70</mark>	\$0.10	
DFA Bev. Sol; St. Paul	Ramsey	MN	\$1.70	\$2.70	\$2.75	\$3.00	<mark>\$1.30</mark>	\$0.25	
Mountainside, Roxbury	Delaware	NY	\$2.70	\$4.20	\$4.35	\$4.40	<mark>\$1.70</mark>	\$0.05	
Saputo, Delhi	Delaware	NY	\$2.70	\$4.20	\$4.35	\$4.40	<mark>\$1.70</mark>	\$0.05	
Byrne Dewitt, E Syracuse	Onondaga	NY	\$2.50	\$3.90	\$4.00	\$4.20	<mark>\$1.70</mark>	\$0.20	
Meijer, Tipp City	Miami	ОН	\$2.00	\$3.50	\$3.65	\$3.70	<mark>\$1.70</mark>	\$0.05	
Alpenrose, Portland	Multnomah	OR	\$1.90	\$2.30	\$2.35	\$3.00	<mark>\$1.10</mark>	\$0.65	
DFA WQF, Cedar City	Iron	UT	\$1.60	\$2.40	\$2.55	\$2.55	<mark>\$0.95</mark>	\$0.00	
HP Hood, Barre	Washington	VT	\$2.60	\$4.30	\$4.45	\$4.35	<mark>\$1.75</mark>	-\$0.10	
HP Hood, Winchester	Winchester City	VA	\$2.80	\$4.30	\$4.50	\$4.50	<mark>\$1.70</mark>	\$0.00	
Smith Bros, Kent	Mercer	WA	\$1.90	\$2.40	\$2.40	\$3.00	<mark>\$1.10</mark>	\$0.60	
Source: Hearing Exhibit 443 (MIG 64C)									

#### Table 2 OV/CROPP Fluid Network Class I Differential Comparison



## **POSITIONS ON OTHER PROPOSALS**

- Support: Proposal 8, 9, 14, and 15.
- Oppose: Proposals 1, 2, 13, 16, 17, 18, 19, and 21.
- Worst case scenario
  - -40% increase in pooling obligations
  - Multi million-dollar increase
  - Exacerbates degree of month-to-month swings and associated financial risks

• Undermines the vitality of our co-op and its organic promise

### CONCLUSION



- Organic Valley believes in a vibrant and diverse dairy economy.
- Organic Valley believes innovation should be applauded and fostered.
- Organic Valley believes Proposal 20 starts addressing inequity unintentionally built into the FMMO system.
- Organic Valley believes USDA should hear the proposal to exempt organic dairy from pooling obligations.