

Agricultural Marketing Service Livestock, Poultry, and Grain Market News

Email us with accessibility issues with this report.

Report For: 4/14/2025 - 4/18/2025

Total Crossings							
IMPORTS							
		Current Week (4/14/2025)	Previous Week (4/7/2025)	Current YTD 2025	Previous YTD 2024		
Mexico to U.S.		13,907	21,576	155,452	429,836		
	Feeder Cattle	13,870	21,504	154,255	425,466		
	Cattle Other	0	0	477	2,862		
	Horses	37	72	720	1,508		
Total		13,907	21,576	155,452	429,836		
EXPORTS							
		Current Week (4/14/2025)	Previous Week (4/7/2025)	Current YTD 2025	Previous YTD 2024		
U.S. to Mexico		1,640	5,117	24,157	21,676		
	Beef Cattle	0	123	1,033	5,449		
	Dairy Cattle	60	0	223	1,143		
	Exotics	17	0	121	18		
	Hogs	1,370	4,413	17,278	9,915		
	Horses	193	581	5,502	5,151		
Canada to Mexic	00	0	0	579	1,998		
	Hogs	0	0	579	1,998		
Total :		1,640	5,117	24,736	23,674		

IMPORTS - Mexico to U.S. Feeder Cattle

AR	ZO	NΑ
----	----	----

<u>Class</u>	Crossing Point	Current Week	Previous Week	Current YTD	Previous YTD
Heifers (Spayed)		2,036	3,665	25,390	40,019
	Douglas	1,172	2,426	15,753	27,352
	Nogales	864	1,239	9,637	12,667
Steers		3,551	6,335	45,113	90,335
	Douglas	1,671	2,992	25,238	45,371

Source: USDA AMS Livestock, Poultry & Grain Market News

Las Cruces, NM | (575) 373-5791

www.ams.usda.gov/lpgmn

https://mymarketnews.ams.usda.gov/ | https://mymarketnews.ams.usda.gov/viewReport/3629

Page 1 of 7

Thu Apr 24, 2025



Agricultural Marketing Service Livestock, Poultry, and Grain Market News

Thu Apr 24, 2025

Email us with accessibility issues with this report.

		Nogales	1,880	3,343	19,875	44,964
Total:	,		5,587	10,000	70,503	130,354
NEW MEXICO						
	<u>Class</u>	Crossing Point	Current Week	Previous Week	Current YTD	<u>Previous YTD</u>
	Heifers (Spayed)		1,642	2,922	21,657	84,217
		Columbus	0	0	0	17,974
		Santa Teresa	1,642	2,922	21,657	66,243
	Steers		2,799	3,612	29,755	122,804
		Columbus	0	0	0	27,621
		Santa Teresa	2,799	3,612	29,755	95,183
Total:			4,441	6,534	51,412	207,021
ΓEXAS						
	<u>Class</u>	Crossing Point	Current Week	<u>Previous Week</u>	Current YTD	Previous YTD
	Heifers (Spayed)		602	1,530	10,502	27,850
		Del Rio	0	0	0	3,076
		Eagle Pass	0	0	0	1,492
		Laredo	0	0	0	2,398
		Pharr/Hidalgo	0	0	0	3,387
		Presidio	602	1,530	10,502	17,497
	Steers		3,240	3,440	21,838	60,241
		Del Rio	0	0	0	10,882
		Eagle Pass	0	0	0	3,990
		Laredo	0	0	0	7,195
		Pharr/Hidalgo	0	0	0	7,500
		Presidio	3,240	3,440	21,838	30,674
Total:			3,842	4,970	32,340	88,091

Cattle Other								
NEW MEXICO								
	<u>Class</u>	Crossing Point	Current Week	Previous Week	Current YTD	<u>Previous YTD</u>		
	Breeding Females		0	0	0	628		
		Santa Teresa	0	0	0	628		
	Roping Stock		0	0	332	1,847		
		Columbus	0	0	0	939		

Source: USDA AMS Livestock, Poultry & Grain Market News

Las Cruces, NM | (575) 373-5791

www.ams.usda.gov/lpgmn

https://mymarketnews.ams.usda.gov/ https://mymarketnews.ams.usda.gov/viewReport/3629

Page 2 of 7



Agricultural Marketing Service Livestock, Poultry, and Grain Market News

Thu Apr 24, 2025

Email us with accessibility issues with this report.

		Santa Teresa	0	0	332	908
Total:			0	0	332	2,475
TEXAS						
	<u>Class</u>	Crossing Point	Current Week	<u>Previous Week</u>	Current YTD	<u>Previous YTD</u>
	Roping Stock		0	0	145	387
		Presidio	0	0	145	387
Total:			0	0	145	387
		Ш	10.00			
ADIZONA		но	rses			
ARIZONA	<u>Class</u>	Crossing Point	Current Week	<u>Previous Week</u>	Current YTD	Previous YTD
		<u>Crossing Foint</u>				
	Miscellaneous		0	0	0	101
		Douglas	0	0	0	63
		Nogales	0	0	0	38
Total:			0	0	0	101
NEW MEXICO						
	<u>Class</u>	Crossing Point	Current Week	<u>Previous Week</u>	Current YTD	<u>Previous YTD</u>
	Miscellaneous		37	17	232	633
		Columbus	0	0	0	92
		Santa Teresa	37	17	232	541
Total:			37	17	232	633
TEXAS						
	<u>Class</u>	Crossing Point	Current Week	<u>Previous Week</u>	Current YTD	Previous YTD
	Breeding Males		0	0	11	0
		Del Rio	0	0	11	0
	Miscellaneous		0	55	477	774
		Colombia Bridge	0	0	0	17
		Del Rio	0	55	477	685
		Laredo	0	0	0	55
		Pharr/Hidalgo	0	0	0	17
		, 0-				

EXPORTS - U.S. to Mexico

Source:

USDA AMS Livestock, Poultry & Grain Market News

Las Cruces, NM | (575) 373-5791

www.ams.usda.gov/lpgmn

https://mymarketnews.ams.usda.gov/ | https://mymarketnews.ams.usda.gov/viewReport/3629



Agricultural Marketing Service Livestock, Poultry, and Grain Market News

Thu Apr 24, 2025

Email us with accessibility issues with this report.

		Beef Cattle			
ARIZONA					
	<u>Class</u>	Current Week	Previous Week	Current YTD	<u>Previous YTD</u>
	Breeding Females	0	0	0	435
	Breeding Males	0	6	6	0
	Slaughter	0	0	37	2,136
Total:		0	6	43	2,571
NEW MEXICO					
	<u>Class</u>	Current Week	Previous Week	Current YTD	<u>Previous YTD</u>
	Breeding Females	0	0	10	12
	Breeding Males	0	0	99	71
Total:		0	0	109	83
TEXAS					
	<u>Class</u>	Current Week	Previous Week	Current YTD	Previous YTD
	Breeding Females	0	55	273	611
	Breeding Males	0	62	422	681
	Slaughter	0	0	186	1,503
Total:		0	117	881	2,795
		Dairy Cattle			
NEW MEXICO					
	<u>Class</u>	Current Week	Previous Week	Current YTD	<u>Previous YTD</u>
	Breeding Females	0	0	33	400
	Breeding Males	60	0	60	0
Total:		60	0	93	400
TEXAS					
	<u>Class</u>	Current Week	<u>Previous Week</u>	Current YTD	<u>Previous YTD</u>
	Breeding Females	0	0	130	731
	Breeding Males	0	0	0	12
Total:		0	0	130	743
		Exotics			
TEXAS					
	<u>Class</u>	Current Week	<u>Previous Week</u>	Current YTD	<u>Previous YTD</u>

USDA AMS Livestock, Poultry & Grain Market News

Las Cruces, NM | (575) 373-5791

www.ams.usda.gov/lpgmn

Source:

https://mymarketnews.ams.usda.gov/ | https://mymarketnews.ams.usda.gov/viewReport/3629

Page 4 of 7



Agricultural Marketing Service Livestock, Poultry, and Grain Market News

Thu Apr 24, 2025

Email us with accessibility issues with this report.

	Exotics	17	0	121	18
Total:		17	0	121	18
		Hogs			
ARIZONA		11000			
	<u>Class</u>	Current Week	<u>Previous Week</u>	Current YTD	<u>Previous YTD</u>
	Breeding Females	0	3,084	4,839	9,171
	Breeding Males	0	0	1,151	75
Total:		0	3,084	5,990	9,246
TEXAS					
	<u>Class</u>	Current Week	Previous Week	Current YTD	<u>Previous YTD</u>
	Breeding Females	1,370	1,284	10,875	218
	Breeding Males	0	45	413	451
Total:		1,370	1,329	11,288	669
		Horses			
ARIZONA		1101363			
7.11.12.51.7.1	<u>Class</u>	Current Week	<u>Previous Week</u>	Current YTD	Previous YTD
	Breeding Males	0	9	73	0
Total:	,	0	9	73	0
NEW MEXICO					
	<u>Class</u>	Current Week	<u>Previous Week</u>	Current YTD	Previous YTD
	Breeding Females	0	0	0	13
	Breeding Males	3	0	3	106
	Geldings	0	0	0	5
	Slaughter	71	69	1,193	856
Total:		74	69	1,196	980
TEXAS					
	<u>Class</u>	Current Week	Previous Week	Current YTD	<u>Previous YTD</u>
	Breeding Females	12	51	513	543
	Breeding Males	17	46	451	465
	Burro/Mule/Pony	0	0	23	1
	Geldings	0	16	150	129
	Slaughter	90	390	3,096	3,033

Source: USDA AMS Livestock, Poultry & Grain Market News

Las Cruces, NM | (575) 373-5791

www.ams.usda.gov/lpgmn

https://mymarketnews.ams.usda.gov/ | https://mymarketnews.ams.usda.gov/viewReport/3629

Page 5 of 7



Agricultural Marketing Service Livestock, Poultry, and Grain Market News

Thu Apr 24, 2025

Email us with accessibility issues with this report.

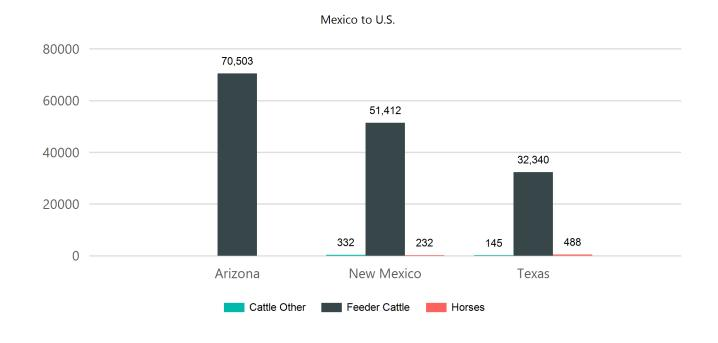
Total: 119 503 4,233 4,171

EXPORTS - Canada to Mexico

		Hogs			
ARIZONA					
	<u>Class</u>	Current Week	Previous Week	Current YTD	<u>Previous YTD</u>
	Breeding Males	0	0	50	50
Total:		0	0	50	50
TEXAS					
	<u>Class</u>	Current Week	Previous Week	Current YTD	<u>Previous YTD</u>
	Breeding Females	0	0	217	1,813
	Breeding Males	0	0	312	135
Total:		0	0	529	1,948

Current Year to Date Breakdown

Imports - Current Year to Date



USDA AMS Livestock, Poultry & Grain Market News

Las Cruces, NM | (575) 373-5791

www.ams.usda.gov/lpgmn

Source:

https://mymarketnews.ams.usda.gov/ | https://mymarketnews.ams.usda.gov/viewReport/3629

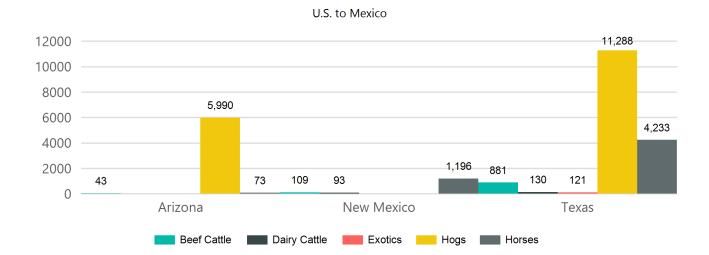


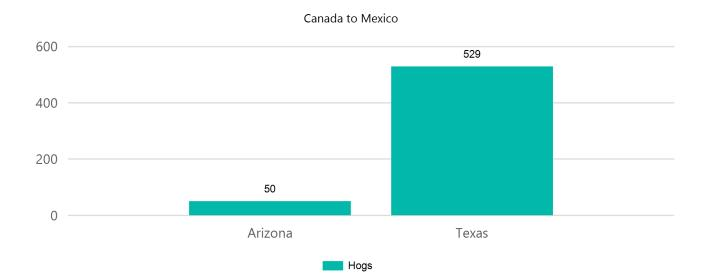
Agricultural Marketing Service Livestock, Poultry, and Grain Market News

Thu Apr 24, 2025

Email us with accessibility issues with this report.

Exports - Current Year to Date





Source: